





IP Audio Conference System

PJP-50R(s)

A user-friendly multiinterface voice conferencing system that's easy on the listeners and easy on the talkers.

Easy on the talkers

Sixteen arrayed microphones at the top of the unit reliably reproduce the voices of the conference participants. Also, a high performance adaptive echo canceller prevents annoyances such as echoes, cut-outs, and drops in volume when participants are speaking at the same time, ensuring that your conference proceeds smoothly.

Easy on the listeners

The undermounted four speaker array follows acoustic design principles for sound reproduction that is comfortable to the ear. Yamaha's proprietary three channel echo canceller and virtual sound source generation technology spatially divide audio output so that voices can be clearly differentiated even during multipoint/multiperson conferences.

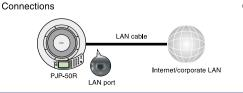
Easy to connect

The PJP-50R(s) is equipped with IP network, analog phone line, and audio interfaces for broad flexibility of application. An integrated audio mixer lets you combine multipoint IP, analog, and audio inputs. Also, a high performance adaptive echo canceller facilitates conferencing in a variety of environments from large, open-space offices to small meeting rooms with high reverberation.

A variety of connector types

Multifunctional, high-fidelity IP connection

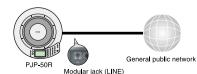
When a cascade connection is created through the Internet, a corporate LAN, or other network, a multipoint conference of up to eight locations can be opened with no additional hardware. Offers high-fidelity, multipoint, and multiperson conferencing.



Connects with land line and mobile phones

Comes standard with an analog phone/modular jack. When connected through a phone line, the PJP-50R(s) can link up with land line phones, mobile phones, or any conferencing system from other manufacturers that supports analog telephony.

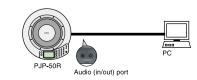
Connections



Connects to a PC with an audio cable

You can connect the unit to a PC as an external microphone speaker with an audio cable. It is also ideal as a microphone speaker for Web conferencing.

Connections



IP Conference System Website http://www.global.yamaha.com/products/projectphone/

Pickup range

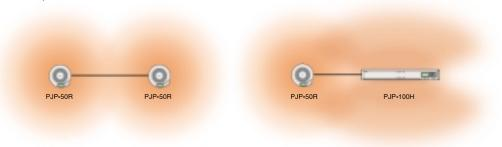
The PJP-50R is suitable for approximately four participants.

Connection example

You can expand the pickup range by daisy-chaining PJP-50R's with audio cables.

The PJP-50R can also be linked up with the PJP-100H/PJP-100UH for use by a large number of people, and in various other circumstances.

*IP, PSTN only



Specification

 $For \ complete \ specifications > http://www.yamaha.co.jp/english/product/projectphone/products/pjp-50r.html \ and \ a$

		PJP-50R (S) IP Audio Conference System		
	UPC	086792859972		
	EAN	49 60693 23316 0		
	External interfaces	Ethernet (10/100Base-TX) Analog phone/modular jack, Stereo analog audio in/out x 1 each (mini-jacks) AC adapter connector (DC-12 V IN): for the provided AC power adapter		
	Installation attitude	Horizontal ±5°	Top View	T
	Power consumption	Approx. 8 W		
	Radio interference standard	FCC part 15 (US), EN 55022 (EU)		297.5mm
Genera	Operating environment	Operating temperature: $0 - 40^{\circ}C$ ($32 - 104^{\circ}F$) Operating humidity: $20\% - 85\%$ (no condensation)		
ral	Size	283.4(W) x 51.5(H) x 297.5(D)mm		
	Weight	Approx. 1.4 kg (excl. power adapter)		
	Power supply	100 to 240 V AC (50/60 Hz)		
	Accessories	AC adapter, power cable, LAN cable, phone cable, owner's manual, warranty card		
	Other	Logging facility (SYSLOG) Firmware revision update (HTTP, TFTP) Settings (Web menu and front panel key operations)		
Audio	Arrayed microphones	Zone audio pickup function, spot audio pickup function microphone auto tracking function	Side View	
	Arrayed speakers	Point audio source control, directivity control, diffusion mode (monaural output) Divide mode, talker position output mode, max positions: 3 Output level: 85 dB		283.4mm
	Frequency range	300–7000 Hz (wide band)		51.5mm
	Signal processing	3-ch adaptive echo canceller, noise reduction, microphone/speaker array control		ΞΞ
	Connecting locations	Mesh connection (max. 4 locations), cascade connection (max. 8 locations)		00000
Communications	Transmission band required for audio codec	 G.711 extended original system (fs = 16 kHz) 2-location call: 20 kbps, uplink and downlink 3-location call: 20 kbps, uplink and downlink 4-location call: 480 kbps, uplink and downlink G.711 A-law / µ-law 2-location call: 180 kbps, uplink and downlink 3-location call: 180 kbps, uplink and downlink 4-location call: 270 kbps, uplink and downlink G.726 2-location call: 60 kbps, uplink and downlink 3-location call: 100 kbps, uplink and downlink 3-location call: 120 kbps, uplink and downlink 4-location call: 120 kbps, uplink and downlink 4-location call: 180 kbps, uplink and downlink 		LINE input AUDIO IN LAN port AUDIO OUT O LO IN 12V
	Other functions	Compliance with DHCP, and SIP: internal clock time synchronization with SNTP server		

*All specifications subject to change without notice. System specifics may vary.



YAMAHA CORPORATION P. O. Box 1, Hamamatsu, Japan

For details please contact: