8" Dual Cone Speaker Assemblies with Xfmr, Grille and Opt'l V.C.

#### **Quality Features**

- Assemblies include a dual cone 8" speaker with a wired 25V, 70V or 25/70V transformer, choice of four grilles, and optional volume control for on-site level adjustment.
- Attractive grilles are offered in steel or aluminum with screw or torsion mount installation (as noted).
- Ships wired and ready for efficient installation.
- Companion backboxes and mounting accessories are itemized below with details on page 2 for easy selection.
- with (2) R1810-72 + (2) 8XD4 + (2) LBS8-R1.

# See also RPak Series convenient boxed system pairs

# Description


Lowell's R Series 15W speaker assemblies are an excellent choice for quality general purpose paging and distributed music applications where economy and installed costs are prime considerations. The R Series 15W assemblies are comprised of a factory assembled 8" dual cone driver (Model 810) with a wired 25V, 70V, or dual voltage transformer, four choices of mounted grille, and optional volume control feature (where noted) with knob style or screwdriver adjustment in the center of the grille.

Speaker / transformer assemblies are manufactured to assure consistent performance with clear intelligibility and wide dispersion. The dual cone Model 810 driver has a power rating of 15 watts RMS and employs a 10 oz. ceramic magnet. The cone is molded of a high fibre content material to provide a smooth, extended frequency response and a clean, natural sound. To facilitate a variety of distributed applications each assembly includes a wired 25V or 70V transformer with .25, .5, 1, 2, and 4 watt taps; or a dual voltage 25/70V transformer with .5, 1, 2, and 4 watt taps.



15 Watt Dual Cone Speaker Assembly with transformer (arrives factory mounted to one of four grilles below)


Grille Selection for R Series Assemblies




WB-8 White steel grille with 4 screws



White aluminum grille with 8 screws.



**WR-8T** White steel grille with no visible screws.



SG-8 White steel grille with 4 screws.

(continued on page 2)

#### **Driver Specifications**

Driver	Size	Power	Type	Ceran	nic Fr	requency	Dispersion	Voice Coil	Sensitivity	Depth	Weight
Model		Rating		Magn	et R	esponse		Impedance	1W / 1M	(w/o xfmr)	(w/o xfmr)
810	8"	15W	Dual cone	10 oz.		Hz - 13kHz <u>+</u> 6dB Hz - 18kHz Nominal	120° @ 2000Hz -6dB	8 Ohms	95dB Avg. 100dB Peak	2.84"	2.0 lbs.
Easy-Order Factory Assemblies											
Model	Mode	l Mo	odel	Driver	Xfmr	Xfmr	Grille	Backbox*	+	T-Bridge	or Rails

	Easy-Order Factory Assemblies							
Model	Model (with volume control knob)	Model (with volume control screw)	Driver Model	Xfmr Model	Xfmr Taps	Grille Model	Backbox* + T-Bridge or Rails  (Order separately, Choose one, plus T-bridge or rails if required - see p.2)  T-Bridge or Rails  (Order separately if required for suspended ceilings - see p.2)	
R1810-70	R1810-70K	R1810-70S	810	TLM70 (70V)	4, 2, 1, .5, .25W	WB-8		
R1810-25	R1810-25K	R1810-25S	810	TLM25 (25V)	4, 2, 1, .5, .25W	WB-8	CP8 Series, DX58, DX108LBS8-CP or SS24 Rails	
R1810-72	R1810-72K	R1810-72S	810	TLM72 (70/25V)	4, 2, 1, .5W	WB-8	XCP8 Series, 8XD4, 8SPSBXLBS8 or LBS8-R1	
							RF Series (blind mount)None required	
	R3810-70K		810	TLM70 (70V)	4, 2, 1, .5, .25W	A8-AW	No Backbox Desired LBS8 or LBS8-R1	
	R3810-25K		810	TLM25 (25V)	4, 2, 1, .5, .25W	A8-AW		
R3810-72	R3810-72K	R3810-72S	810	TLM72 (70/25V)	4, 2, 1, .5W	A8-AW		
R7810-70			810	TLM70 (70V)	4, 2, 1, .5, .25W	SG-8	P68 Series	
R7810-25			810	TLM25 (25V)	4, 2, 1, .5, .25W	SG-8	CB84-SG (surface mount) None required	
R7810-72			810	TLM72 (70/25V)	4, 2, 1, .5W	SG-8		
RT1810-70			810	TLM70 (70V)	4, 2, 1, .5, .25W	WB-8T	XC8P SeriesLBS8-R1	
RT1810-25			810	TLM25 (25V)	4, 2, 1, .5, .25W	WB-8T	RF Series (blind mount)None required	
RT1810-72	!		810	TLM72 (70/25V)	4, 2, 1, .5W	WB-8T		

<sup>\*</sup> For applications that do not require backbox protection, a mounting ring may be an alternate accessory. Assemblies with grille model WB-8 or A8-AW will accept mounting ring Model PR8, PR8-1624 or RMP8, grille Model SG-8 will not accept a mounting ring; grille Model WB-8T may be used with mounting ring Model PR8-T, XPR8-T or XPR8-1624T. Refer to the Lowell catalog for mounting ring specifications.





# **Description** (continued)

Architectural grilles are precision-formed in a choice of steel or aluminum with an attractive white finish to assure a clean presentation of the speaker assembly in a variety of decors and environmental applications. Grilles include white mounting screws (Models WB-8, A8-AW, SG-8) or torsion springs (Model WB-8T) for attractive installation.

Volume Control Option for on-the-spot speaker level control is available factory mounted in the center of the grille. Choose knob-adjust style (Models with K suffix) or screwdriver-adjust style (Models with S suffix).

Companion backboxes and accessories for Lowell R Series speakers are itemized on pages 1 and 2 to facilitate installation in a variety of applications. Selection includes recessed protective and acoustic backboxes with companion tile bridge or channel rail options (if required for suspended installation) and a surface mount backbox (see chart below). Companion accessories are ordered separately.

#### A & E Specifications

The 8 inch speaker assembly shall be Lowell R Series 15W \_. It shall include an 8" dual cone driver with wired transformer, mounted grille, and optional volume control.

The speaker shall have a 15 watt RMS power rating. It shall employ a10 oz. ceramic magnet and a molded high fibre cone. Frequency response shall be 45Hz-13kHz+6dB with a sensitivity of 95dB Avg. (100dB Peak) measured 1W/1M.

The transformer shall be a factory wired25V, 70V, or
25/70V unit and shall have primary taps available at
(.25, .5, 1, 2, 4 watts) or (.5, 1, 2, 4 watts). The grille
shall be factory mounted to the speaker and shall be manufac-
tured of (steel, aluminum) and finished in white. Models
with volume control have a (knob or screw) in the
center of the grille for volume adjustment.

or mounting	ring Model	For suspended
ceiling installations, Lowe	ell tile bridge Model _	or channel
rail (pr.) Model	_ shall be used to tra	ansfer the speaker
assembly weight to the o	ceiling's support struc	ture.

Optional mounting accessories include Lowell backbox Model

# Speakers &

12"/10"

Speakers &

**Accessories** 

# Companion Accessories for R Series (order separately)

**CP810 XCP810** CP87 / CP84 XCP87 / XCP84



**DX58** 

8XD4 / 8PSBX (shown stacked)

RF841 (retrofit)



P68X-6 CB84-SG (surface)

DX108



Lowell offers a wide selection of backboxes for efficient installation of R Series speaker assemblies into a variety of ceiling types. Please refer to the chart on page 1 to identify the backbox and/or tile bridge combination choices for each speaker assembly (determined by the assembly grille). T-bridges and channel rails are also offered to distribute the speaker assembly weight in suspended ceiling

#### Accessory Backbox\* Details for R Series Assemblies

Model	Size	Features	Options (suffix model)		
CP84	11.938"Dia. x 4.063"D	Extended lip for sheetrock			
CP87	11.938"Dia. x 6.687"D	Extended lip for sheetrock + batting			
CP810	11.938"Dia. x 10.063"D	Extended lip for sheetrock + batting			
DX58	11.938"Dia. x 11.938"D	0.5 cu.ft., extended lip + batting			
DX108	15"Dia x 10.125"D	1 cu.ft., extended lip + batting			
RF841	10.063"Dia. x 4.063"D	Retrofit w tension brkt. + torsion			
RF871	10.063"Dia. x 6.688"D	Retrofit w tension brkt. + torsion			
XCP84	10.063"Dia. x 4.063"D	Flat flange for tile ceiling	-S (straps)		
XCP87	10.063"Dia. x 6.687"D	Flat flange for tile ceiling + batting	-S (straps)		
XCP810	10.063"Dia. x 10.063"D	Flat flange for tile ceiling + batting	-S (straps)		
8PSBX	10"Dia. x 4"D	Plastic, stacks for warehousing			
8XD4	10"Dia. x 4"D	Steel, stacks for warehousing	-P (plenum), -S (straps)		
P68X	10"Sq. x 4"D	Standard			
P68X-6	10"Sq. x 6"D	Extra depth			
P68X-10	10"Sq. x 10"D	Extra depth			
CB84-SG	11.5"Sa. x 4"D	Surface. White			

## Accessory T-Bridge and Channel Rail Details for C Series Assemblies

LBS8-CP	23.75"L Round opening for CP Series and DX108 backboxes only
LBS8	23.75"L Square opening with screw or Twist n' Lock grille mounting
LBS8-R1	23.75"L Round opening with screw or Twist n' Lock grille mounting
SS-24	23.75"L Channel rails (pair)

<sup>\*</sup> For applications that do not require backbox protection, a mounting ring may be an alternate accessory. Assemblies with grille model WB-8 or A8-AW will accept mounting ring Model PR8, PR8-1624 or RMP8; grille Model SG-8 will not accept a mounting ring; grille Model WB-8T may be used with mounting ring Model PR8-T, XPR8-T or XPR8-1624T. Refer to the Lowell catalog for mounting ring specifications.

6"

ccessories

Speakers & Accessories

4"

Speakers & Accessories

Horn

Speakers & Accessories

Masking Speakers & Generators

**Control** Accessories

& Electronics