




19" equipment rack ships unassembled 22U x 21"D x 19"W











Panel Space: 22U or 38.50" [978]
 Overall Height: 42.34" [1075]
 Overall Depth: 21.00" [533]

Overall Depth: 21.00° [533]
 Overall Width: 19.21" [586]

Description: Slim open-frame rack for 19" equipment is made to fit where a standard rack may not, such as inside millwork or under a counter. A variety of options make it suitable for additional applications. Ships unassembled.

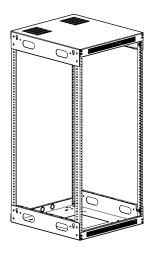
Construction:

- 14-gauge certified U.S. steel frame
- 11-gauge corner post rails tapped 10-32.
 Bi-directional numbered RU increments allow rail installation in either direction.
- Smooth black powder epoxy finish
- Upper and lower front vents
- Steel top with vents (top vents will accept an optional single fan kit).
- Open sides with multiple obrounds for easy cable management
- Large opening in base (10.50"W x 9.00"D)
- Combination knockouts (1/2"-3/4") in rear for cable management
- 3/8"-16 threaded T-nuts for (optional) leg levelers

- Hardware: Assembly and panel mounting hardware (hex nuts, flat-head screws)
- Compliance: EIA/TIA compliant. RoHS compliant.
- Load Capacity: 400 lbs.

Optional:

- Front door (LXR-FD Series)
- Rear access cover that opens from top (#LXR-RAC22)
- Side panels with vents (#SDV-2221)
- Leg levelers (#LL)
- Protective runner kit for slide-in applications (#PRK)
- Zero space shelf for wide equipment (#LXR-NS21)
- Mobile base w/non-locking swivel casters (#LXR-MB21)
- Mobile base w/non-locking swivel casters for fine floors (#LXR-MB21F)
- Set of 4 swivel casters, non-locking (#LXR-C3S)
- Set of 4 swivel casters, 2 locking (#LXR-C3SL)
- Set of 4 swivel casters for fine floors, non-locking (#LXR-C3SF)
- Set of 4 swivel casters for fine floors, 2 locking (#LXR-C3SFL)



a&e specifications.

The EIA/TIA compliant 19" equipment rack shall be Lowell model #LXR-2221 with overall dimensions of 42.34"H x 21.00"D x 19.21"W and usable height of 22 rack units. Rack construction shall be certified U.S. steel—16-gauge frame with 14-gauge corner post rails tapped 10-32—with smooth black powder epoxy finish. It shall feature combination knockouts (1/2"–3/4") in the rear and side obrounds for cable management. The bottom opening shall measure 10.50" x 9.00". The rack shall be manufactured in the U.S.A. with a load capacity of 400 lbs. It shall ship unassembled.

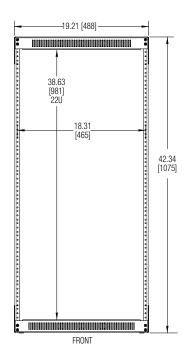
Optional


- The rack shall include solid steel front door with key lock model #LXR-FD22.
- The rack shall include smoked plexiglass surface-mount front door with key lock model #LFD-22P.
- The rack shall include rear access cover with key lock model #LXR-RAC22.
- The rack shall include a pair of side panels model #SDV-2221.


- The rack shall include a set of four leg levelers model #LL.
- The rack shall include protective runner kit for slide-in applications model #PRK.
- The rack shall include zero space shelf model #LXR-NS21
- The rack shall include a mobile base with swivel casters model #LXR-MB21, which shall raise rack height 3.95".
- The rack shall include a mobile base with fine floor swivel casters model #LXR-MB21F, which shall raise rack height 4.06".
- The rack shall include a set of 4 swivel casters (non-locking) model #LXR-C3S.
- The rack shall include a set of 4 swivel casters (2-locking) model #LXR-C3SL.
- The rack shall include a set of 4 swivel casters with finefloor tread (non-locking) model #LXR-C3SF.
- The rack shall include a set of 4 swivel casters with finefloor tread (2-locking) model #LXR-C3SFL.

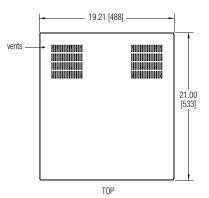


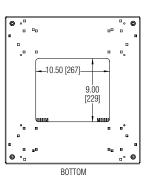
Dimensions are inches and [mm] unless stated otherwise.











LXR series summary

2 a techec carrinaly									
Model No.	Rack Units	Overall Depth	Overall Height	Usable Height	Overall Width	Bottom Opening Depth	Bottom Opening Width	Corner Post Rails	Side Brackets
LXR-821	8 U	21.00 [533]	17.84 [453]	14.00 [356]	19.21 [488]	9.00 [229]	10.50 [267]	4	
LXR-1421	14 U	21.00 [533]	28.34 [720]	24.50 [622]	19.21 [488]	9.00 [229]	10.50 [267]	4	
LXR-2221	22 U	21.00 [533]	42.34 [1075]	38.50 [978]	19.21 [488]	9.00 [229]	10.50 [267]	4	
LXR-3021	30 U	21.00 [533]	56.34 [1431]	52.50 [1334]	19.21 [488]	9.00 [229]	10.50 [267]	4	2
LXR-3821	38 U	21.00 [533]	70.34 [1787]	66.50 [1689]	19.21 [488]	9.00 [229]	10.50 [267]	4	2
LXR-4421	44 U	21.00 [533]	80.84 [2053]	77.00 [1956]	19.21 [488]	9.00 [229]	10.50 [267]	4	2
LXR-826	8 U	26.25 [667]	17.84 [453]	14.00 [356]	19.21 [488]	12.00 [305]	10.50 [267]	4	
LXR-1426	14 U	26.25 [667]	28.34 [720]	24.50 [622]	19.21 [488]	12.00 [305]	10.50 [267]	4	
LXR-2226	22 U	26.25 [667]	42.34 [1075]	38.50 [978]	19.21 [488]	12.00 [305]	10.50 [267]	4	
LXR-3026	30 U	26.25 [667]	56.34 [1431]	52.50 [1334]	19.21 [488]	12.00 [305]	10.50 [267]	4	2
LXR-3826	38 U	26.25 [667]	70.34 [1787]	66.50 [1689]	19.21 [488]	12.00 [305]	10.50 [267]	4	2
LXR-4426	44 U	26.25 [667]	80.84 [2053]	77.00 [1956]	19.21 [488]	12.00 [305]	10.50 [267]	4	2

Rack dimensions (rounded) – inches and [mm]; 1U = 1.75"