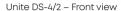
Desktop Charger







Unite DS-4/2 - Rearview



Unite DS-4/2 with Unite transmitters and receivers (not included in the delivery)

FEATURES

- Desktop charger for Unite transmitters and receivers with 4 charging compartments – 2 of them are compatible with the Unite TH handheld transmitter
- · Power on indicator
- · 12 V DC connection for power supply unit

TECHNICAL SPECIFICATIONS

Power supply unite

XP Power VET36US120C2-JA for Unite DS-4/2

Output voltage 12 V DC, 3 A

Charger

Max. charging time...... approx. 4 hrs. Connections Ethernet

USB Typ C (USB 2.0, 0.5 A)

Temperature range

in operation 0 to +30 °C storage -20 to +50 °C Relative air humidity 0 to 90%

Dimensions (W x H x D)

beyerdynamic GmbH & Co. KG Theresienstr. 8 •74072 Heilbronn – Germany

incl. rubber pads 147.5 x 75.5 x 78.5 mm

Weight530 g

Charging compartments...4 of which are 2 combined

charging compartments for handheld / bodypack

devices

APPLICATIONS

The Unite DS-4/2 desktop charger is used for charging the batteries integrated in the in the Unite transmitters and receivers.

The desktop charger can be attached to a table top via two holes at the bottom.

The Unite DS-4/2 desktop charger provides a maximum of 4 charging compartments, 2 of them are compatible with the Unite TH handheld transmitter. The charging state of the batteries is displayed via the status indicator on the appropriate transmitter or receiver.

VERSION

Unite DS-4/2

Cockpit desktop charger for a maximum of 4 Unite bodypack transmitters / receivers.
2 of the 4 charging compartments are compatible with the Unite TH handheld transmitter

Incl. power supply unit . . Order # 717.916

SUPPLIED ACCESSORIES

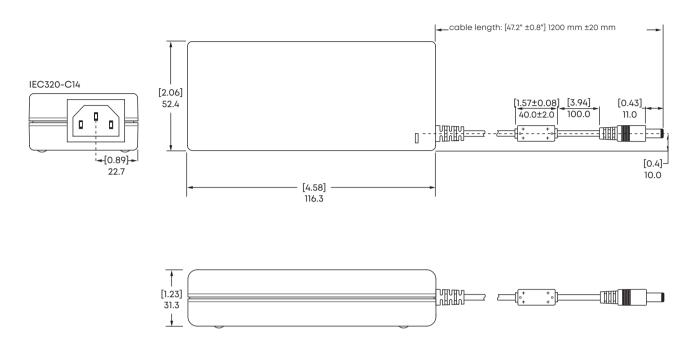
- · XP Power VET36US120C2-JA power supply unit
- · Quick start guide

1 of 6



DIMENSIONS

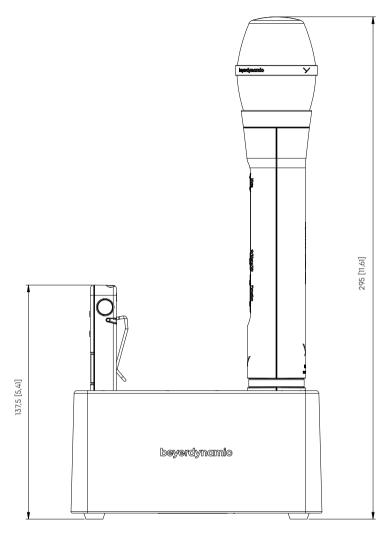
Power supply unit



All dimensions in mm and [inch].

DIMENSIONS

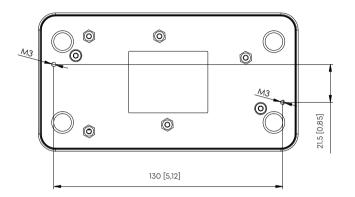
Charger with Unite devices

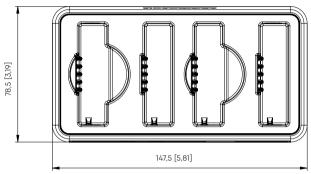


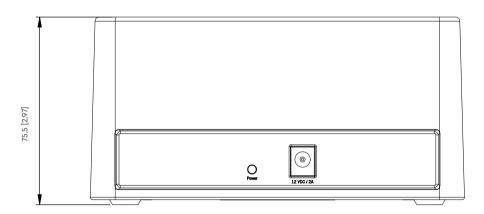
All dimensions in mm and [inch].

DIMENSIONS

Charger without devices





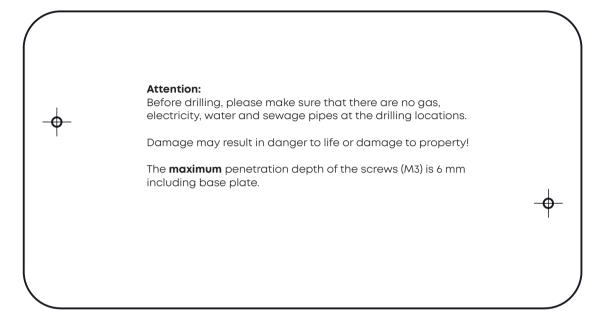


All dimensions in mm and [inch].

DRILLING TEMPLATE

Bottom view of the device. Outer edges are the external dimensions of the charger. The template is rotationally symmetrical. Scale 1:1

Rear of the device (connections)



DRILLING TEMPLATE

Top view of the device. Outer edges are the external dimensions of the charger. The template is rotationally symmetrical. Scale 1:1

Rear of the device (connections)

Attention:

Before drilling, please make sure that there are no gas, electricity, water and sewage pipes at the drilling locations.

Damage may result in danger to life or damage to property!

The ${\bf maximum}$ penetration depth of the screws (M3) is 6 mm including base plate.

