### ARCHITECTURAL

# **CDD8TX**

COAXIAL DIFFERENTIAL DISPERSION SERIES

Ultra-Compact Coaxial Differential Dispersion System with 70/100V Line Transformer

## **Features**

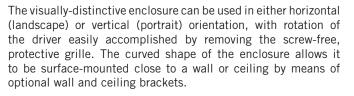
- Ultra-compact, CDD<sup>™</sup> passive two-way system
- Coaxial Differential Dispersion<sup>™</sup> technology
- Elegant UPM Formi composite enclosure
- User-rotatable coaxial drive unit
- Vertical and horizontal mounting options
- Screw-free perforated steel grille
- $8\Omega$  nominal impedance
- Discreet mounting accessories
- Black or white standard colour options
- 70V/100V line transformer

## **Applications**

- Live music clubs and bars
- Nightclubs
- Bars and restaurants
- Museums and AV spaces
- Convention centres
- Hotels
- Retail outlets
- Leisure centres
- Houses of Worship

The CDD8TX is an ultra-compact two-way passive loudspeaker system incorporating a 70V/100V transformer (with a 5-way connector) and an integrated 8" (200mm) LF/1" (25mm) exit HF Coaxial Differential Dispersion driver which can be easily rotated for horizontal or vertical orientation depending on venue design requirements. Its small size gives no indication of its high output capability. It has a multitude of applications that would benefit from amplifier efficiency by being able to daisy-chain loudspeakers through use of the inbuilt transformer.

The Coaxial Differential Dispersion technology employed in the CDD8 delivers more consistent audience coverage than systems with fixed X° x Y° coverage patterns — projecting relatively more output to the rear of the audience, while having wide horizontal coverage close-up. Its innovative CDD driver achieves 'point source' summation of the LF and HF sections — eliminating off-axis variations in frequency response associated with noncoaxial designs. Improving on conventional coaxial designs, which can suffer from high-frequency beaming, the driver features a static waveguide that merges seamlessly with the unique cone shape — maintaining the dispersion pattern out to very high frequencies.



Finished in black (RAL9005) or white (RAL9016) as standard, the CDD8TX can be supplied in any RAL colour to order.

A full-range, passive two-way system, the CDD8TX should be used with a compatible controller with appropriate limiter settings to provide system protection.

When used with the DX4.0 controller or an iKON amplifier, there are now enhanced DSP and FIR based pre-sets to deliver the absolute maximum performance and fidelity while limiter settings protect the integrity of the system.

Martin Audio Ltd Century Point, Halifax Road, High Wycombe Buckinghamshire HP12 3SL, England

Telephone: +44 (0) 1494 535 312 Email: info@martin-audio.com



All information is Copyright © 2020 Martin Audio Ltd.

www.martin-audio.com



#### ARCHITECTURAL



COAXIAL DIFFERENTIAL DISPERSION SERIES

Ultra-Compact Coaxial Differential Dispersion System with 70/100V Line Transformer

# **Technical Specifications**

#### Acoustical

TYPE	Ultra-compact, Coaxial Differential Dispersion passive
	two-way system
FREQUENCY RESPONSE (5)	70Hz-20kHz ± 3dB, -10dB @ 55Hz
DRIVER	LF: 8" (200mm)/2" (50mm) voice coil, long excursion,
	shared ferrite motor system with HF
	HF: 1" (25mm) exit/1.4" (38mm) voice coil, polyimide dome
	compression driver
RATED POWER (2)	200W AES, 800W peak
RECOMMENDED AMPLIFIER	iK81
TRANSFORMER SETTINGS	100V/70V line: 120W, 60W, 30W, 15W
SENSITIVITY (8)	94dB
MAXIMUM SPL (9)	117dB continuous, 123dB peak
NOMINAL IMPEDANCE	8 ohms
DISPERSION (-6dB)	110°-80° horizontal, 60° vertical (user-rotatable)
CROSSOVER	2.3kHz passive
ENCLOSURE	14 litre, composite material
FINISH	Black or white textured paint
PROTECTIVE GRILLE	Black or white perforated steel with scrim cloth backing
CONNECTORS	Low profile 13A push-lock
PHOENIX CONNECTOR 5 WAY	Common, 120W, 60W, 30W, 15W
FITTINGS	6 x M6 inserts for wall/ceiling brackets
DIMENSIONS	(W) 256mm x (H) 410mm x (D) 252mm
	(W) 10.1ins x (H) 16.1ins x (D) 9.9ins
WEIGHT	11.1kg (24.53lbs)
ACCESSORIES	CDDWB6/8B wall bracket black
	CDDWB6/8W wall bracket white
	CDDCB6/8B ceiling bracket black
	CDDCB6/8W ceiling bracket white

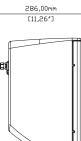
Notes

Measured on-axis in half (2pi) space at 2 metres, then referred to 1 metre.
AES Standard ANSI 54.26-1984.
Measured in half (2pi) space at 2 metres with 1 watt input, using band limited pink noise, then referred to 1 metre.
Measured in half (2pi) space at 2 metres using band limited pink noise, then referred to 1 metre.
Measured on-axis in open (4pi) space at 2 metres, then referred to 1 metre.
Measured in open (4pi) space at 2 metres with 1 watt input, using band limited pink noise, then referred to 1 metre.
Measured in open (4pi) space at 2 metres with 1 watt input, using band limited pink noise, then referred to 1 metre. Notes

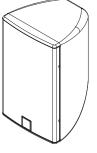
- limited pink noise, then referred to 1 metre.
  (7) Measured in open (4pi) space at 2 metres using band limited pink noise, then referred to 1 metre.
  (8) Measured in open (4pi) space at 2 metres with 2.83V input, using band limited pink noise, then referred to 1 metre.
  (9) Calculated at 1 metre.
  (10) Measured in half (2pi) space at 2 metres with 2.83V input, using band limited pink noise, then referred to 1 metre.

#### Trade Descriptions Act

Due to Martin Audio's policy of continuing improvement, we reserve the right to alter these specifications without prior notice. Martin Audio is committed to re-fining state of the art sound reinforcement, combining in-depth product and field applications research with advanced manufacturing techniques. Every Martin Audio product is built to the highest manufacturing schniques. Every Martin Audio product is built to the highest manufacturing standards and rigorously tested to ensure that it meets the performance criteria specified in the design.

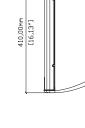






Ei:







CDD8 TX

B



Martin Audio Ltd Century Point, Halifax Road, High Wycombe Buckinghamshire HP12 3SL, England

Telephone: +44 (0) 1494 535 312 Email: info@martin-audio.com

All information is Copyright © 2020 Martin Audio Ltd.

www.martin-audio.com