





The CUEPIX 16IP DTW™ is a powerful IP65 outdoor rated effect panel luminaire that features a 4x4 array of 16x40W DTW COB LEDs, full pixel control and 16-bit dimming, variable dimming curve modes, high speed electronic shutter and strobe, adjustable LED refresh rate and gamma brightness for flicker free operation for TV and FILM, no fans for noise-sensitive applications, DMX, Kling-NET, and Art-NET protocol support, IP65 rated locking 5pin XLR DMX, RJ45 Ethernet, and power in/out connections, full color 180° reversible LCD control panel, and a multi-voltage universal auto switching power supply (100-240v). Versatile rigging options include 90° adjustable and fixed yoke brackets with 3-position mounting holes, and integrated alignment pins and interlocks for multiple panel matrix designs. Optional ¼ turn omega brackets available.

## **FEATURES**

Versatile IP65 Outdoor Rated Effect Panel Luminaire

4x4 Matrix Array of 16 40W DTW COB LEDs

Full Pixel Control with Pixel Flip Modes

16-bit Dimming and Variable Dimming Curve Modes

High Speed Electronic Shutter and Strobe

Adjustable LED Refresh Rate Frequency and Gamma

Flicker Free Operation for Broadcast TV and FILM

Convection Cooled - No Fans for Noise-Sensitive Application

DMX, RDM, and Art-NET Protocol Support

90° Adjustable and Fixed Yoke Brackets w/3-Position Holes

Integrated Fixture-to-Fixture Interlocking Alignment Pins/Locks

Optional 1/4 Turn Omega Brackets Available



## **SPECIFICATIONS**

## **SOURCE**

16 40W DTW COD LEDs

50,000 Hour Average LED Life\*

\*Test lab conditions. May vary depending on several factors including but not limited to:
Environmental Conditions, Power/Voltage, Usage Patterns (On-Off Cycling), Control and Dimming.

#### PHOTOMETRIC DATA

pending

#### **EFFECTS**

Full Pixel Control with Pixel Flip Modes High Speed Electronic Shutter and Strobe 16-Bit Dimming and Variable Dimming Curve Modes

#### **COLOR**

DTW (Dim to Warm)

#### CONTROL / CONNECTIONS

7 DMX Channel Modes (64 channels)
Adjustable Refresh Rate (900-25,000 (Hz)
Adjustable Gamma Brightness (2.0, 2.2, 2.4, 2.8)
4 Button Control Panel / OLED Menu Display
DMX, RDM, and Art-Net Protocol Support
IP65 Locking 5pin XLR DMX, RJ45 Ethernet, Power In/Out
Fixture-to-Fixture Interlocking Alignment Pins/Locks

## SIZE / WEIGHT

Length: 17.32" (440mm) Width: 8.17" (207mm)

Vertical Height: 17.31" (439.8mm) Weight: 33.0 lbs. (15.0kg)

## **ELECTRICAL/THERMAL**

AC 100-240V - 50/60Hz 400W Max Power Consumption 14°F to 113°F (-10°C to 45°C)

APPROVALS / RATINGS CE | cETLus | IP65

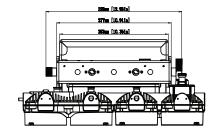


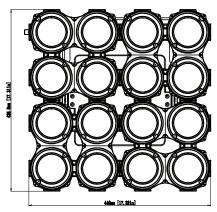
## ORDERING INFORMATION

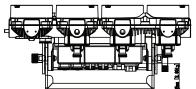
CUE207	CUEPIX 16IP DTW
TRIGGER CLAMP	Heavy Duty Wrap Around Hook Style Clamp
SCABLE60	Safety Cable 24" (610mm) 60 lbs./27kg Rating
8050000053	Omega Bracket 107mm
STR527	5 ft. (1.5m) IP65 Locking 5pin XLR DMX Cable
NEU088	3 ft. (1m) IP65 Locking Power Link Cable
	Additional cable lengths available

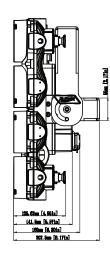
# ELATION!

## **DIMENSIONAL DRAWINGS**









\*drawings not to scale



Fixture-to-Fixture Interlocking Alignment Pins/Locks



\*4 panels linked together-each sold separately