

Rack Utility Shelf w/Multiple Mounting Slots #USM-110 Series

rackmount utility shelf with punched base 1U x 10"D x 19"W





Ton view





Panel Space: 1U or 1.75" [44]
Overall Depth: 10.00" [254]
Overall Width: 19.00" [483]
Usable Width: 17.56" [446]

Description: Steel utility shelf with multiple mounting holes and slots featuress a variety
of tie-down points to accommodate small devices and non-rackmount components
such as audio, video, switching, and remote power control modules. The shelf mounts
to standard 19" E.I.A. compliant racks.

• Construction: 16-gauge certified U.S. steel

• Finish: Smooth black powder epoxy finish

• Base: Unique hole and slot arrangement in base is designed to accommodate a variety of device mounting patterns, while contributing to enhanced ventilation.

• Front/Back: Open front and back (no flanges)

• **Sides:** Shelf sides feature slots to accommodate wires and cables.

Load Capacity: 25 lbs.
Compliance: E.I.A./T.I.A.
Origin: Made in the U.S.A.

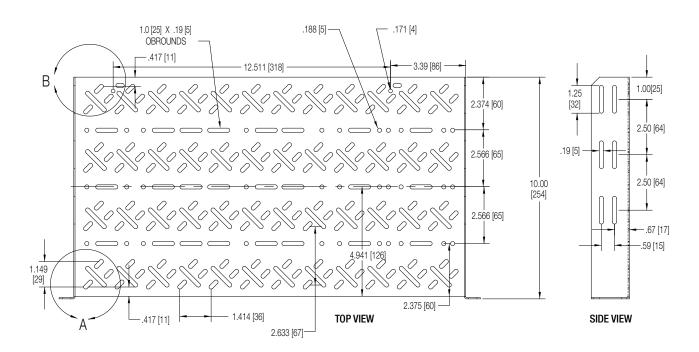
• Compatibility: With its variety of tie-down points and slots, this rackmount shelf is ideal for Lowell standalone remote power controls (RPC Series, RPC-P Series), sequencers (SEQ-4, SEQ-8, SEQ-P4), and relays (RY-2A, RY-4A, RY-P1, RY-P2), as well as a variety of similar devices.


The 1U rackmount utility shelf with multiple mounting slots in the base shall be Lowell model #USM-110. It shall be 16-gauge certified U.S. steel construction with a smooth black powder epoxy finish. The base shall feature multiple holes and slots to provide tiedown positions for a variety of small devices and modules. The sides shall feature slots, while the front and back shall be open (no flanges). Overall shelf dimensions shall be 19"W x 10"D x 1.75". The shelf shall be made in the U.S.A. and have a load capacity of 25 lbs.

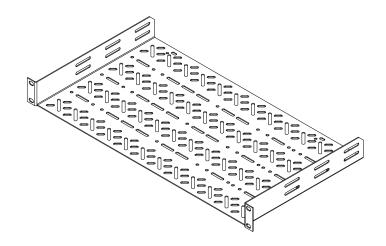
USM series summary

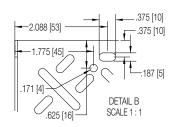
| Model No. | Panel Space | Overall Width | Useable Width | Overall Depth | Overall Height | Load Capacity | Material | Carton Pack |
|-----------|----------------|------------------|------------------|------------------|-------------------|------------------|--------------|----------------|
| USM-110 | 1 U | 19.00 [483] | 17.56 [446] | 10.00 [254] | 1.72 [44] | 25 lbs. [11 kg] | 16-ga. steel | 1 |
| USM-110CC | 1 U | 19.00 [483] | 17.56 [446] | 10.00 [254] | 1.72 [44] | 25 lbs. [11 kg] | 16-ga. steel | 12 pk |
| USM-110MC | 1 U | 19.00 [483] | 17.56 [446] | 10.00 [254] | 1.72 [44] | 25 lbs. [11 kg] | 16-ga. steel | 50 pk |
| USM-210 | 2 U | 19.00 [483] | 17.56 [446] | 10.00 [254] | 3.44 [87] | 25 lbs. [11 kg] | 16-ga. steel | 1 |
| USM-210CC | 2 U | 19.00 [483] | 17.56 [446] | 10.00 [254] | 3.44 [87] | 25 lbs. [11 kg] | 16-ga. steel | 6 pk |

Dimensions = inches [mm]; 1U = 1.75"









NOTE: NOT A SYMMETRICAL

PATTERN

.63 [16]

1.313 [33]

1.25 [32]

.313 [8]

.50 [13]

.50 [13]

.50 [13]

.50 [13]