



CA9 POWER AMPLIFIER

Product Description

The Crest Audio CA9 professional power amplifier is designed to achieve unsurpassed sonic performance and long-term reliability—even when operating under extreme stress—in touring or fixed installation applications.

Absolute sonic accuracy is the hallmark of every Crest amplifier. Bass is solid and defined to the limits of audibility, with ample current reserves delivered by an "over-engineered" power supply and advanced Class H circuitry. Wide-bandwidth output devices assure detailed, transparent high frequency response. And, thanks to Crest's exclusive IGM circuit, the CA9 will drive 2Ω loads safely without compromise in performance.

Construction and Quality Control

The CA9 is built exclusively in Crest's own USA manufacturing facility, with internal components selected for premium quality and proven durability. Each modular subassembly is pre-tested, and the assembled CA9 receives a rigorous "hot room" burn-in before thorough final checkout on precision test equipment.

Power Specifications: Other CA Series Power Amplifiers

4Ω Stereo	CA2	CA4	CA6	CA12	CA18
1kHz, .01% THD+N	250W	435W	600W	1200W	1800W
20Hz-20kHz, 0.1% THD+N	$200\mathrm{W}$	$400\mathrm{W}$	500W	1100W	$1700\mathrm{W}$

CA9 Features

- Crest's legendary "overbuilt" power supply
- Toroidal power transformer
- Latest generation of high-speed, wide-bandwidth output devices
- · Twin tunnel cooling with back-to-front air flow
- Dual, variable speed DC fans
- Massive, extruded aluminum heat sinks
- Balanced XLR and 1/4-inch (TRS) inputs
- 5-Way binding post outputs or SpeakonTM connectors (market dependent)
- Stereo/parallel/bridged mono mode selector switch
- · Ground lift switch
- TourClass® protection circuits:
 - ACL (Active Clip Limiting) prevents speaker damage with gentle gain reduction at clip threshold.
 - IGM (Instantaneous Gain Modulation) monitors speaker loads to detect conditions that may overstress output devices, allowing safe operation into nominal 2Ω impedances.
 - AutoRamp gradually increases gain to attenuator setting level when amplifier is turned on.
 - TourClass also includes comprehensive thermal management, and short circuit, DC voltage, turn-on/off transient, current inrush and sub/ultrasonic input protection.
- Input sensitivity selection
- Recessed, stepped attenuators
- Front panel circuit breaker switch
- Modular construction
- Five-year warranty*



Power Specifications	8Ω Stereo	4Ω Stereo	2Ω Stereo	8Ω Bridged	4Ω Bridged
1kHz, 0.01% THD+N	600W	900W	1000W	1800W	2000W
20Hz-20kHz, 0.1% THD+N	550W	$800\mathrm{W}$	900W	$1600\mathrm{W}$	$1800\mathrm{W}$



CA9 POWER AMPLIFIER

SPECIFICATIONS

	1kHz, 0.01% THD+N	20Hz-20kHz, 0.1% THD+N		
8Ω Stereo Power	600W	550W		
4Ω Stereo Power	900W 800W			
2Ω Stereo Power	1000W	900W		
8Ω Bridged Mono Power	1800W	1600W		
4Ω Bridged Mono Power	2000W	1800W		
Max RMS Output Voltage (each channel)	82V			
Peak Output Voltage (each channel)	116V			
Frequency Response (+0 / -0.3dB, 1W/8Ω)				
Power Bandwidth (rated power at 4Ω, 1% THD+N)	20Hz-20kHz,84dB/+0dB			
TourClass® Protection	ACL, IGM, AutoRamp, short circuit, DC voltage,			
	turn-on/off transient, current inrush, sub/ultrasonic input.			
THD+N (rated power at 4Ω, 1kHz)	<0.01%			
SMPTE IMD (rated power at 8Ω, 60Hz & 7kHz)	<0.01%			
Damping Factor (10-400Hz at 8Ω)	700:1			
Input CMRR (1kHz)	> - 60dB			
Input Sensitivity (rated power at 8Ω)	0.775V standard (see table below)			
Voltage Gain	X86.5 standard (see table below)			
Input Impedance (balanced/unbalanced)	>20kΩ/>10kΩ			
Hum and Noise ("A" weighted, full power, 4Ω)	-105dB			
Crosstalk ("A" weighted, full power, 4Ω)	> - 60dB			
Class	Н			
Input Connectors (per channel)	Female XLR (pin 2+, dealer configurable for pin 3+), TRS (tip+)			
Output Connectors (per channel)	5-way output binding posts or Speakon connectors (market dependent)			
Filter Storage	80,000 μF			
Power Supply (factory configured)	100V-240V, 50-60Hz			
Idle Current Draw 120V	2.0A			
1/8 Power Curr. Draw (typical music, 120V/4Ω)	8.6A			
1/3 Power Curr. Draw (continuous music, 120V/4Ω)	16.0A			
Max Curr. Draw (circuit breaker rating, 120V/4Ω)	21A			
Thermal Emissions (1/8 Power, 4Ω)	3250 BTU/hr			
Thermal Emissions (1/3 Power, 4Ω)	4341 BTU/hr			
Cooling	Back-to-front via 2 rear panel mounted variable-speed DC fans			
	(filters removable without tools)			
Controls	Front Panel: 2 attenuators			
	Rear Panel: signal ground lift switch, mode select switch			
LED Indicators (per channel)	Clip/Limit, Signal, Temp/DC, Active			
Construction	Steel chassis, 16 gauge. Double thickness in rack ear areas.			
Dimensions (Height x Width x Depth)	3.5" x 19" x 18" / 89 x 483 x 457mm			
Gross Weight, Net Weight	52lbs. (23.60 kg.), 47 lbs. (21.33 kg.)			
Warranty	5 years*			
Dealer-Configurable Gain/Sensitivity Options		Gain Sens X86.5 .775 V X40 1.66 V		

Architect's & Engineer's Specifications

The power amplifier shall have two channels. At 8 ohms, 20Hz - 20kHz, 0.1% THD+N, it shall deliver a minimum of 550 watts per channel. At 4 ohms, 20Hz - 20kHz, 0.1% THD+N, it shall deliver a minimum of 800 watts per channel. In bridged mono mode with an 8 ohm load, 20Hz - 20kHz, 0.1% THD+N, it shall deliver a minimum of 1600 watts.

The amplifier shall have circuitry to protect itself from output short circuits, thermal overload or other adverse load conditions. The amplifier shall protect speaker loads from DC voltage on outputs. The amplifier shall have active clip limiting and impedance sensing circuitry. Output relays shall protect the speakers from amplifier failure.

Two rear panel mounted variable speed DC fans (filters detachable without tools) shall provide back to front air flow through the chassis.

Each channel shall have a standard (factory-set) input sensitivity of 0.775 Volts, and shall be fitted with an internal jumper which allows the gain to be altered to X20 or X40. The hum and noise level shall be 105 dB below rated output, "A" weighted. SMPTE IMD shall be less than 0.01% at rated power, 60Hz and 7kHz. The amplifier shall have a class H output stage. The frequency response shall be 20Hz-20kHz, +0, $-0.3dB (1W/8\Omega).$

The amplifier will operate at 100V-240V, 50-60 Hz AC (configured at factory). Maximum current draw shall not exceed 21 amperes at 120VAC (limited by front panel breaker for bench

Front panel indicators shall include Active, Protect, Signal, and Clip LED's for each channel. Front panel attenuators shall be recessed and detented.

Rear panel input connectors shall be female TRS and XLR type, internally dealer-configurable for pin 2 (factory setting) or pin 3 positive. Output terminations shall be 5-way output binding posts or Speakon output connectors (market dependent). A ground lift switch and a Stereo/Parallel/Bridged Mono mode operation switch shall be provided.

A rear-panel IEC AC mains socket (with power cord) or single AC mains cord having an appropriate AC plug for the intended operating voltage shall be provided (market dependent).

The packaging of the amplifier shall allow for standard rack mounting without requiring space between similar units. Optional rack mount handles will be available. Dimensions shall be 19" (483mm) wide, 3.5" (89mm) high and 18" (457mm) deep. The amplifier shall weigh 47 lbs. (21.33 kg.) net, and shall be designated the Crest Audio model CA9.

 \odot

Power figures are watts per channel, both channels driven.

* 3-Year Warranty with 2 additional years if Registration Card is sent to Crest Audio. (USA. Canada, United Kingdom, and many other countries).

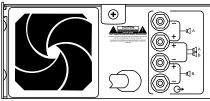
Crest Audio reserves the right to make improvements in manufacturing or design which may affect specification.

Crest Audio specification literature is available in downloadable PDF format: visit our website at: http://www.crestaudio.com. ©1997 Crest Audio Inc.

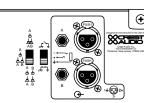


Option 2





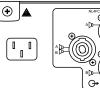
X20





Rear View, Speakon Version





3.32V



