WX-1299 WET X FULL-RANGE TWO-WAY 12-INCH LOUDSPEAKER (90° X 90°)



TECHNICAL SPECIFICATIONS

SYSTEM

Loudspeaker Type: Full-range, two-way, weather-resistant Operating Range: 40 Hz to 22 kHz (-10 dB) Frequency Response: 63 Hz to 18 kHz (-3 dB) Max Input Ratings: 600W RMS, 1200W Program 69 volts RMS, 138 volts momentary peak Maximum Output: 125 dB SPL / 131 dB SPL (peak)

Sensitivity (1W / 1m) 97 dB (63 Hz - 16 kHz 1/3 octave bands) Free Space SPL: 98 dB (250 Hz - 4 kHz speech range) Nominal Impedance: 8 ohms, 8.3 ohms @160 Hz minimum

Coverage Pattern: 90° H x 90° V

Axial Q / DI: 8.83 / 9.46, 2 kHz to 16 kHz

Crossover Frequency: 1.5 kHz

Recommended High Pass: 60 Hz 24 dB / Octave

TRANSDUCERS

LOW FREQUENCY

Driver: 1 x 12" cone, 3" voice coil, weather-treated

Sensitivity (1W / 1m): 97 dB (70 Hz - 2.2 kHz)

Power Capacity (Cont/Peak): 600W / 2400W

Nominal Impedance: 8 ohms

HIGH FREQUENCY

Driver: 1 x 2.87" voice coil / 1.4" exit

Sensitivity (1W / 1m): 106 dB (1 kHz - 20 kHz)

Power Capacity (Cont/Peak): 90W / 360W

Nominal Impedance: 8 ohms

PHYSICAL

Input Connection: 12' (4m) SJOW #16-gauge cable with stripped ends

Trapezoidal fiberglass outer shell and face lined and **Enclosure:** reinforced with 18mm (7-layer) marine grade plywood

Finish: Black or White gel coat fiberglass

Two 1/2"-13 rigging points; 304SS zinc-rich dual-laver Mounting/Rigging powder-coated bracket included; Integral 1/2"-13

Provisions: safety cable mounting point

3-Layer Weather-Stop™ backing, 304SS zinc-rich

dual-layer powder-coated

Environmental: IP56 per IEC 529

Dimensions - H x W x D: 16" x 30.5" x 17"

(horizontal orientation) (406.4 x 774.7 x 431.8 mm)

Loudspeaker / Unit Weight: 82 lbs (37.3 kg) / 98 lbs (44.5 kg) with bracket

Shipping Weight: 122 lbs (55.3 kg)

CONFIGURE-TO-ORDER (CTO) OPTIONS

Custom Colors: Custom color exterior-grade paint finish, RAL or custom color matching available

Extra Hang Points: 2 or 3 additional per side (several options available)

Bi-amp: Includes 4-conductor, 4-color SJOW cable

Transformer: 70V: 400W / 200W / 100W / 100V: 400W / 200W

Cable: Custom length

NOTE: All wattage figures are calculated using the rated impedance.



APPLICATIONS

- · Theme and Amusement Parks
- · Outdoor Entertainment Centers
- Cruise Ships
- · Multipurpose outdoor and indoor venues
- Stadiums
- · Music Pavilions
- · Musical Fountains
- · Water Parks

FEATURES

- 90° x 90° horn pattern
- · Large format waveguide delivers excellent pattern control
- 1.4" (36mm) exit / 2.87" (72.2mm) VC HF transducer
- 12" (305mm) / 3" VC LF weather-treated transducer
- · Passive operating mode standard
- · All-weather, multi-layer glass composite shell over 18mm 7-layer marine grade plywood interior
- Dual-layer powder-coated 304 stainless steel mounting bracket included
- Stainless steel hardware
- · Available with optional built-in 400W transformer for 70V / 100V applications

DESCRIPTION

The WX-1299 is a premium quality, large format, full-range loudspeaker system. The driver complement consists of a 12" (305mm) high power low frequency driver and a 1.4" (36mm) exit / 2.87" (72.9mm) edgewound voice coil compression driver. The large format horn flare delivers well controlled 90° x 90° dispersion, and utilizes high order crossovers to minimize band overlap.

The WX-1299 is used in passive operating mode. The passive mode is designed to deliver outstanding performance without the use of a processor. A custom bi-amp option can allow greater system flexibility allowing a compatible processor to enhance the LF response.

The WET X Series is designed to provide high quality music and voice reproduction in applications requiring extreme weather-resistance. The WET X enclosure features unmatched durability and ruggedness and is engineered for use in permanent installations.

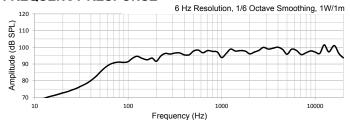
The loudspeaker enclosure and faceplate are constructed of multi-layer glass composite lined with 18mm (7-layer) marine grade plywood, resulting in extreme structural strength. All exposed hardware is stainless steel or powder-coated aluminum extrusion. A weather-resistant 304SS, dual-layer powder-coated horizontal bracket is included for mounting.

Community strives to improve its products on a continual basis. Specifications are therefore subject to change without notice.

WX-1299 WET X FULL-RANGE TWO-WAY 12-INCH LOUDSPEAKER (90° X 90°)



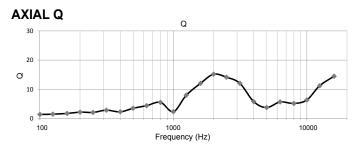




Min Z 30 Hz - 16kHz= 8.3 Ohms @ 160 Hz ## Min Z 30 Hz - 16kHz= 8

Frequency (Hz)

BEAMWIDTH -■-Horizontal -◆-Vertical



Frequency (Hz)

10000

12.90" (327mm)

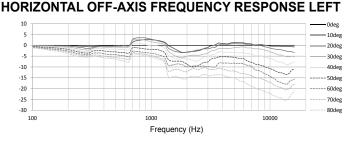
1/4"-20 Bracket-Locking Point

∠Center

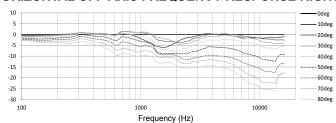
of Load

15.0" (381mm)

1000



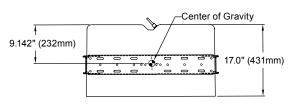
HORIZONTAL OFF-AXIS FREQUENCY RESPONSE RIGHT



DIMENSIONS

16.0" (406mm)

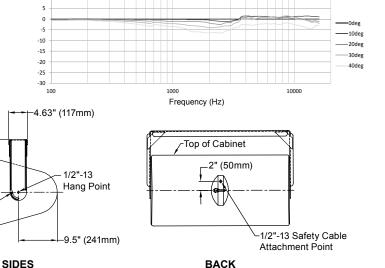
100



TOP / BRACKET

Center of Gravity

VERTICAL UP/DOWN OFF-AXIS FREQUENCY RESPONSE



FRONT ARCHITECTURAL SPECIFICATIONS

The loudspeaker system shall be a two-way, full-range bass reflex trapezoid-shaped design with one 12 in. (305mm) LF driver and one 1.4 in. exit HF driver with a titanium diaphragm mounted to a 90° x 90° HF fiberglass horn. Drivers shall be connected to an integral crossover with a crossover frequency of 1.5 kHz. The input connection shall be one 12' (4m) SJOW #16-gauge cable with stripped ends. The loudspeaker enclosure shall be a multi-layer glass composite with a 16-gauge perforated stainless steel grille backed by open cell foam and a high density polyester mesh cloth. There shall be two 1/2"-13 rigging points. 95% of the shell interior shall be lined with wood, with 18mm 7-layer cross-laminated marine grade plywood on all interior flat surfaces. All wood shall be sealed with fiberglass resin. The system shall have a frequency response of 63 Hz to 18 kHz (-3 dB SPL), an input capability of 69V RMS, 97 dB sensitivity at 1W / 1m at 8 ohms nominal impedance. The nominal dispersion shall be 90° H x 90° V from 2 kHz to 16 kHz. The loudspeaker shall be 16" (406.4mm) H (front) x 30.5" (774.7mm) W x 17" (431.8mm) D and shall weigh 82 lbs (37.3 kg).

CAUTION: Installation of loudspeakers should only be performed by trained and qualified personnel. It is strongly recommended that a licensed and certified professional structural engineer approve the mounting design.