

GENERAL INFORMATION

The control you need – right at your fingertips. These EchoConnect®powered stations are designed to initiate preset, zone, and space controls for your entire system. They communicate efficiently with dimmers, relays and power control panels to provide necessary control for any installation. You can choose your level of control with a variety of button and fader stations created with your solutions in mind.

APPLICATIONS

- Education
- Hospitality
- Healthcare facilities
- Office buildings
- Conference rooms
- Meeting rooms
- Retail

FEATURES

- EchoConnect: two-wire topology-free system gives you the freedom to easily place stations wherever they are needed
- Fastener-Free Faceplate System: no visible means of attachment
- Decorator style face plates available in one-, two-, three- and four-gang options
- Color condition: rear-illuminated buttons that indicate system status using blue for active and amber or off for inactive
- Simple user-legend system supports use of a variety of
- standard nomenclature, or user-supplied inserts
- Multi Space Preset functionality

GENERAL

- UL and cUL LISTED
- CE marked

ORDERING INFORMATION

Product

MODEL	DESCRIPTION
E1001	Inspire 1-Button Control Station
E1002	Inspire 2-Button Control Station
E1004	Inspire 4-Button Control Station
E1006	Inspire 6-Button Control Station
E1008	Inspire 8-Button Control Station
E1104	Inspire 4-Button with Fader Control Station

Enter station color code in __ space provided:

1 = Cream (RAL 9001), 3 = Gray (RAL 7001), 4 = Black (RAL 9004),

5 = Signal White (RAL 9003)

Stations flush-mount (F) in industry-standard gang boxes. (By others)

Echo Power Requirements

EchoConnect:	One unit of control power
Auxiliary Power:	Not required



SPECIFIC ATIONS

FUNCTIONAL

- Button and fader functions include: preset activation/ deactivation, record, raise, lower, zone on/off control and room combine
- Blue button illumination for active status
- Amber or no button illumination for inactive status
- Fader halo-illumination displays actual output level
- Zone or preset control from any station with real-time user toggle

MECHANICAL

- Standard configurations with 1, 2, 4, 6 and 8 buttons or 4 buttons and rotary fader
- Gangable for custom applications
- Enclosed electronics assembly and faceplate included
- Cantilevered switch arrays with removable button caps
- No visible means of attachment
- Flush-mount in industry standard backbox, RACO 690 or equivalent
- Surface-mount backboxes available from ETC upon request
- Constructed of injection-molded, ABS plastic in three RAL standard colors Cream (RAL 9001), Black (RAL 9004), and White (RAL 9003)
- User configurable legends on each button, or use standard legends that come with each station. Field configurable without the use of tools
- Integral LED response indicator for each button with indication of active(blue) and inactive(amber or off) state

ELECTRICAL

- Connect via the EchoConnect control network via low-voltage Class 2 wiring
- Topology-free wiring over Belden 8471 or equivalent and one #14 ESD drain wire
- Supports optional use of Belden 1583A or equivalent Ethernet control wire when used with Cat5 termination accessories
- Wiring may be bus, loop, homerun or any combination of these
- Supports up to 500 meters (1640 feet) of control wiring
- Up to 1000' using CAT5
- All station terminations utilize removable connectors
- UL and cUL LISTED, CE marked

THERMAL

- Ambient room temperature: 0-50°C / 32-122°F
- Ambient humidity: 5-95% non-condensing

FUNCTIONALITY

BASIC MODE FUNCTIONALITY

- Preset Mode:
 - Button 1-8 Push: Toggle Preset 1-8 (Default) or Off
 - Button 1-8 Hold: Space Raise
 - Button 1-8 Double Tap: Quick Toggle Preset 1-8 (Default)
- Zone Mode
 - One Button: Zone 1 Toggle
 - Two Button: Zone 1 Raise, Zone 1 Lower
 - Four Button: Select Zone 1 / 2, Selection Raise/Lower
 - Six Button: Select Zone 1 / 2 / 3 / 4, Selection Raise/Lower
 - Eight Button: Select Zone 1 / 2 / 3 / 4 / 5 / 6, Selection Raise/Lower
 - Four Button-Fader: Select Zone 1 / 2 / 3 / 4, Selection Raise/Lower

FUNCTIONALITY

CUSTOM MODE FUNCTIONALITY

(Requires Programing With EchoAccess® Mobile App and additional connection hardware)

- Button Push
 - Preset Toggle*, Preset Activate*
 - Zone Toggle, Zone Lower, Zone Raise, Zone Set to Level, Zone Set to Color, Zone Set to Color Temp
 - Space Off*, Space Toggle, Space Lower, Space Raise, Space Set to Level
 - Space Combine Toggle, Space Combine, Space Uncombine,
 - Space Set to Color, Space Set to Color Temp
 - Sequence Toggle
 - Timeclock Hold Toggle, Timeclock Hold Enable Timeclock Hold Disable
- Button Hold
 - Zone Lower
 - Zone Raise
 - Space Lower
 - Space Raise
- Button Double Tap
 - Preset Toggle*, Preset Activate*
 - Zone Toggle, Zone Set to Level, Zone Set to Color, Zone Set to Color Temp
 - Space Off, Space Toggle, Space Set to Level, Space Set to Color, Space Set to Color Temp
 - Timeclock Hold Toggle, Timeclock Hold Enable, Timeclock Hold Disable
- Fader Push
 - Preset Toggle*, Preset Activate*
 - Zone Toggle, Zone Set to Level, Zone Set to Color, Zone Set to Color Temp
 - Space Off,* Space Toggle, Space Set to Level Space to Color
 - Selection to Level, Selection Toggle
 - HSI Color Mode, Color Temp Mode, Studio Mode
- Fader Double Tap
 - Preset Toggle*, Preset Activate*
 - Zone Toggle, Zone Set to Level, Zone Set to Color Zone Set to Color Temp
 - Space Off*, Space Toggle, Space Set to Level, Space to Color
 - Selection to Level, Selection Toggle
- Fader Rotate
 - Zone Raise / Lower,
 - Space Raise / Lower
 - Selection Raise / Lower
 - Color Zone Hue Raise / Lower,
 - Color Zone Sat. Raise / Lower
 - Zone Color Temp Raise / Lower
 - Zone Tint Raise / Lower
 - Selection Hue Raise / Lower
 - Selection Sat. Raise / Lower
 - Selection Tint Raise / Lower
 - Selection Color Temp Raise / Lower

*Multi Space capable - allowing for presets to be recalled in multiple spaces from a single control

ECHO FAMILY OF PRODUCTS

EchoConnect Power Supplies

MODEL	DESCRIPTION					
E-SPS	6U Room Station Power Supply, Knockout Mount					
E-SPS-DIN	16U DIN rail Station Power Supply with 24V Aux					
E-SPM	16U DRd Station Power Module					
E-SPM-A	16U DRd Station Power Module with 24V Aux					
E-SPM-RM	16U Rack-Mount Station Power Module Aux					
E-SPM-RM-A	16U Rack-Mount Station Power Module 24V Aux					
E-SPM-WM	16U Wall-Mount Station Power Module					
E-SPM-WM-A	16U Wall-Mount Station Power Module 24V Aux					
E-APS	24V Aux Power Supply, Knockout Mount					

EchoTouch

MODEL	DESCRIPTION
ETS	EchoTouch Controller

Echo Stations

MODEL	DESCRIPTION					
E1001	Inspire One Button Station					
E1002	Inspire Two Button Station					
E1004	Inspire Four Button Station					
E1006	Inspire Six Button Station					
E1008	Inspire Eight Button Station					
E1104	Inspire Four Button with Fader Station					
EPS05	Echo Preset Station - 5 Button					
EPS10	Echo Preset Station - 10 Button					
EPSLO	Echo Lockout Station					
E-ATC	Echo TimeClock					

Echo Responsive Controls

MODEL	DESCRIPTION					
ELS	Light Sensor					
EOCC	Ceiling-Mount PIR Occupancy Sensor					
EVAC	Ceiling-Mount PIR Vacancy Sensor					
E-DOC-C	Ceiling-Mount Dual Tech Occupancy Sensor					
E-DVAC-C	Ceiling-Mount Dual Tech Vacancy Sensor					
E-DOC-W	Wall-Mount Dual Tech Occupancy Sensor					
E-DVAC-W	Wall-Mount Dual Tech Vacancy Sensor					
E-DOC-SM1	Switch-Mount Dual Tech Sensor - One Button					
E-DOC-SM2	Switch-Mount Dual Tech Sensor - Two Button					

Echo Interfaces

MODEL	DESCRIPTION					
EACC	EchoAccess Interface					
EEB	Echo Expansion Bridge					
EDMXC	Echo DMX Scene Controller					
EEI	Echo-Echoflex Interface					
ECII	Echo Contact Input Interface					
ECOI	Echo Contact Output Interface					
EDRI	Echo Demand Response Interface					
EBI	Echo BACnet Interface					

Zone Controllers

MODEL	DESCRIPTION					
ERC-G2	One Zone Relay Controller					
EDRC-G2	Two Zone Relay Controller					
ELD-G2	One Zone 0-10V Controller					
EDLD-G2	Two Zone 0-10V Controller					
ESSC-G2	One Zone SmartSpace Controller					
EDSSC-G2	Two Zone SmartSpace Controller					
ELVD-G2	600-Watt Phase Adaptive Dimmer					
ELVD-277-G2	600-Watt Phase Adaptive Dimmer- 277V					

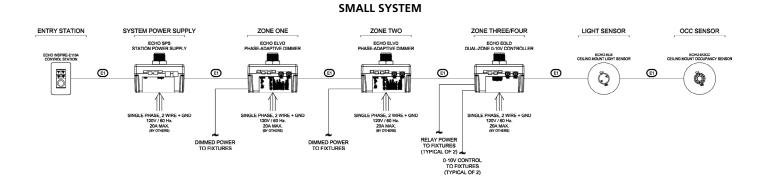
Room Controllers

MODEL	DESCRIPTION					
ERMC4-G2	Four Zone Room Controller					
ERMCT4-G2	Four Zone Room Controller with TimeClock					
ERMC8-G2	Eight Zone Room Controller					
ERMCT8-G2	Eight Zone Room Controller with TimeClock					

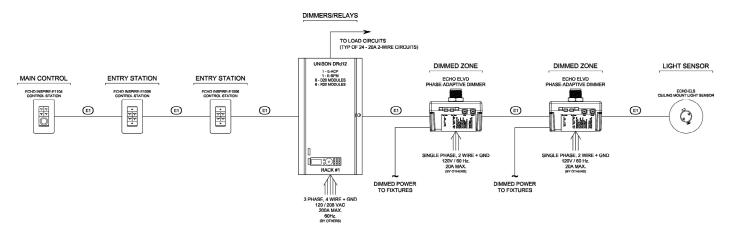
Panel Products

MODEL	DESCRIPTION					
ERP	Echo Relay Panel Mains Feed					
ERP-FT	Echo Relay Panel Feed Through					
SensorlQ	Sensor IQ Intelligent Breaker System					
SR3	Sensor3 Power Control System					
DRd	Unison DRd with Echo Control					

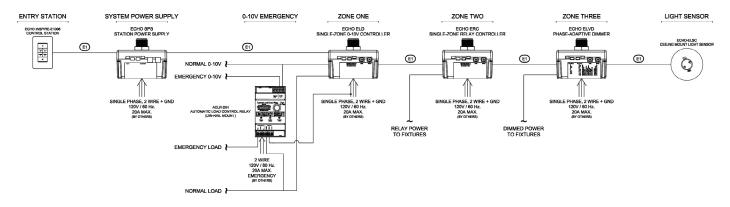
SAMPLE ECHO SYSTEMS



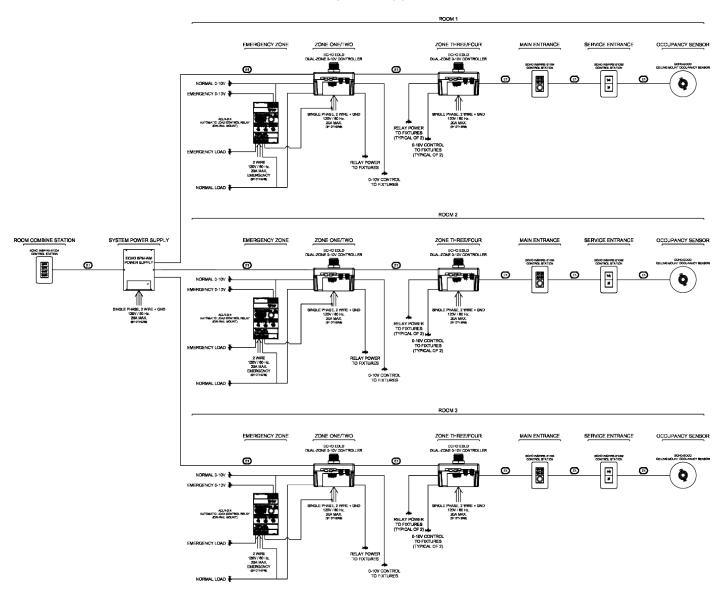
MEDIUM SYSTEM



CONFERENCE ROOM



SAMPLE ECHO SYSTEMS



MEDIUM BALLROOM

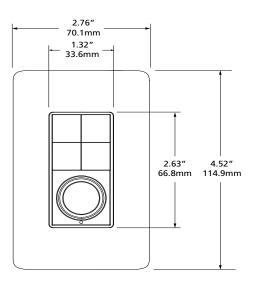
PHYSICAL

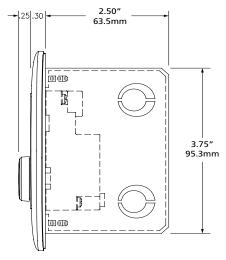
Product Dimensions

MODEL	HEIGHT		WIDTH		DEPTH	
	in	mm	in	mm	in	mm
E100X	4.52	115	2.76	71	0.30	8
E1104	4.52	115	2.76	71	0.55	14

Product Weights

MODEL	WE	IGHT	SHIPPING	WEIGHT
	oz	g	OZ	g
E100X	3.68	105	7.49	213
E1104	3.75	107	7.54	214







Corporate Headquarters • 3031 Pleasant View Rd, PO Box 620979, Middleton WI 53562 0979 USA • +1 608 831 4116 London, UK • Unit 26-28, Victoria Industrial Estate, Victoria Road, London W3 6UU, UK • +44 (0) 20 8896 1000 Rome, IT • Via Bruno Pontecorvo 10, 00012 Guidonia Montecelio, Roma, Italy • +39 06 32 111 683 Holzkirchen, DE • Ohmstrasse 3, 83607 Holzkirchen, Germany • +49 (80 24) 47 00-0 Hong Kong • Room 1801, 18/F, Tower 1 Phase 1, Enterprise Square, 9 Sheung Yuet Road, Kowloon Bay, Kowloon, Hong Kong • +852 2799 1220 Web • etcconnect.com • Copyright@2018 ETC. All Rights Reserved. All product information and specifications subject to change. Rev L 09/18