

900MHz* Radio Transceiver Product Specifications

CRT-900 / CRT-900AN**

Overview

The Radio Transceiver (RT) houses a radio (900MHz) with corresponding antennas and serves as an access point, enabling RF communications with CrewCom Radio Packs. Using CrewNet as a backbone, RTs can be positioned throughout a wide coverage area by being connected to a Control Unit either directly or through a Hub(s), or connected in a daisy-chain configuration.

Key Features

- Supports up to 6 Radio Packs
- CrewNet connections (etherCon or duplex LC Single Mode Fiber) with network status indicators
- · Status indicators for data RX/TX, operation mode, and error
- Easy expandability from one RT to up to seven additional RTs in a daisy chain via the RT Loop connection (total of eight)
- Micro USB connection for firmware updates
- Integrated Ping function, which uses an LED to physically identify a target device
- Dual powering options
 - » Network power (Power-over-CrewNet)
 - » External power (48VDC) (sold separately)

Specification***	CRT-900
RF Frequency (MHz)	902–928 MHz (915–928 MHz)**
RF Scheme	FHSS with TDMA
Effective Radiated Power	400 mW (+26 dBm)
Receiver Sensitivity	-100dBm at 10 ⁻⁵ BER
Radio Certification	FCCID: HSW-CCT900 and IC: 4492A-CCT900
Transmission Range	200 m (approx. 650 ft.) under typical conditions; 600 m (approx. 1950 ft.) line of sight. Note: Functional range depends on many variables, including RF signal absorption, reflection, and external interference.
Number of Radio Packs Supported (when RT in Normal mode)	6
Number of Antenna Connections per RT	2
Antenna Connector Type	RP-TNC
Supplied Antenna	+2dBi Omni-directional (whip)
CrewNet In Port (supports 1 connection)	(1) RJ-45 for copper; (1) duplex LC for Single Mode Fiber
RT Loop Port	(1) RJ-45
Maximum CrewNet Line Length	Copper 100 m (330 ft.); Fiber 10,000 m (32,800 ft.)
Network Power (Power-over-CrewNet)	CrewNet RJ-45 only
External Power	48VDC Power Supply, PPS-48V (Sold Separately)
Dimensions without Antennas (L x W x H)	16 cm × 19.7 cm × 4.6 cm (6.30 in. × 7.74 in. × 1.81 in.)
Weight	567 g (1.25 lbs)
Operating Environment	-20° to 50° C (-4° to 122° F); 10% to 90% Humidity
Maximum Altitude	2,000 m (6,562 ft.)
RoHS	Yes
Compliance Model Number	RT2505

^{*900}MHz products only available in North America, Australia, and New Zealand.


Pliant Technologies, LLC CrewCom® 205 Technology Parkway Auburn, Alabama 36830 USA www.plianttechnologies.com Phone +1.334.321.1160 Toll-Free 1.844.475.4268 or 1.844.4PLIANT Fax +1.334.321.1162 CRT-900 / CRT-900AN
Radio Transceiver
USB A to Micro B cable
PC-CAT5-15BL
Cat 5e cable, 4.6 m (15 ft.)
RT Flat Mounting Bracket

00003976 Single RT Adapter Mounting Bracket
00001339, 00003530, 00003683 Bracket Mounting Hardware
00001693 Omni-Directional Antenna (x2)
00004021 Microphone Stand Adapter
D0000286 Product Overview Guide

D0000219 Warranty Extension Registration Card

Accessories

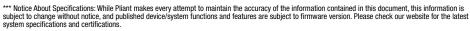
PC-ANT-DIR906
PAN-YA906-KIT
PPS-48V
900MHz 6 dBi Yagi Directional Antenna Kit
48VDC External Power Supply

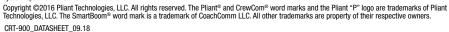


CRT-900 900MHz Radio Transceiver (Front View)



CRT-900 900MHz Radio Transceiver (Bottom View)







^{**}The CRT-900AN (Oceania) model is approved for use in Australia and New Zealand and operates within the 915–928 MHz frequency range.

What's in the Box?