# SPEC FILE

### Zoom Lens

This zoom lens is designed for use with Panasonic's applicable projectors. The lens makes it possible to vary the projection distance by changing the focal distance.

NOTE: The lens cannot be used by itself. It must be mounted onto the specified Panasonic DLP™ projector.

ET-**DLE150** 

Specifications		
F value:		1.8–2.4
Focal distance (f):		19.4–27.9 mm
Dimensions (W $\times$ H $\times$ D):		95 × 95 × 168 mm (3-3/4 × 3-3/4 × 6-5/8 inches)
Weight:		1.1 kg (2.4 lbs)
Applicable projector:	Group A	PT-DZ870K/DZ870LK/DZ870W/DZ870LW/DW830K/DW830LK/DW830W/DW830LW/
		DX100K/DX100LK/DX100W/DX100LW
	Group B	PT-DZ770K/DZ770LK/DZ770S/DZ770LS/DW740S/DW740LS/DW740K/DW740LK/
		DW730S/DW730LS/DW730K/DW730LK/DX810S/DX810LS/DX810K/DX810LK/DX800S/
		DX800LS/DX800K/DX800LK/DZ680K/DZ680LK/DZ680S/DZ680LS/DW640K/DW640LK/
		DW640S/DW640LS/DX610K/DX610LK/DX610S/DX610LS/DZ6710/DZ6710L/DZ6700/
		DZ6700L/DW6300S/DW6300LS/DW6300K/DW6300LK/D6000S/D6000LS/D6000K/
		D6000LK/D5000S/D5000LS
	Group C	PT-RZ670/DZ670L/RW630/RW630L
	Group D	PT-DZ780/DZ780L/DW750/DW750L/DX820/DX820L

#### Dimensions

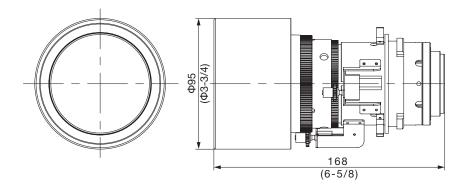
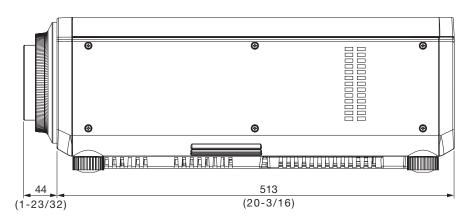


Illustration shows the lens attached to an applicable projector.

#### [Group A]



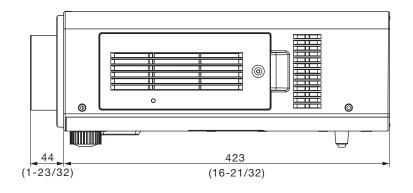
unit : mm (inch) NOTE: This illustration is not drawn to scale.



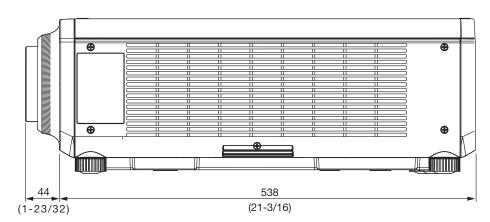
## SPEC FILE

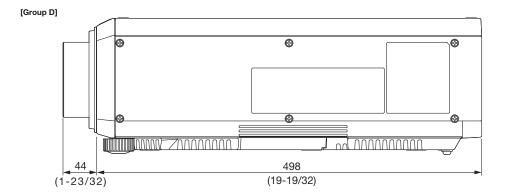
### Zoom Lens

[Group B]



[Group C]





unit : mm (inch) NOTE: This illustration is not drawn to scale.

ET-DLE150

For information on the projection distance, refer to the specifications for the projector to which the lens will be mounted. DLP is a trademark of Texas Instruments. Weights and dimensions shown are approximate. Specifications subject to change without notice.

SFD12A003-4