
ProMAX

USER GUIDE

Thank you for purchasing **Auralex® ProMAX.™** This is a highly effective portable acoustic absorption device that can be easily positioned anywhere in a room to achieve the desired effect.





1.) Note hole through center of the panel



2.) Set up stand



4.) Insert tube into the hole in the center of the ProMAX panel



3.) Remove star washer from the top of the stand and extend top tube

Real-World Acoustics


964-213.ProMAX User Guide TLS (April 11, 2013 12:32 PM)

ProMAX

USER GUIDE

Thank you for purchasing **Auralex® ProMAX.™** This is a highly effective portable acoustic absorption device that can be easily positioned anywhere in a room to achieve the desired effect.






1.) Note hole through center of the panel



2.) Set up stand



3.) Remove star washer from the top of the stand and extend top tube



4.) Insert tube into the hole in the center of the ProMAX panel