BRIGHT MULTIMEDA PROJECTOR WU416



HIGH RESOLUTION WUXGA PRESENTATIONS



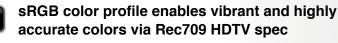


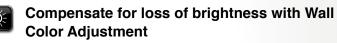
Advanced Optical Lens features a 1.6x ZOOM and Vertical Lens Shift



16:10

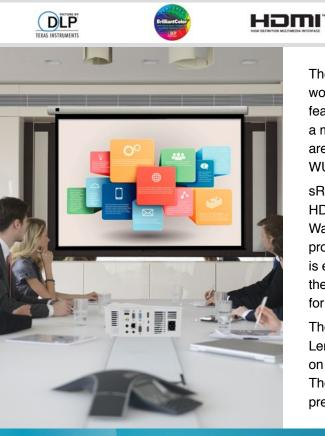
Extensive array of connectivity options featuring dual HDMI and dual audio-in





Hide jaggies and soft edges with Edge Mask

XMHL



The Optoma WU416 is the ideal WUXGA projector for corporate, house of worship and higher education applications. The WU416 is loaded with a host of features including 4200 lumens, advanced optical lens, 1920 x 1200 resolution, a massive 1.6x Zoom, sRGB support, and 20000:1 contrast ratio. Whether you are delivering quarter earnings, a sales presentation or daily science lesson, the WU416 impresses with an incredibly bright image, vivid colors, and deep blacks.

-ull 3D

sRGB color profile enables rich accurate color, based on the primaries of Rec.709 HDTV specification when used with a PC, Mac, or any sRGB compatible source. Wall Color Adjustment is designed to compensate for the loss of brightness when projecting on non-white projection surfaces in various environments. This feature is extremely useful in classrooms, conference rooms, training rooms or anywhere the presenter may be using a colored wall, blackboard, chalkboard, or whiteboard for the projection surface.

The WU416 features a new cutting edge optical lens, 1.6x Zoom, and Vertical Lens Shift to ease installations. Edge Mask eliminates soft edges and jaggies on border of the projection image to produce a smooth, consistent image. The included carrying bag makes the WU416 perfect for meetings in the field, presentations in the conference room or trainings in the classroom.

CONNECTIVITY (May require optional accessories)















Computers

Phones Tablets

3D Blu-ray/DVD Players

Camcorders

Apple TV®

Chromecast™

BRIGHT MULTIMEDA PROJECTOR - WU416

OPTICAL/TECHNICAL SPECIFICATIONS

Display Technology	Single 0.65" DC3 DMD DLP®Technology by Texas Instruments™	
Native Resolution	1920x1200 WUXGA	
Maximum Resolution	1920x1200 WUXGA	
Brightness	4200 Lumens	
Contrast Ratio	20000:1	
Displayable Colors	1.07 Billion	
Lamp Life and Type	6500/5000/5000/3000 - ECO+/Dynamic/ECO/Bright	
Projection Method	Front, rear, ceiling mount, table top	
Keystone Correction	±40° Vertical	
Vertical Lens Shift	15.4%	
Uniformity	80%	
Offset	115%±5%	
Aspect Ratio	16:10 (native), auto, 16:9, 4:3, LBX	
Throw Ratio	1.4 - 2.24	
Projection Distance	4.26' - 30.8' (1.3 - 9.4 m)	
Image Size	26.94" - 305.1"	
Projection Lens	F=2.5~ 3.26, f=20.91 ~ 32.62 mm manual focus	
Optical Zoon	1.6x	
Digital Zoom	0.8 - 2.0	
Audio	10W Mono Speaker	
Noise Level	29dB (TBC)	
Remote Control	Full Function Remote with Laser Pointer	
Operating Temperature	41-104°F (5-40°C), 85% max humidity	
Power Supply	AC input 100-240V, 50-60Hz, auto-switching	
Power Consumption	321W Typical (Bright mode), 353W Max (Bright mode), 257W Typical (Eco mode), 283W Max (Eco mode)	
High Altitude	Operating Temp @ Sea Level to 10000 feet = 23C (max); must manually switch to high altitude mode @ 5000 feet & above (using OSD)	

COMPATIBILITY SPECIFICATIONS

Computer Compatibility	WUXGA, UXGA, WXGA, SXGA+, SXGA, XGA, SVGA, VGA resized, VESA, PC and Mac
Video Compatibility	NTSC, PAL, SECAM, SDTV (480i), EDTV (480p), HDTV (720p, 1080i/p)
3D Compatibility [†]	Supports all HDMI 1.4a mandatory 3D formats (Frame pack, side-by-side, top-bottom) and up converts frame rate from 60Hz to 120Hz or 24Hz to 144Hz (i.e. 60 or 72 frames per eye). 3D glasses are needed and are sold separately. Refer to user manual for details.
Vertical Scan Rate	24–85Hz, 120Hz
Horizontal Scan Rate	15.375–91.146KHz
User Controls	Complete on-screen menu adjustment in 26 languages
I/O Connection Ports	2x HDMI 1.4v with MHL, VGA-In, VGA-Out, Composite Video, 2xAudio-In (3.5mm), Audio- Out (3.5mm), RJ-45, USB Power, USB-B Mini (service), RS232C
Loop Through (Audio)	Yes

PHYSICAL SPECIFICATIONS

Security	Kensington [®] lock, security bar and keypad lock
Weight	9.7 lbs.
Dimensions (W x H x D)	12.36" x 4.48" x 8.81"



Warranty

3-Year Optoma Express Service, 1-Year on Lamp

What's in the Box (Standard Accessories)

WU416 projector, AC power cord, VGA to VGA cable, remote control, carrying case, batteries for remote, multilingual CD-ROM user's manual, quick start card, and warranty card

Optional Accessories

Universal ceiling mount, DLP®Link™ 3D glasses, Wireless HDMI system, Lamp, Remote

Accessory Part Numbers

Lamp: BL-FU260B	Remote: BR5053C	
DLP [®] Link [™] 3D glasses: ZD302	Wireless HDMI system: WHD200	
Universal ceiling mount: OCM818B-RU		
Universal ceiling mount: BM-5001U		
Universal ceiling mount (with extensional pole): OCM815B		

UPC 796435 44 003 9

www.OptomaUSA.com

*Lamp life is dependent on many factors, including lamp mode, display mode, usage, environmental conditions and more. Lamp brightness can decrease over time.

†3D content can be viewed with either RF or DLP Link active shutter glasses when projector is used with a compatible 3D player. RF 3D glasses require the use of the RF 3D emitter. Please visit www.OptomaUSA.com for more information

Optoma

Copyright © 2016 Optoma Technology, Inc. DLP[®] and the DLP logo are registered trademarks of Texas Instruments[™]. All other trademarks are the property of their respective owners. All specifications subject to change at any time.