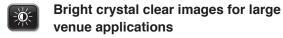
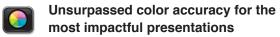
MULTIMEDIA PROJECTOR EH505

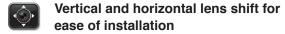


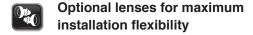
BRILLIANT PRESENTATIONS WITH MAXIMUM INSTALLATION FLEXIBILITY

































The Optoma EH505 was designed to deliver extraordinary performance and superior reliability to satisfy your large venue projector install needs. Its powerful 5000 lumens bright output combined with a remarkable 2,000:1 contrast ratio deliver amazingly bright, color-rich presentations with sharp, clear text and graphics. The Optoma EH505 features one of the most comprehensive input panels and most advanced feature set in its class to ensure the projector will satisfy your current and future needs: HDMI, display port and DVI for digital connectivity, 2x VGA inputs and one VGA out for analog content, vertical and horizontal lens shift, discrete audio inputs, 12 volt trigger for maximum installation convenience. Just a few of the many outstanding features on this remarkable product.

LENS THROW OPTIONS

	Short Throw (Fixed)	Short Throw (Zoom)	Standard Throw	Long Throw	Ultra Long Throw
Optoma Part Number	BX-DL080	BX-DL100	BX-DL200	BX-DL300	BX-DL500
Throw Ratio (Distance/ Width)	0.77:1	1.1–1.3:1	1.54-1.93:1	1.93-2.89:1	3.0–5.0:1
Projection Distance	1.6'-9.8' (0.5-3 m)	39.37"-354.3" (0.99-8.9 m)	4.9'-23.0' (1.5-7 m)	6.6'-65.6' (2-20 m)	118"-787.4" (2.9-19.9 m)
Image Size (Diagonal)	28.0"-171" (0.71-4.34 m)	34"-361.7" (0.86-9.18 m)	34.2"-200" (0.87-5.08 m)	30.6"-457" (0.78-11.6 m)	26.5"-294.7" (0.67-7.48 m)
Projection Lens	F=2.5, f=11.5 mm, Manual Focus	F=2.05-2.27, f=16.64-19.54 mm, 1.18x Manual Zoom and Focus	F=2.46-2.56, f=22.8-28.5 mm, 1.25x Manual Zoom and Focus	F=2.5-3.1, f=28.5-42.75 mm, 1.5x Manual Zoom and Focus	F=2.2-2.5, f=44.5-74.19 mm, 1.67x Manual Zoom and Focus
Weight w/ Projector	19.1 lb (8.6 kg)	20.6 lbs (9.3 kg)	18.9 lb (8.6 kg)	18.9 lb (8.6 kg)	20.1 lb (9.1 kg)

MULTIMEDIA PROJECTOR — EH505

OPTICAL/TECHNICAL SPECIFICATIONS

Single 0.65" DarkChip3™ DLP® Technology by Texas Instruments™
WUXGA (1920 x 1200)
WUXGA (1920 x 1200)
5000 lumens
2,000:1 (full on/full off)
1.07 Billion
3500/1500 Hours (STD/bright), 370W P-VIP
Front, rear, ceiling mount, table top
±15° Vertical
85%
16:10 Native, 4:3 and 16:9 compatible
Horizontal: ±10% offset Vertical: -30~110% offset
Two 3-Watt speakers
37dB
Fully-featured IR remote with the option to hardwire to the projector
41–113°F (5–45°C), 85% max humidity, adjustable fan speed for high altitude application
AC Input 100-240V, 50-60Hz, auto-switching
480W max (bright), 330W (STD), <0.5W (standby)

COMPATIBILITY SPECIFICATIONS

COMITATION DI LOI	110/1110110
Computer Compatibility	WUXGA, UXGA, SXGA+, WXGA, SXGA, XGA, SVGA, VGA resized, VESA, PC and Mac compatible
Video Compatibility	NTSC, PAL, SECAM, SDTV (480i/576i), EDTV (480p/576p, HDTV (720p, 1080i/p)
3D Compatibility [†]	Supports all HDMI 1.4a mandatory 3D formats (Frame pack, side-by-side, top-bottom) and up converts frame rate from 60Hz to 120Hz or 24Hz to 144Hz (i.e 60 or 72 frames per eye). 3D glasses are needed and are sold separately. Refer to user manual for details.
Vertical Scan Rate	24-85kHz, 120Hz
Horizontal Scan Rate	15-91kHz
User Controls	Complete on-screen menu adjustments in 26 languages
VO Connection Ports	Display port, HDMI, DVI-D w/ HDCP, two VGA-in, VGA-out, S-video, composite video, component video, five BNC (RGBHV/YPbPr), two stereo mini jack audio-in, two RCA stereo audio-in, audio-out, 3D VESA port, wired remote, USB-A charging port, RS-232C, RJ45, and 12V trigger
Monitor Loop Through	Monitor: D-Sub 15 pin VGA output (functional in both normal and standby modes Audio: VAO audio out, HDMI VAO audio out supported (VAO in normal mode, fixed in Standby)

PHYSICAL SPECIFICATIONS

Security	Kensington® lock port, security bar & keypad lock
Weight	18.6 lb (8.4 kg) w/o lens
Dimensions (W x H x D)	16.9" x 7.1" x 13.4" (430 x 181 x 340 mm)

^{*}Lamp-life is dependent on many factors, including lamp mode, display mode, usage, environmental conditions and more. Lamp brightness can decrease over time.

†3D content can be viewed with either RF or DLP Link active shutter glasses when projector is used with a compatible 3D player. RF 3D glasses require the use of an RF 3D emitter and a projector with a 3D VESA Sync port. Please visit www.OptomaUSA.com for more information.



- 1. Power LED Indicator 9. Audio-In (VGA-1)
- 2. HDMI 3. DVI-D
- 4. Display Port
- 5. RJ45
- 6. 3D SYNC Out (5V) 7. USB Charging Port
- 8. VGA-In
- 10. VGA 2-In
- 11. Audio-In (VGA-2) 12. VGA-Out
- 13. Audio-Out
 - 14. BNC (RGBHV/YPbPr) 15. Component
- 16. RCA Audio-In
- 17. RS-232C
- 18. S-Video
- 19. Composite Video
- 20. RCA Audio-In
- 21. Wired Remote
- 22. 12V Trigger
- 23. Power





Warranty

3-Year Optoma Express Service, 1-Year on Lamp

EH505 projector, AC power cord, VGA to VGA cable, remote control, batteries for remote, CD-ROM user's manual, quick start card and warranty card (lens is not included)

Optional Accessories

Three optional lenses, wireless dongle, universal ceiling mount, HDMI cable, Optoma screen, RF 3D glasses, RF 3D emitter, DLP® Link™ 3D glasses, wireless HDMI system and single Cat6 HDBaseT kit

Accessory Part Numbers

Lamp: BL-FP370A Remote: BR-3070L RF 3D emitter: BC300 Wireless HDMI system: WHD200

Wireless VGA Dongle: BI-EXTBG03 DLP® Link™ 3D glasses: ZD302 RF 3D glasses: ZF2300GLASSES Single-Cat6 HDBaseT kit: EVBMN-M110

Universal ceiling mount: BM-5001U Universal ceiling mount: OCM818W-RU Universal ceiling mount (with extensional pole): OCM815W

UPC 796435 41 831 1





Copyright © 2014 Optoma Technology, Inc. DLP® and the DLP logo are registered trademarks of Texas Instruments™. All other trademarks are the property of their respective owners. All specifications subject to change at any time. LU111914