

Date:	_Type:
Firm Name:	
Project:	

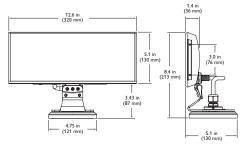
ColorBlast 12

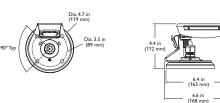
10° clear lens

The original exterior LED wash fixture with intelligent color light

High-performance ColorBlast 12 LED fixtures generate rich, saturated colors and colorchanging effects for a range of wall-washing and floodlighting applications. Designed with the needs of lighting designers, architects, and retail window directors in mind, ColorBlast 12 can be used in both indoor and outdoor installations. High-intensity LEDs produce superior light output of up to 1207 lumens. ColorBlast 12 also offers full pan and tilt rotation, flexible mounting options, two beam angles, and superior control through Philips or third-party controllers.

- Two beam patterns A frosted glass lens (22° beam angle) produces a soft-edge beam, while a clear glass lens (10° beam angle) affords extended light projection.
- Outdoor rated Fully sealed for maximum fixture life and IP66-rated for outdoor applications, ColorBlast 12 fixtures meet or exceed specifications for use in wet locations. Rugged, die-cast aluminum housing is available in white or black powder-coated finish.
- Flexible mounting options The versatile fixture canopy base can be mounted to a junction box or directly to a wall, ceiling, or floor. A liquid-tight cable fitting seals the canopy opening for use in damp or wet environments.
- Versatile light positioning The locking canopy base offers friction-free rotation of up to 350°, and 110° fixture tilting lets installers quickly aim the fixture without special tools.
- Unified power and data cable Each
 ColorBlast 12 fixture comes with a 60 ft
 (18.3 m) unified power and data cable to
 minimize wiring. ColorBlast 6 is intended
 for use with PDS-150e and PDS-60 24V
 power / data supplies.





- Industry-leading controls ColorBlast 12 fixtures work seamlessly with the complete line of Philips Color Kinetics controllers, including iPlayer 3 Light System Manager, and ColorDial Pro, as well as third-party controllers.
- Additional options for controlling and dispersing light — Designed specifically for the family of ColorBlast fixtures by City Theatrical, Inc., accessories include top hats, half top hats, egg crate louvers, barndoors, and horizontal and vertical spread lenses.

For detailed product information, please refer to the ColorBlast 6 / ColorBlast 12 Product Guide at www.philipscolorkinetics.com/ls/colorblast12/



Specifications

Due to continuous improvements and innovations, specifications may change without notice.

Item	Specification	Details
	Beam Angle	10°
	Lumens*	1207
Output	LED Channels	Red / Green / Blue
	Mixing Distance	6 in (152 mm) to uniform light
	Lumen Maintenance†	50,000+ hours L ₅₀ @ 50° C (full output)
Electrical	Input Voltage	24 VDC via PDS-150e or PDS-60
Electrical	Power Consumption	50 W maximum at full output, steady state
Control	Interface	PDS-150e 24V (DMX / Ethernet) PDS-60 24V (Pre-programmed or DMX / Ethernet)
	Control System	Philips full range of controllers, including Light System Manager, iPlayer 3, and ColorDial Pro, or third-party controllers
	Dimensions (Height x Width x Depth)	$8.4 \times 12.6 \times 5.1$ in (213 × 320 × 130 mm)
	Weight	4.2 lb (1.9 kg)
	Housing	Die-cast aluminium, black or white powder-coated finish
	Lens	Clear glass
Physical	Fixture Connections	60 ft (18.3 m) unified power / data cable
	Temperature Ranges	-40° - 122° F (-40° - 50° C) Operating -4° - 122° F (-20° - 50° C) Startup -40° - 176° F (-40° - 80° C) Storage
	Humidity	0 – 95%, non-condensing
	Maximum Fixtures Per Power / Data Supply	PDS-150e 24V: 3 PDS-60 24V: 1
Certification	Certification	UL / cUL, FCC Class A, CE, PSE, C-Tick, SAA, CQC
and Safety	Environment	Dry / Damp / Wet Location, IP66
4. •	1:	170.00

temperatures specified. Lumen maintenance calculations are based on lifetime prediction graphs supplied by LED source manufacturers. Calculations for white-light LED fixtures are based on measurements that comply with IES LM-80-08 testing procedures. Refer to www.philipscolorkinetics.com/support/appnotes/

[†] L₅₀ = 50% lumen maintenance (when light output drops below 50% of initial output). Ambient luminaire













Im-80-08.pdf for more information.

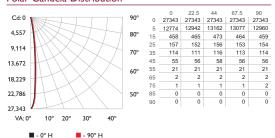
Fixtures and Power / Data Supplies

Item	Туре		Item Number	Philips 12NC
ColorBlast 12	White	22° beam angle	116-000025-00	910503700589
	vvnite	10° beam angle	116-000025-02	910503700591
	Disale	22° beam angle	116-000025-01	910503700590
	Black	10° beam angle	116-000025-03	910503700592
PDS-150e 24V	DMX / Ethernet		109-000008-01	910503700092
PDS-60 24V Pre-progr DMX / Et	rammed	109-000017-00	910503700096	
	hernet	109-000017-03	910503700097	

Use Item Number when ordering in North America.

Photometrics 10° clear lens

Polar Candela Distribution



Illuminance at Distance

	Center Beam fc	Beam Width	
4.0 ft	1708 fc	0.7 ft 0.7 ft	
8.0 ft	427 fc	1.3 ft 1.4 ft	
12.0 ft	190 fc	2.0 ft 2.0 ft	
16.0 ft	107 fc	2.7 ft 2.7 ft	
20.0 ft	68 fc	3.4 ft 3.4 ft	
24.0 ft	47 fc	4.0 ft 4.1 ft	

24.010	
165 ft (50.3 m) 1 fc maximum distance	Vert. Spread: 9.6° Horiz. Spread: 9.7°

	LED	Lumens	Efficacy
For lux multiply fc by 10.7	RGB	1207	16.9

Accessories

* Intended for use with Blast fixtures with 10° clear lens

Item	Туре	Item Number	Philips 12NC	
Accessory Holders	White	120-000003-03	910503702839	
	Black	120-000003-04	910503702840	
Half Top Hats	White	120-000009-03	910503702847	
	Black	120-000009-04	910503702848	
Top Hats	White	120-000005-03	910503702843	
	Black	120-000005-04	910503702844	
Egg Crate Louvers	White	120-000015-03	910503702851	
	Black	120-000015-04	910503702852	
Barndoors	White	120-000019-03	910503702855	
	Black	120-000019-04	910503702856	
Horizontal Glass Spread Lens*	36° (ribs out) 50° (ribs in)	120-000025-00	910503703897	
Horizontal / Vertical Glass Spread Lens*	40°	120-000025-01	910503703898	

Use Item Number when ordering in North America.



Philips Color Kinetics 3 Burlington Woods Drive Burlington, Massachusetts 01803 USA Tel 888.385.5742 Tel 617.423.9999 Fax 617.423.9998 www.philipscolorkinetics.com

Copyright © 2009 – 2012 Philips Solid-State Lighting Solutions, Inc. All rights reserved. Chromacore, Chromasic, CK, the CK logo, Color Kinetics, the Color Kinetics logo, ColorBlast, ColorBlaze, ColorBurst, eW Fuse, ColorGraze, ColorPlay, ColorReach, W Reach, eW Reach, DIMand, EssentialWhite, eW, iColor, iColor Cove, IntelliWhite, iW, iPlayer, Optibin, and Powercore are either registered trademarks or trademarks of Philips Solid-State Lighting Solutions, Inc. in the United States and / or other countries. All other brand or product names are trademarks or registered trademarks of their respective owners. Due to continuous improvements and innovations, specifications may change without notice.

DAS-000034-01 R04 07-12

^{*} Lumen measurement complies with IES LM-79-08