# **Panasonic**

55-inch class **TH-55LFV50**55-inch class **TH-55LFV5**47-inch class **TH-47LFV5** 



# With 3 models available, you can choose the one that meets your needs.

The high-brightness model displays easy-to-see images even in bright places, such as airports and shopping malls.









This model suppresses ambient light reflection and reduces glare to make text and information easy to see.



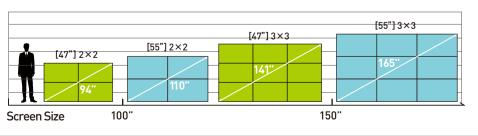




The super-narrow bezel of the LFV5 reduces the joint width when installed in a video wall configuration, providing a nearly seamless display. And the glare reducing panel makes the screen easy to see, ideal for use in control rooms for traffic or logistics management where highly detailed information is displayed.

#### Video Wall Sizes to Match the Installation Location

This newly released 47-inch model lets you choose the video wall size to match your installation conditions.



### The tough demands for multi-screen use.

#### High Reliability Enables Continuous 24-Hour Operation

The use of a highly durable panel and electronic components allows continuous 24-hour operation, ideal for installation in public places, surveillance stations, etc. A built-in cooling fan automatically operates (when set to Auto) depending on the temperature. This prevents overheating in the upper screens of a multi-screen installation, which are easily subject to heating.

\* In case of long time, the moving image is recommended to be displayed. If you display a still picture for an extended period, the image retention might remain on the screen. However, image retention can gradually disappear by displaying a moving images.



#### Slim Even with the Optional Cover Frame Attached

Attaching the cover frame to the unit provides even stronger protection against impacts. The screw holes for attaching the frame cannot be seen, so they do not adversely affect the beauty of the display.



Cover Frame Kit (Option)
TY-CF47VW5 (For 47-inch Model)
TY-CF55VW50 (For 55-inch Model)



#### Support to Installation in a Multi-Screen System

#### **Pre-Calibration**

Colors are pre-calibrated prior to factory shipment, to minimize color differences between displays for multi-screen use. This makes it possible to create single images without any visible differences from display to display\*.

#### **User Memory Function (LFV5 only)**


The user can store color adjusted data in the main unit memory. By simply retrieving the stored data, the unit can be re-installed without bothersome calibration\*.

<sup>\*</sup> There are cases, however, when the visual adjustments are needed once the video wall installed.

### The LED backlight offers both low power consumption and high contrast.

#### Direct-lit LED Backlight Used

The black reproduction is maintained in dark areas while bright areas are displayed more brightly to achieve a high level of contrast.










Because the backlight is lit even for dark scenes, the screen images are bright overall, causing blocked shadows

The partial control of the LED backlight reproduces both robust blacks for night sky scenes and the shadows around buildings, and high brightness for a brightly shining moon

### Super Narrow Bezel with 4.9-mm (0.19") Thinness

The super-narrow bezel results in joints that are only 4.9 mm (0.19") wide for video wall installations. Even in large-screen configurations, the screen borders can barely be seen, so images are powerful and natural.

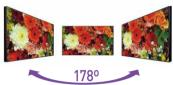


\* The 55-inch models are 5.3 mm (2.1") wide.

#### A wide viewing angle with the IPS Panel

No information is lost when viewed from right or left angles, and images are clear and easy to see.





#### Reduce reflection of external light, Anti-Glare (AG) treatment Panel

(LFV5 Series Only)

The AG layer scatters light reflected from the sun or illumination to reduce glare. This provides greater visibility. It is ideal for use in surveillance stations and public facilities.





#### Multi-Screen System Dynamically Displays Images in Large Spaces

The Multi-Display function enlarges images up to five times their original size, both vertically and horizontally. It enlarges images by the same zoom ratio in both vertical and horizontal directions, such as 2x2, 3x3, 4x4 and 5x5, or by different ratios in order to effectively use vertically or horizontally elongated spaces. Display versatility can be further enhanced by freely selecting the zoom ratio to match the installation space.



- Images can be enlarged in 24 different ways.
- A mounting bracket compliant with VESA standards is
- required for wall mounting. Some degradation occurs
- when images are enlarged. Provide an appropriate air-conditioned environment because the ambient temperature varies depending on the installation condition and location.

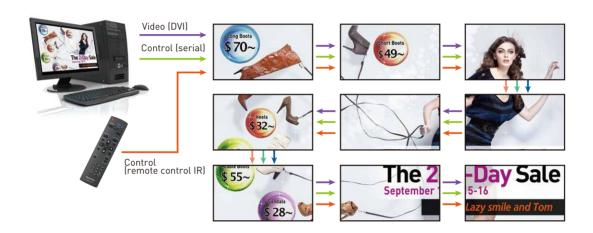
# Enhance the ability for suitable multi-screen signage installation

# Video Signals for Up to 10 Displays, and Control Signals for Up to 25 Displays Can Be Connected by Daisy Chain Connection

The terminal board for the LFV Series is equipped with DVI-I and serial output terminals. DVI video signals for up to 10 displays, and serial signals for up to 25 displays can be transmitted by a daisy chain connection. This enables a

multi-screen system to be configured using only displays and video sources, with no need for a video splitter or other device. Using an optional Remote Control Kit, up to 25 displays can be operated by a single remote control.

\* To operate a single display within a multi-screen system, an ID number must be set with the remote control.



#### Turnkey Solution for Multi-window Presentations

The ET-MWP100G Panasonic Multi-Window Processor (option) makes it possible to quickly and efficiently combine multiple displays and projectors into a video wall or a multi vision system. The ET-MWP100G can be used to build a wide range of creative, impressive images that were never before possible, including video walls, digital signage, TV studio displays, and live stage screens.

#### **Major Features**

- •Single or multiple output layouts and multiple canvases
- $\bullet \mbox{Simultaneous}$  use of multiple layouts and canvases
- •One or more windows (PinPs) on each canvas with 360° rotation of each window
- •16 interface board slots
- •Low power consumption of max 160 W\* with 16 interface boards mounted
- •Bezel area adjustment capable for flat panel displays



#### Multi-Window Processor ET-MWP100G (Option)

\*When using a single power supply unit. The power consumption becomes180 W when the optional ET-RPS100G power supply unit is added.

#### **Output Pattern Example**

■ Multiple picture in picture



Four displays

	<u>' '                                  </u>		
Display	Display		
Display	Display		

Free layout for different display device



Projector and displays

Projector	Display
Frojector	Display

#### ■ Product specification

Model No.	TH-55LFV50	TH-55LFV5	TH-47LFV5		
DISPLAY			1		
Screen Size (Diagonal)	55-inch (1,387 mm)		47-inch (1,192 mm)		
Aspect Ratio	16:9				
Panel Type	IPS / DIRECT LED				
Number of Pixels (H x V)					
Brightness	800 cd/m <sup>2</sup>	500 cd/m <sup>2</sup>	500 cd/m <sup>2</sup>		
Contrast Ratio	1,400 : 1				
Dynamic Contrast					
Response Time	10 ms (G to G)		12 ms (G to G)		
Viewing Angle (Horizontal/Vertical)	178°/178°				
CONNECTION TERMINAL					
VIDEO In	BNC x 1 (Shared with Component-Y)				
Audio In (L/R)	Pin Jack x 1 set (Side) (Shared with Component In)				
HDMI In	HDMI Type A x 1				
Component In	BNC x 1 set				
Audio In (L/R)	Pin Jack x 1 set (Side) (Shared with VIDEO In)				
DVI-D In	DVI-D 24-pin x 1				
Audio In (L/R)	Stereo Mini Jack (M3) x 1 (Shared with PC In)				
PC In	Mini D-Sub 15-pin x1 (Female)				
Audio In (L/R)	Stereo Mini Jack (M3) x 1 (Shared with DVI-D In)				
DVI-I Out	DVI-I 29-pin x 1				
Audio Out (L/R)	Pin Jack x 1 set				
CONTROL		_	_		
Serial In/Out	D-Sub 9-pin x 1/D-Sub 9-pin x 1, RS-232C Compatible				
LAN	RJ45 x 1 (Web Browser Control Only)				
IR Transmitter In/Out	IR x 1/x 1				
AUDIO					
Speaker Out	8Ω, 20 W [10 W + 10W]				
ELECTRICAL					
Power Requirements	110-127 V AC, 50 Hz/60 Hz (U model)/220-240 V AC, 50/60 Hz, (W model)				
Power Consumption	320 W	220 W	160 W		
Stand-by Condition		Approx. 0.5 W			
MECHANICAL					
Dimensions (W x H x D)	1,216 x 687 x 122 mm (47.9" x 27.1" x 4.8")		1,045 x 590 x 109 mm (41.2" x 23.3" x 4.3"		
Bezel Width	3.4 mm (0.14") [Left/Top], 1.9 mm (0.08") [Right/Bottom]		3.2 mm (0.12") [Left/Top], 1.7 mm (0.07") [Right/Botto		
Weight	Approx. 36.0 kg (79.3 lbs)		Approx. 25.0 kg (55.1 lbs)		
ENVIRONMENTAL					
0 11 5 1	Temperature: 0 °C to 40 °C (32 °F to 104 °F)				
Operating Environment	Humidity: 10% to 90% (Non condensation)				

## **Panasonic**

Weights and dimensions shown are approximate. Specifications and appearance are subject to change without notice. Product availability differs depending on region and country. This product may be subject to export control regulations. HDMI, the HDMI logo, and High-Definition Multimedia Interface are trademarks or registered trademarks of HDMI Licensing LLC in the United States and other countries. All other trademarks are the property of their respective trademark owners. Images on screen are simulated. © 2014 Panasonic Corporation. All rights reserved



For more information about Panasonic Professional Display, please visit:

Professional Display Global Website: **panasonic.net/prodisplays** YouTube: **www.youtube.com/PanasonicProDisplay** 

All information included here is valid as of February 2014.