CM82-EZ

In-Ceiling Speaker

Technical Information for System Engineers





Specifications: CM82-EZ

Tile bridge included

Specifications: CW62-EZ	Tile bridge include		
System Type	8-inch coax, in-ceiling, sealed (64-watt transformer for		
	25/70.7/100-volt or 16-ohm direct)		
Impedance (nominal) 1	16 ohm		
Sensitivity dB @ 2.83 V/1 m	86 dB		
Sensitivity dB @ 1 W/1 m ²	89 dB		
Frequency Response (- 3 dB) ³	92 Hz - 18 kHz		
Frequency Response (-10 dB) ³	65 Hz - 22 kHz		
Max. Program Power 4	128 W		
Max. Continuous Power RMS ⁵	64 W		
Max. Power SPL @ 1 m ⁶	107 dB		
Coverage Angle (-6 dB @ 2 kHz)	105°		
Coverage Angle (-6 dB @ 10 kHz)	40°		
Coverage Angle (averaged 2-10	95°		
kHz)			
Directivity Factor (Q)	5.4 (averaged 100 Hz - 10 kHz) ; 7.2 (2 kHz)		
Directivity Index (DI)	5.5 dB (averaged 100 Hz - 10 kHz) ; 8.6 dB (2 kHz)		
Tap Selector	Six-position rotary switch with 16 ohm direct		
Transducer - Low-Frequency Driver			
Transducer - High Frequency Driver			
Low-Frequency Voice Coil	25.4 mm (1.00 in.)		
Crossover Frequency	3.0 kHz		
Network Type: Low Pass	6 dB per octave, 1st order		
Network Type: High Pass	6 dB per octave, 1st order		
Enclosure Material	Drawn steel backcan with ABS baffle		
Grille	Steel with painted finish		
Inputs	18-gauge hard wired leads		
Colors	Black or white		
Backcan Diameter	245.6 mm (9.67 in.)		
Backcan Height	146.1 mm (5.75 in.)		
Visible Diameter	298.5 mm (11.75 in.)		
Visible Height	8.6 mm (0.34 in.)		
Mounting Hole Diameter	266.7 mm (10.50 in.)		
Min – Max Ceiling Thickness	0.9 mm (0.04 in.) – 40.6 mm (1.60 in.)		
Weight	4.1 kg (9.0 lbs.)		
Shipping Weight	4.5 kg (10.0 lbs.)		
Included accessories	Tile bridge, UL-listed flex conduit clamp, paint shield,		
	cutout template, two wire nuts		
Optional accessories	Pre-construction bracket (AC-CMEZ6/8-PCB), junction box		
5 p. 13. 14. 140000001100	(AC-CM-EZ-JBOX)		
Packaging	One per box		
Regulatory - UL	UL 1480 and 2043 approved		
Regulatory - CE	Approved		
Nogulatory - OL	ripprovod		

1 Impedance listed per IEC 60268-5

- ² 1 W 1 m sensitivity determined using nominal impedance
- ³ Frequency response measured in half or full space as dictated by speaker mounting configuration
- 4 Max program power is 3 dB above max continuous power
- 5 Continuous power rating, EIA-426-B test
- 5 Max output based on max continuous power
- 6 Max useable SPL based on testing by NWAA Labs

Transformer Taps

70.7 V	Output	100 V	Output	25 V	Output
64 W	107.0 dB	64 W	107.0 dB	8 W	98.0 dB
	104.0 dB			4 W	95.0 dB
16 W	101.0 dB	16 W	101.0 dB	2 W	92.0 dB
	98.0 dB				
4 W	95.0 dB			0.5 W	86.0 dB

Key Features

- One 203 mm (8.0 in.) polypropylene woofer with butyl rubber surround and one 25.4 mm (1.0 in.) silk tweeter.
- Reduced amplification costs and maximum efficiency 89.0 dB sensitivity, 16 ohm impedance and a sealed enclosure.
- Superior voice intelligibility with an average coverage angle of 95° (independently verified, 2 10 kHz).
- Easy-access six-position tap switch for 25/70.7/100-volt and 16-ohm settings allows for easy ordering, stocking and installation.
- Incorporates a painted steel grille with rust inhibitor for lasting durability.
- UL 1480 and 2043, cUL, CE (EMC Directive 89/366/EEC, EN55020, EN55013) approved.
- Adaptable to ceiling thicknesses ranging from 0.9 mm (0.04 in.) to 40.6 mm (1.60 in).
- Included accessories: tile bridge, UL-listed 0.5-inch conduit clamp, paint shield and two wire nuts.
- Optional accessories: color-coded (green) pre-construction bracket (AC-CMEZ6/8-PCB) and junction box (AC-CM-EZ-IBOX).
- High-quality black or white painted finish. Custom colors available.

Description

The CM82-EZ is an 8-inch, coaxial, two-way, blind-mount, in-ceiling speaker which delivers true high efficiency and performance across the operating bandwidth. By incorporating an 8-inch polypropylene driver with a butyl rubber surround in a sealed drawn steel backcan, this speaker delivers maximum frequency response (65 Hz – 22 kHz, - 10 dB) in an integrated enclosure design.

Mounting hardware is included and features a constant-tension, fixed-wing mounting system with a 21-gauge "full-metal" steel tile bridge ensuring rapid and secure installation in any sheetrock or drop-tile application. For easy ordering, stocking and installation, this series includes a color-coded (green) tile bridge, optional pre-construction bracket, and six-position tap switch for 25-, 70.7- and 100-volt applications with voice-coil-direct position.

CM82-EZ | In-Ceiling Speaker Technical Information for System Engineers



Applications

Developed specifically for paging and background music applications where cost, quality and fit are paramount, the CM82-EZ is ideal for hotels, education, healthcare, retail stores, restaurants, airports, churches or boardrooms. Indeed, the entire CM-EZ series is engineered for installations where speech intelligibility, high-efficiency and rapid installation are critical attributes. For applications requiring additional bass response, SoundTube's CM1001d-T subwoofer provides true low-end response down to 41

Patented SoundTube **Technologies**

SoundTube Entertainment and the MSE Audio Group constantly develop new technologies which enhance audio product performance. SoundTube Entertainment innovations are protected by multiple U.S. and international patents, which explicitly cover SoundTube dome, enclosure and dispersion technologies. The MSE Audio Group actively defends its patents in order to protect SoundTube resellers and end-users.

Technical Data and **Specification Tools**

Technical Data

SoundTube Entertainment strives to provide complete and effective technical information and data to dealers, engineers and designers. All data are available from SoundTube Entertainment or at www.soundtube.com.

Technical data and downloads include:

EASE™ data – 3-D polar plots.

EASE™ Address – 2-D modeling for distributed systems

Autodesk® Revit® software

Tech Sheets - Technical information and architectural specs for system engineers

SoundTubeSPECTM - Proprietary speaker placement software

Independent Data **Acquisition & Verification**

All data for SoundTube speakers are independently collected from and verified by NWAA Labs (www.nwaalabs. com) using their proprietary MACH testing system. All data are collected and analyzed according to ASTM, ISO and AES standards using EASERA, TEF and MLSSA. Full balloon data including both phase and magnitude is compiled into a variety of formats including EASE 4.x, GLL and CLF.

Architectural Specifications

The loudspeaker shall consist of one 203 mm (8 in.) low-frequency transducer and one 25.4 mm (1.0 in.) highfrequency transducer with a frequency dividing network installed in a sealed enclosure. The low-frequency voice coil diameter shall be 25.4 mm (1.0 in.). The low-frequency transducer shall have polypropylene cone material with a butyl rubber surround. The high-frequency transducer shall be constructed of silk material using a balanced-dome configuration.

Performance specifications of a typical production unit shall be as follows: Usable frequency range shall extend from 65 Hz - 22 kHz, (-10 dB). The loudspeaker shall be available with selectable 25-, 70.7-, 100-volt and 16 ohm/voice-coil-direct tap switch. The frequency dividing network shall have a crossover frequency of 3.0 kHz. Rated power capacity of the components and network shall be at least 64 watts continuous RMS and conform to EIA-426-B testing. Maximum continuous output at 1 meter shall be at least 107.0 dB.

The backcan shall be constructed of galvanized steel with an ABS plastic baffle. The grille shall be constructed of painted steel treated with a rustinhibiting paint adhesive. Shipped complete with UL-listed flex conduit clamp, color-coded tile bridge (to match colorcoded backcan label), grille, wire nuts, cut-out template and paint shield, the integrated CM82-EZ in-ceiling speaker

is engineered for high performance and rapid installation in plenum spaces. The CM82-EZ incorporates a secondary attachment point for added security and meeting code where required.

Installation for the CM82-EZ shall be by two-screw, blind-mount, constant-tension, fixed-wing assembly and shall attach to ceiling thicknesses ranging from 0.9 mm (0.04 in.) to 40.6 mm (1.60 in.). The external wiring shall be hardwired using wire nuts accepting up to three 18-gauge wires.

The CM82-EZ is factory preset to the 64-watt setting in the 70.7-volt operating mode, with a tap switch located on the front baffle. The system shall be the SoundTube CM82-EZ for both lowand high-impedance applications.

SoundTube Entertainment

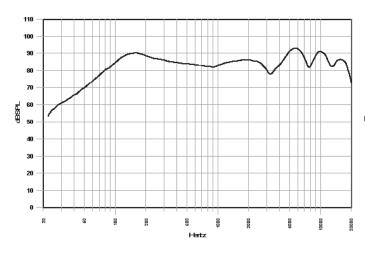
6430 Business Park Loop Road Park City, Utah 84098 Phone 435.647.9555 435.647.9666 Toll Free 800.647.TUBE www.soundtube.com

All SoundTube products come with a 5-year limited warranty.

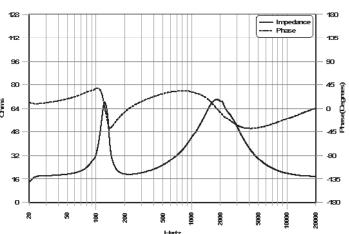


Graphs and Plots

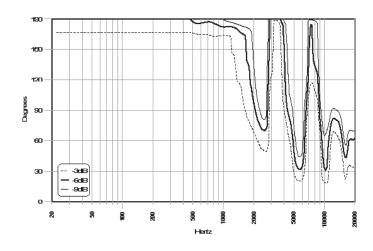
Frequency Response



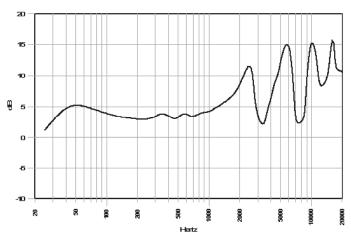
Phase/Impedance Reponse



Vertical Beamwidth

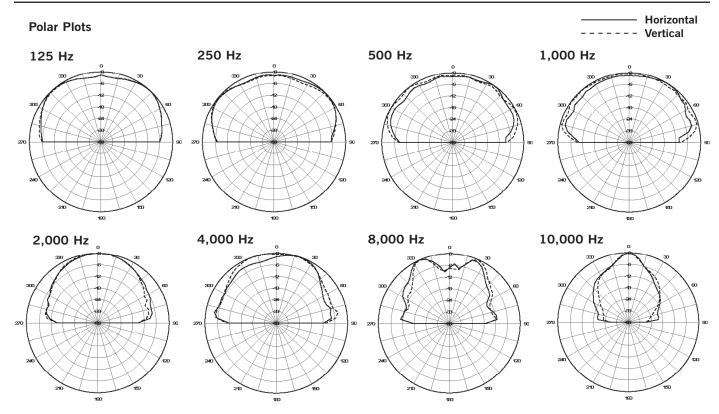


Directivity Index (DI)

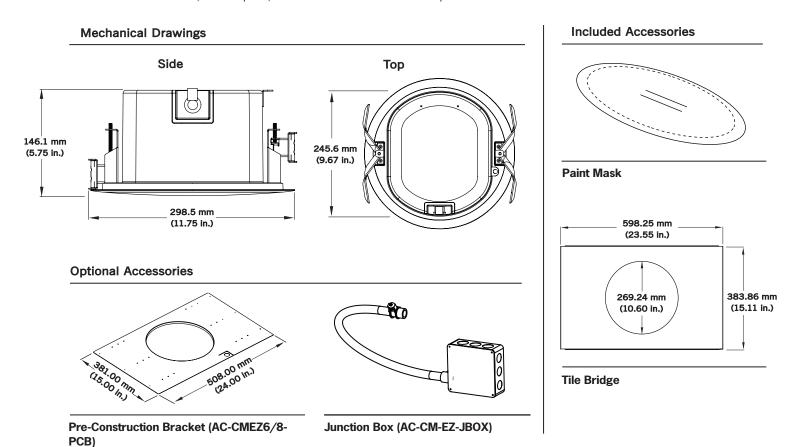


CM82-EZ | In-Ceiling Speaker Technical Information for System Engineers





Technical data, EASE™ plots, SoundTubeSPEC™ software and product downloads available at www.soundtube.com



SoundTube Entertainment manufactures a complete line of speakers for: