





#### **Description**

The SSE 15 is designed for professional permanent installations where cabinets must be flown in order to cover as much area as possible. The SSE 15 is designed for arraying on stage, churches auditoriums or theme parks. The horn has a coverage pattern of 90° in the horizontal axis and 40° in the vertical axis. The highs are generated using the highly acclaimed Peavey 14XT titanium compression driver. The Sound Guard IV tweeter protection network is built in for driver protection. The low end is produced using the Peavey Scorpion Pro 1500+ 15" woofer with 2.5' (64 mm) voice coil. Connections are made using a four-pin Neutrik® Speakon® or a paralleled two-position terminal block for additional cabinets. The SSE 15 incorporates flying points on the top and bottom for the utilization of the Peavey VersaMount 70 mounting bracket.

The SSE 15 is constructed with a special grade of high density 13 mm birch plywood and covered with a durable acrylic polyurethane. This finish makes the enclosure presentable in any application. The SSE 15 is available in black, white or a

natural wood finish for staining or painting. The SSE 15 is engineered for public address and a wide range of musical applications.

#### **Features:**

- Two-way sound reinforcement enclosure
- Designed for permanent install
- Full-range, wide-band production from 74 Hz to 17 kHz
- Available in three finishes: black, white or natural
- Peavey Scorpion® Pro 1500+ 15" woofer with 2.5" (64 mm) voice coil
- Peavey 14XT™ titanium diaphragm compression driver
- Sound Guard™ IV tweeter protection network
- Seven flying points (six 3/8" for suspension and one 1/4" for angle adjustment)

- Mounting point for VersaMount™
   70 bracket
- 13 mm birch plywood construction

# Frequency response, 1 meter on-axis, swept-sine in anechoic environment:

74 Hz to 17 kHz (±3 dB)

Usable low frequency limit (-10 dB point):

54 Hz

#### Power handling:

Full range: 500 Watts program 1,000 Watts peak

# Sound pressure level, 1 Watt, 1 meter in anechoic environment:

Full range: 98 dB SPL (2.83 V input)





## Maximum sound pressure level (1 meter):

Full range: 122 dB SPL continuous 128 dB SPL peak

# Radiation angle measured at -6 dB point of polar response:

500 Hz to 1.6 kHz: Horiz. 90° ± 20° Vert. 95° ± 30° 1.6 kHz to 5 kHz: Horiz. 70° ± 20° Vert. 60° ± 35° 5 kHz to 16 kHz: Horiz. 90° ± 15° Vert. 40° ± 10°

### Directivity factor, Q (Mean):

10.86 ± 6.7

### Directivity index, Di (Mean):

9.57 dB ± 2.6 dB

#### Transducer complement:

Low frequency section:
Peavey Scorpion® Pro 1500+ woofer
with 2.5" (64 mm) voice coil
High frequency section:
Peavey 14XT™ titanium diaphragm
compression driver on a 90° x 40°
constant directivity horn

#### Box tuning frequency:

Low frequency section: 74 Hz

#### **Harmonic distortion:**

1% rated power Second harmonic: 100 Hz: 2.81% 1 kHz: 0.13% Third harmonic: 1.0% 100 Hz: 1 kHz: 0.18% 10% rated power Second harmonic: 100 Hz: 8.91% 1 kHz: 0.56% Third harmonic: 100 Hz: 5.62% 1 kHz: 0.32%

# Electro-acoustic crossover frequency (internal passive):

2.8 kHz

#### Impedance (Z):

Full range: Nominal:  $8 \Omega$  Minimum:  $5.4 \Omega$ 

### **Input Connection:**

One (1) four-pin Neutrik® Speakon® in parallel with one (1) two-position terminal strip

#### **Enclosure materials and finish:**

Trapezoidal, dado-joined 13 mm birch

finished with a textured acrylic polyurethane. Also includes a full-length metal grille covered with acoustical grade grille cloth. Available in black, white or natural finishes.

### **Mounting provisions:**

(6) 3/8"-16 threaded mounting suspension points (three each top and one each side and back). Use only forged shoulder machinery eye bolt, Mil Spec MIL51937-3.

(1) 1/4"-20 threaded mounting point on back bottom for angle adjustments.

(4) 1/4"-20 threaded mounting points on bottom to accommodate use of Versamount™ 70 adjustable mounting bracket.

DO NOT suspend this unit upside down using VersaMount™ system.

#### Dimensions (H x W x D):

Front:
27" x 18" x 17.75"
686 mm x 467 mm x 451 mm
Rear:
27" x 12.14" x 17.75"
686 mm x 308 mm x 451 mm

#### **Net Weight:**

46 lbs. (20.9 kg)

#### Frequency response

This measurement is useful in determining how accurately a given unit reproduces an input signal. The frequency response of the SSE 15 is measured at a distance of 1 meter using a 1 Watt (into the nominal impedance) swept-sine input signal. As shown in figure 1, the selected drivers in the SSE 15 combine to give a smooth frequency response from 74 Hz to 17 kHz.

#### Directivity

Beamwidth is derived from the -6 dB points from the polar plots (see figure 3) which are measured in a whole-space anechoic environment. Q and Directivity Index are plotted for the on-axis measurement position. These are specifications that provide a reference to the coverage characteristics of the unit. These parameters provide insight for proper placement and installation in the chosen environment. The blending of the components of the SSE 15 exhibit a desirable beamwidth and directivity (figures 3 & 4) suitable for sound reinforcement applications.

#### Power handling

There are many different approaches to power handling ratings. Peavey rates this

loudspeaker system's power handling using a full-range form of the AES Standard 2-1984. Using audio band 20 Hz to 20 kHz pink noise with peaks of four times the RMS level, this strenuous test signal assures the user that every portion of this system can withstand today's high technology music. This rating is contingent upon having a minimum of 3 dB of amplifier headroom available.

#### **Harmonic distortion**

Second and third harmonic distortions vs. frequency are plotted in figures 5 & 6 for two power levels. Ten percent (10%) of rated input power and either one percent (1%) of rated input power or 1 Watt, whichever is greater. Distortion is read from the graph as the difference between the fundamental signal (frequency response) and the desired harmonic. As an example, a distortion curve that is down 40 dB from the fundamental is equivalent to 1% distortion.

#### Mounting

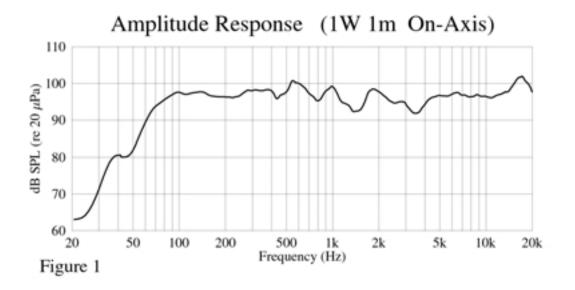
Caution: Before attempting to suspend or mount this speaker, consult a certified structural engineer. The speaker may fall due to improper installation, resulting in serious injury and property damage. DO NOT suspend or mount any other product or device from this enclosure. Maximum enclosure angle 45°. Use only Grade 5 hardware or better. All associated rigging is the responsibility of others.

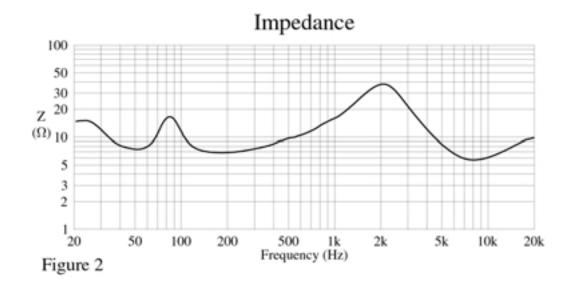
# Architectural and Engineering Specifications

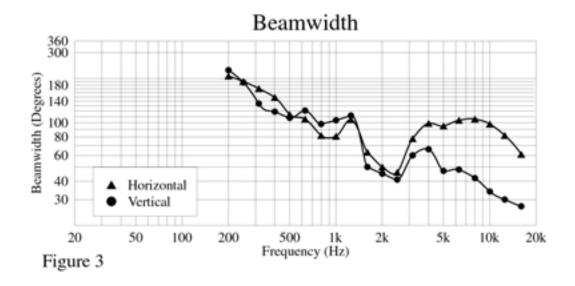
The loudspeaker system shall have an operating bandwidth of 74 Hz to 17 kHz. The nominal output level shall be 98 dB when measured at a distance of one meter with an input of one Watt. The nominal impedance shall be 8 Ohms. The maximum program power handling shall be 500 Watts with a peak power input of at least 1000 Watts and a minimum amplifier headroom of 3 dB. The nominal radiation geometry shall be 90° in the horizontal plane and 40° in the vertical plane. The outside dimensions shall be 27" high by 18" wide by 17.75" deep. The weight shall be 46 lbs. The loudspeaker system shall be a SSE 15 model.

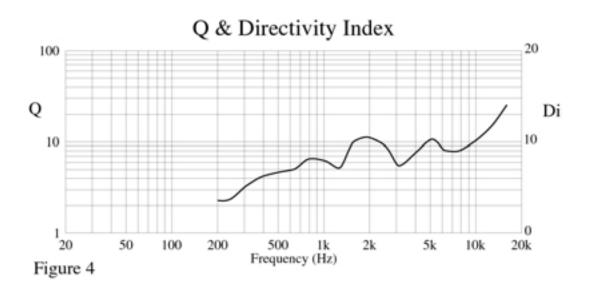
#### 3 + 2 YEAR LIMITED WARRANTY

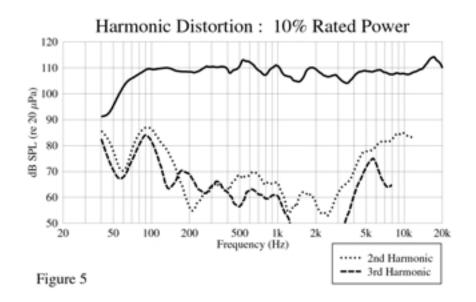
**NOTE:** For details, refer to the warranty statement. Copies of this statement may be obtained by contacting Peavey Electronics Corporation, P.O. Box 2898, Meridian, Mississippi 39301-2898.

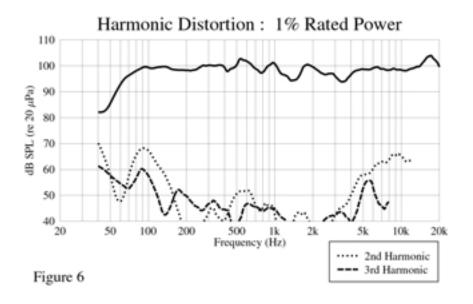






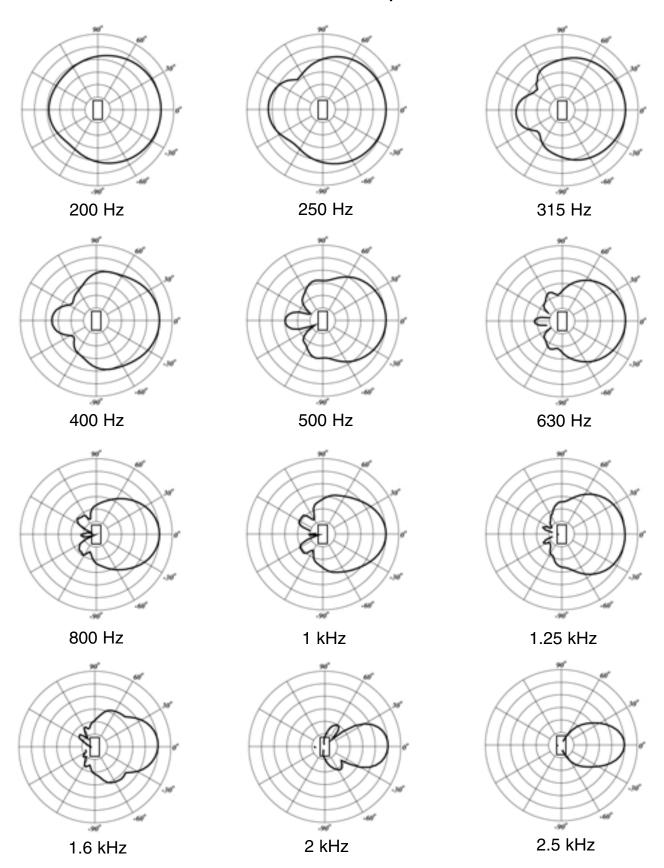




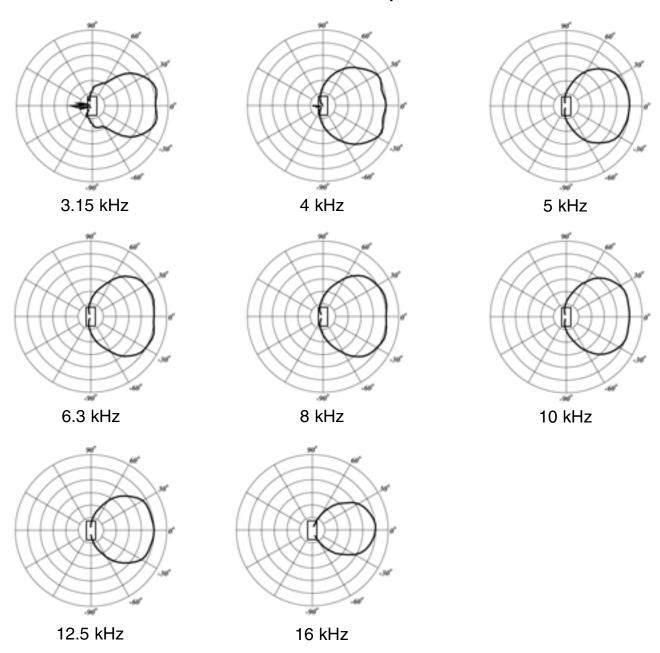




## Vertical Polar Patterns 6 dB per Division

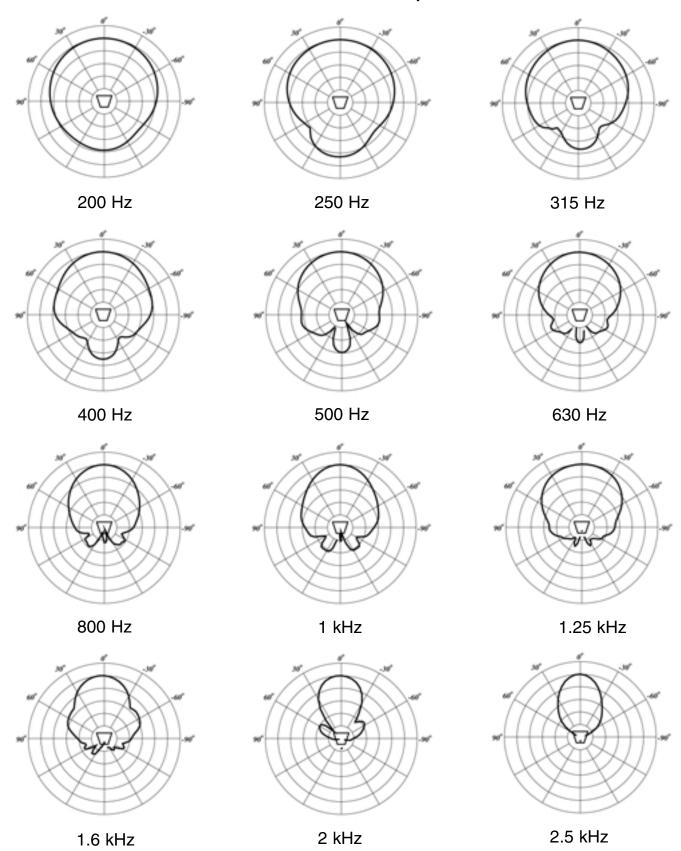


## Vertical Polar Patterns 6 dB per Division

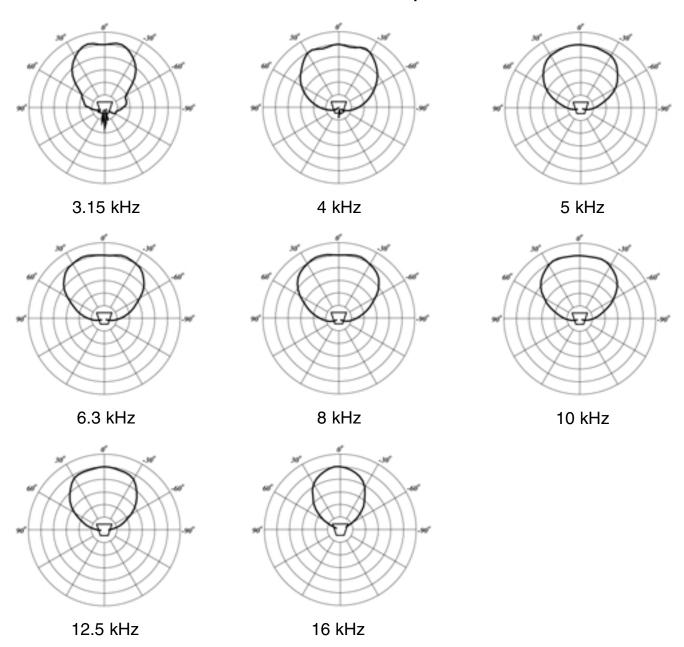


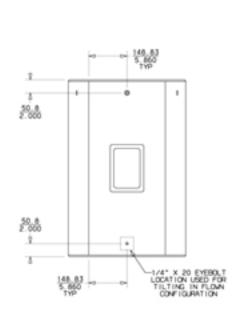



## Horizontal Polar Patterns 6 dB per Division

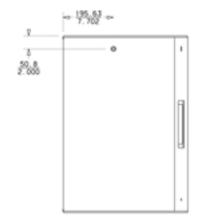


## Horizontal Polar Patterns 6 dB per Division









### **Input Plate**





## www.sanctuary-series.com

80305312