SONY



UHF Synthesized Wireless Microphone System

U, AU

U click: sony.com/proaudio

Superb Performance and Reliability in an Affordable Package



Since its introduction, the unique qualities of the Sony WL-800 Series UHF synthesized wireless microphone system have been proven in many different applications. It has been particularly successful in critical applications such as broadcasting and production, where its low noise, wide audio dynamic range, stable RF transmission and reception, and high reliability have been vital factors.

Sony has continually enhanced its WL-800 Series to fulfill the ever-increasing needs for wireless operations. Offering a broad range of choices, this family presents a solution to virtually any wireless microphone application from the very simple to the most sophisticated. Such applications include ENG and EFP location, conference and entertainment, TV studio production, theater, and live performance to name just a few. A variety of options are also made available so that systems are established to suit different operational needs.

The Sony WL-800 Series UHF synthesized wireless microphone system offers a perfect choice for all levels of operational and budgetary needs*.

*Sony WL-800 Series Wireless Microphone System and UWP Series Wireless Microphone System are not compatible.

Sony Wireless Microphone Common Features ——— 3	Tuners 10 • WRR-862A/862B	Optional Accessories ———14	Frequency Lists ——— 16 Feature Comparisons ——— 17
System Examples — 4	• WRR-8555 • WRR-861A/861B	 ECM-88 Series ECM-77 Series 	Specifications — 19
Transmitters ——6	• MB-8N • WRU-8N	ECM-66BC ECM-44 Series	Appendix <u>22</u>
 WRT-847A/847B WRT-807A/807B 	• MB-X6 • WRU-806A/806B	 ECM-166BC ECM-322BC 	Multi-channel Simultaneous Operation: Tuner and Camcorder Combinations
• WRT-8P • WRT-8B • WRT-822A/822B	Distributors and Antenna ——— 13	 BTA-801 DWA-01D CA-WR855 	Attaching to Camcorders
	• WD-850 • AN-820A	• A-8278-057-B • EC-1.5CF	
	• AN-OZUA	• DMX-P01	

Contents

PLL Synthesized System

Phase Locked Loop (PLL) frequency synthesized systems are employed both in transmitters and receivers, assuring carrier stability and providing easy access to multiple frequencies. These PLL controlled systems provide highly stable, selectable frequencies to be generated in increments of 125 kHz. Users may choose from 188 frequencies on USA type models, and 102 frequencies on AU models.

Space Diversity Reception System

A space diversity reception system is used to eliminate signal dropout. Dual antenna inputs and reception circuits incorporated in the diversity system receive signals over two different paths and select the stronger signal as the output. This switching operation is undetectable on the audio output of the receivers.

Pre-programmed Frequency Groups

Optimum combinations of calculated and practically tested intermodulation-free frequencies are stored in each receiver to make it easy to choose the correct frequencies for simultaneous multi-channel operation. These frequencies are arranged in groups, with each group preprogrammed to allow virtually interference free operation.

Advanced Filtering

The Sony wireless units all employ Helical, Ceramic and/or SAW (Surface Acoustic Wave) filters as appropriate. This offers stable reception and superb audio quality, and also enables the unique miniaturization seen in most of the Sony products.

Tone Squelch Circuitry

The wireless microphone transmitters also transmit a 32.768 kHz pilot-tone signal along with the audio signal. In the receivers, a squelch circuit is present, and the audio signal is only output when the tone signal has been correctly received.

This squelch function is designed to virtually prevent the output of unwanted signals or noise from other signal transmissions in the air, as well as the RF noise and popping noise that occur when the transmitter is power on or off.

Compander System for Wide Dynamic Range and Low Noise

A compander (compressor/expander) system is included for improved audio dynamic range and low noise and interference. The time constants for attack and release times are carefully chosen in the various transmitters to match the application, ensuring minimized noise level while providing smooth and superb audio quality.

Multiple Information on Easy-to-read LCD and LED

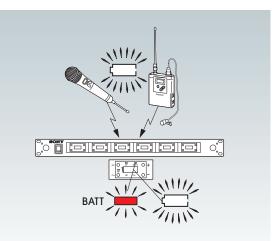
Most receivers and transmitters feature easy-to-read LCD panel and LED indicators, which provide extensive information on the operating conditions. Most receivers will display the RF-input level, audio-output status, current channel number and frequency, and battery status of the transmitter.

Most transmitters do in essence have the same information available in the receivers such as audio-input and RFoutput status, current channel number and frequency, input attenuation setting, and accumulated battery operating time.

Remote Battery Alarm on Receiver

For added assurance of continued operation, users can monitor the battery reserves of handheld, body pack and plug-on transmitters. Remaining battery life is indicated on both the transmitter and receiver, with additional indication approximate one hour* before the battery goes dead. On the receiver, the battery indicator on the LCD and LED displays also flash, helping to avoid the chance of battery failure at a critical moment.

*This may vary depending on the operational environment.

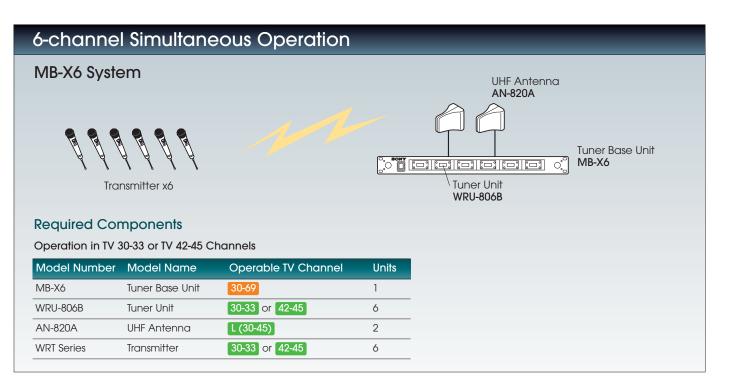


Consistent RF Power Output


A DC-DC convert circuit built into the power supply section of microphones/transmitters assures consistent output power over the life of the batteries.

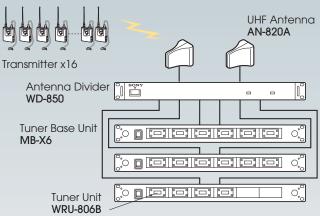
Channel Setting Back Up

Each unit has a convenient memory back up for storing operating frequencies. When the power switch is turned on, the previous channel setting is automatically recalled and displayed.



16-channel Simultaneous Operation





MB-8N* System UHF Antenna AN-820A Transmitter x16 Tuner Base Unit MB-8N

Tuner Unit WRU-8N

Required Components

Operation in TV 30-33 or TV 42-45 Channels

Model Number	Model Name	Operable TV Channel	Units
MB-8N	Tuner Base Unit	F (30-69)	4
WRU-8N	Tuner Unit	30-33 or 42-45	16
AN-820A	UHF Antenna	L (30-45)	2
WRT Series	Transmitter	30-33 or 42-45	16
	Transmitter N supports Channel 6		16

Channel 30-69 operation requires new MB-8N F model.

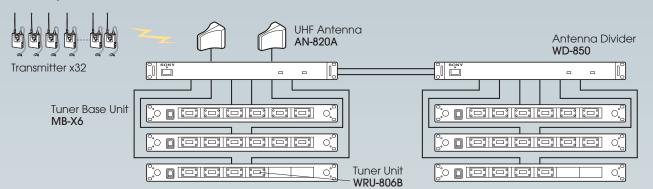
Required Components

Operation in TV 30-33 or TV 42-45 Channels

Model Number	Model Name	Operable TV Channel	Units
MB-X6	Tuner Base Unit	30-69	3
WRU-806B	Tuner Unit	30-33 or 42-45	16
AN-820A	UHF Antenna	L (30-45)	2
WRT Series	Transmitter	30-33 or 42-45	16
WD-850	Antenna Divider	F (30-69)	1

32-channel Simultaneous Operation

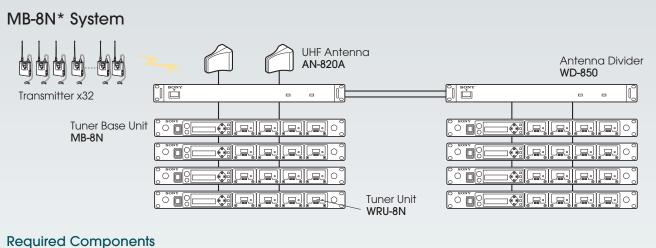
MB-X6 System



Required Components

Operation in TV 30-33 and TV 42-45 Channels

Model Number	Model Name	Operable TV Channel	Units
MB-X6	Tuner Base Unit	30-69	6
WRU-806B	Tuner Unit	30-33 and 42-45	32
AN-820A	UHF Antenna	L (30-45)	2
WRT Series	Transmitter	30-33 and 42-45	32
WD-850	Antenna Divider	F (30-69)	2




Operation in TV 30-33 and TV 42-45 Channels

Model Number	Model Name	Operable TV Channel	Units
MB-8N	Tuner Base Unit	F (30-69)	8
WRU-8N	Tuner Unit	30-33 and 42-45	32
AN-820A	UHF Antenna	L (30-45)	2
WRT Series	Transmitter	30-33 and 42-45	32
WD-850	Antenna Divider	F (30-69)	2

* Original MB-8N supports Channel 62-69 operation. Channel 30-69 operation requires new MB-8N F model.

Transmitters



WRT-847A/847B UHF Synthesized Transmitter Unit

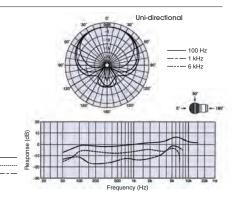
U30/32 U42/44 AU66

- Five optional microphone capsules are available, providing a choice of characteristics that suit a range of different applications. Microphone capsules are available individually. (One head is required for the WRT-847A/847B to function.)
- Audio compander time constant is switchable to suit different capsules
- Selectable RF output level: 10 mW for simultaneous multi-channel operation and 50 mW for long distance operation
- Audio gain and attenuation setting from +9 dB to -12 dB in 3 dB steps
- Lockable external power switch (ON/OFF)
- Two AA-size (LR6) alkaline batteries provide approximately eight hours of continuous operation


CU-F780 Capsule Unit



- Dynamic microphone capsule with super cardioid polar pattern
- Uses the same high quality edgewise winding CCAW voice coil that is employed in the acclaimed Sony F-780 wired microphone
- Designed for vocal applications including live music performance
- Frequency response: 50 Hz to 18 kHz
 Max. SPL: 142 dB SPL*
- Max. SPL: 142 dB SPL" (at audio gain -12 dB)
- Dimensions: ø 2 1/8 x 3 5/8 inches (ø 51 x 90 mm)
- Weight: 6.3 oz (180 g)
- * 0 dB SPL=2 x 10⁻⁵ Pa



CU-G780 Capsule Unit



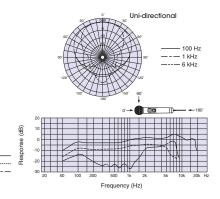
* 0 dB SPL=2 x 10-5 Pa



WRT-807A/807B UHF Synthesized Wireless Microphone U30/32 U42/44 AU66



- Uses the same dynamic microphone capsule that is employed in the F-780 professional wired microphone
- High quality sound for vocals powerful, crisp and clear
- Single AA-size (LR6) alkaline battery provides continuous operation for approximately five hours
- Lockable external power switch (ON/OFF)



WRT-8P UHF Synthesized Transmitter



- U30/32 U42/44
- Converts a wired microphone to a wireless microphone via an XLR-type connector
- Compact and lightweight metal body provides high durability and good balance with compatible microphones
- 250 mW high RF output power for stable long-distance transmission
- Selectable RF output power: 250 mW/50 mW
- +48 V power supply capability
- Switchable input level: MIC/LINE
- Attenuator function allows adjustment of the audio-input level
- A backlit LCD provides extensive information
- Optimized balance when combined with the F-112 dynamic microphone

WRT-8B UHF Synthesized Transmitter

U30/32 U42/44 AU66

- Ultra compact and lightweight: 140 g including batteries (not supplied)
- Selectable RF power output: 50 mW output for long-distance transmission or 10 mW output for multi-channel simultaneous operation
- Switchable input level (LINE or MIC level) and attenuator level control knob
- SMA-J type, removable antenna
- Approximately 13 hours of continuous operation with two AA-size alkaline (LR6) batteries at 10 mW output (not supplied)
- Accepts the output of professional lavalier microphones equipped with a Sony 4-pin connector (SMC9-4P)

WRT-822A/822B UHF Synthesized Transmitter U30/32 U42/44 AU66

- Approximately six* hours of continuous operation with two AA-size (LR6) alkaline batteries (not supplied)
- Compact, lightweight, magnesium alloy body
- 20** mW RF power output
- Accepts the output of professional lavalier microphones equipped with a Sony 4-pin connector (SMC9-4P)
- * In the case of the WRT-822B (USA type). The WRT-822A (AU type) offers approximately eight hours of continuous operation.
- ** In the case of the WRT-822B (USA type). The WRT-822A (AU type) offers 10 mW power output.



SON



WRR-862A/862B UHF Synthesized Dual Diversity Tuner U30/32 U42/44 AU66

- Receives two independent RF signals simultaneously on two separate channels
- Compact and lightweight: 14.1 oz (400 g) including batteries (not supplied)
- Two way powering: Internal battery operation or operation on external power from Sony camcorders via the supplied cable
- A red LED starts flashing approximately one* hour before the transmitter's battery is exhausted
- Two Sony 4-pin (SMC9-4S) audio output connectors are provided on the top panel
- Switchable RF squelch levels: ON (5 dBµ, 10 dBµ, 15 dBµ) or OFF
- Stereo mini jack for monitoring the output sound (switchable: Tuner 1/Tuner 2/Mixed) with headphones
- Monitor volume control provided

*This time may vary depending on the operational environment.

WRR-855S UHF Synthesized Diversity Tuner U30/32 U42/44 AU66

- Space Diversity Tuner for camcorder use
- Easily mounts onto Sony HDCAM[®]/XDCAM[®] HD422/Digital Betacam[®]/XDCAM SD/ MPEG IMX[®] camcorders without need for audio/power cables or a mounting adapter
- Compact and lightweight design: 11 oz (280 g)
- A D-sub 15-pin connector for audio output to a Sony professional camcorder and for receiving its power supply from the camcorder
- A LCD provides various information such as RF input level and audio output status



WRR-861A/861B UHF Synthesized Diversity Tuner U30/32 U42/44 AU66

- Single-channel version of the WRR-862A/862B
- Two way powering: Internal battery operation or operation on external power from Sony camcorders via the supplied cable
- A red LED starts flashing approximately one* hour before the transmitter's battery is exhausted
- Switchable RF squelch levels: ON (5 dBµ, 10 dBµ, 15 dBµ) or OFF
- Stereo mini jack for monitoring the output sound
- Monitor volume control provided

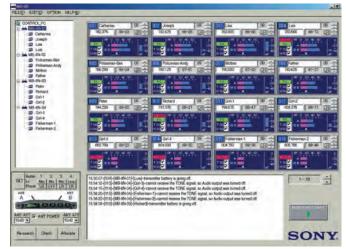
*This time may vary depending on the operational environment.

MB-8N* Tuner Base Unit F(U30-69) AU66



Rear Panel

- Accommodates up to four WRU-8N tuner modules in a 1U high, rack-mountable chassis
- Built-in antenna-divider allows four MB-8Ns to be daisy-chained for up to 16-channel simultaneous operation without the need of an external divider.
- Control settings such as audio output levels, RF squelch levels, attenuator levels for the installed tuner modules, and power supply setting (ON/OFF) for the connected AN-820A antennas are available from the front panel
- An auto channel assignment function for extra receiver modules with self-detection and skipping of unusable channels
- A headphone monitor jack and level control knob are located on the front panel. The monitor output can be selected from individual WRU-8N tuner modules or mixed sound from all installed modules
- Computer-based remote control is also possible via a standard Ethernet (10BASE-T) connection. The supplied software allows full monitoring of the operating status and all control settings available on both the MB-8N and WRU-8N. Multi-channel settings can be stored as files
- * Original MB-8N supports Channel 62-69 operation. Channel 30-69 operation requires new MB-8N F model.



MB-8N supplied software GUI

WRU-8N UHF Synthesized Tuner Unit U30/32 U42/44 AU66



- Plug-in diversity tuner module for the MB-8N tuner base unit
- A jog dial allows operators to quickly choose the desired channel setting
- Pre-programmed groups for interference-free, multi-channel operation
- A red LED starts flashing approximately one* hour before the transmitter's battery is exhausted
- Precise RF squelch level setting: 10 dBµ, 20 dBµ, 30 dBµ or OFF
- Space diversity reception for dependable RF reception
- * This time may vary depending on the operational environment.

Tuners



Front Panel: MB-X6 with six WRU-806A/806B tuner units installed



- Accommodates up to six WRU-806A/806B for up to six channels of simultaneous operation
- Addition of the WD-850 allows multi-channel operation with even more channels
- Easy mechanism for attaching and detaching tuner modules
- RF input attenuator switch (10 dB/0 dB)

- Balanced XLR output connector for each tuner and mix output
- \bullet Selectable output level: -58 dBu (for MIC) or -20 dBu (for LINE) at ± 5 kHz deviation at 1 kHz modulation
- Auto channel search function automatically selects
 unoccupied channels
 - Supplied with passive antennas
 - Modular, 1U high, 19-inch rack unit

WRU-806A/806B* UHF Synthesized Tuner Unit U30/32 U42/44 AU66



- Plug-in diversity receiver module for MB-X6 tuner base unit
- Pre-programmed groups for interference free, multi-channel operation
- RF input status, audio output status, and battery alarm indications by both LED and LCD to double check operating condition
- Space diversity reception for dependable RF reception
- * Channel 30-33 and 42-45 operation is available when the WRU-806B (U30/32 or U42/44) is installed in the MB-X6.

Distributors and Antenna



- Provides diversity output for up to four receivers/tuner base units
- Multi-channel operation by combination with the MB-8N and WRU-8N or the MB-X6 and WRU-806A/806B
- Cascade output can be used for an additional antenna divider or receiver/tuner base unit
- Two pair of antenna input connectors for up to four AN-820A antennas to expand the operating area of a wireless microphone system

* Original WD-850 supports Channel 62-69 operation. Channel 30-69 operation requires new WD-850 F model.

AN-820A UHF Antenna ((U30-45)) AU66



- Built-in RF amplifier (10 dB gain)
- Easy installation on a wall or on a microphone stand with the supplied stand adapter
- Used in pairs for diversity reception
- LED indication for installation check
- External power supply provided from the MB-8N/806A/X6 or the WD-850 via a coaxial cable

Optional Accessories



ECM-88 Series Lavalier Microphone

- Ultra-miniature, omni-directional microphone
- Rectangular dual-diaphragm mechanism contributes to a significant reduction in handling noise
- Water-resistant design
- Flat-and-wide frequency response: 20 Hz to 20 kHz

- Sensitivity: -52 dB ±2 dB (in combination with optional DC-78) -39 dB (12.6 mW)
- Signal-to-noise ratio: 68 dB or more (A-weighted, 1 kHz, 1 Pa)
- Inherent nose: 26 dB SPL or less (A-weighted, 1 kHz, 1 Pa)
- Microphone head: 5/32 inch (3.5 mm) x 5/32 inch (3.5 mm) x 11/16 inch (16.8 mm), approx. 0.02 oz (0.6 g) • Cable length: ECM-88BC: 3.9 feet (1.2 m), ECM-88BPT/88FPT:
- 8.2 feet (2.5 m)
- Three types available:

ECM-88BC: Black-colored model supplied with a Sony 4-pin connector (SMC9-4P), for use with the WRT-8B/822A/822B

- ECM-88BPT: Black-colored model supplied without a connector (pigtail), enabling users to choose connectors according to their transmitter
- ECM-88FPT: Beige-colored model supplied without a connector (pigtail)



ECM-77 Series

Lavalier Microphone

- High performance, miniature microphone
- Omni-directional, electret condenser microphone
- Frequency response: 40 Hz to 20 kHz
- Sensitivity: -39.0 dB (11.2 mV) (0 dB = 1V/Pa, at 1 kHz)
- Microphone head: 1/4 inch (5.6 mm) dia. x 1/2 inch (12.5 mm), approx. 0.05 oz (1.5 g)
- Cable length: ECM-77BC: 3.9 feet (1.2 m), ECM-77BPT: 9.8 feet (3.0 m) Two types available:
- ECM-77BC: Black-colored model supplied with a Sony 4-pin connector (SMC9-4P), for use with the WRT-8B/822A/822B
- ECM-77BPT: Black-colored model supplied without a connector (pigtail), enabling users to choose connectors according to their transmitter



ECM-44 Series Lavalier Microphone

- Omni-directional, electret condenser microphone
- Superior sound quality
- Frequency response: 40 Hz to 15 kHz
 Sensitivity: -40 dB SPL (10 mV) (0 dB = 1V/Pa, at 1 kHz)
- Microphone head: 11/32 inch (8.5 mm) dia. x 19/32 inch (14.5 mm), approx. 0.07 oz (2 g)
 Cable length: ECM-44BC: 3.9 feet (1.2 m), ECM-44BPT: 9.8 feet (3.0 m)
- Two types available:
- ECM-44BC: Black-colored model supplied with a Sony 4-pin connector (SMC9-4P), for use with the WRT-8B/822A/822B
- ECM-44BPT: Black-colored model supplied without a connector (pigtail)



- Lavalier Microphone
- Uni-directional, electret condenser microphone
- Resistant to howling by rejecting indirect sound • Wide dynamic range (101 dB), and high maximum input-sound-
- pressure level (130 dB SPL) Frequency: 70 Hz to 14 kHz
- Sensitivity: -36.5 dB (15 mV) (0 dB = 1 V/Pa, at 1 kHz)
- Low inherent-noise characteristics
- Microphone head: 7/16 inch (10.6 mm) dia. x 31/32 inch (24.2 mm), approx. 0.25 oz (7 g)
- Cable length: 3.9 feet (1.2 m)
- Black-colored model supplied with a Sony 4-pin connector (SMC9-4P), for use with the WRT-8B/822A/822B



ECM-166BC Lavalier Microphone

- Uni-directional, electret condenser microphone
- Resistant to howling by rejecting indirect sound
- Ideal for institutional uses and sound contracting applications such as speeches, lectures and conferences
- Frequency response: 100 Hz to 10 kHz
- Sensitivity: -45 dB (5.6 mV) (0 dB = 1V/Pa, at 1 kHz)
- Microphone head: 1/2 inch (12.5 mm) dia. x 15/16 inch
- (23.5 mm), approx. 0.12 oz (3.5 g) Cable length: 3.9 feet (1.2 m)
- Supplied with the Sony 4-pin (SMC9-4P) connector for use with the WRT-8B/822A/822B



ECIVI-322BC

- Headset Microphone
- Omni-directional, electret condenser microphone
- Ear-clip style design wearable on either the left or right ear
 Secure and comfortably fit with the adjustable soft-texture ear hook and detachable headband
- Ideal for a variety of multimedia presentation applications
- Frequency response: 50 Hz to 18 kHz
- Sensitivity: -42 dB (7.94 mV) (0 dB = 1 V/Pa, at 1 kHz)
- Cable length: 3.9 feet (1.2 m)
- Supplied with the Sony 4-pin connector (SMC9-4P) for use with the WRT-8B/822A/822B



BTA-801 Portable Tuner Mount Adapter

- Allows a WRR-855S portable tuner to be mounted on a Sony professional camcorder
- External DC power input via the supplied 4-pin cable



DWA-01D

Digital Wireless Adapter

- Allows a WRR-855S portable tuner to be mounted on a Sony professional camcorder
- External DC power input via the supplied 4-pin cable
- Headphone output for monitoring (stereo mini jack)



A-8278-057-B

Mounting Bracket

 For mounting any Sony portable tuner to Sony professional camcorders which operate on Sony Lithium-Ion battery packs



DMX-P01

Digital Portable Mixer

- Portable, digital field-mixer designed for ENG/EFP application
- Compact and lightweight: 10¹/₂ x 2³/₄ x 8¹/₈ inches (266 x 68 x 206 mm) and approx. 4 lb 13 oz (2.2 kg)
- 24-bit A/D and D/A converters and internal 32-bit DSP for excellent sound quality
- 4 microphone/line inputs with +48 V mic power (on/off)



CA-WR855 Camera Adapter

 Enables a WRR-855S portable tuner to be mounted on Sony DSR-450WS/450WSP/400/400P DVCAM camcorders and PDW-F355/F335 XDCAM[®] HD camcorders with direct audio/power connection interfaces



EC-1.5CF Microphone Cable

- Fitted with an XLR-3-11 connector and SMC9-4P connector
- Allows a microphone with a 3-pin male XLR output connector to
- be connected to WRT-8B/822Å/822B bodypack transmitter
- Cable length: 4.9 feet (1.5 m)
- 2 channels of balanced analog output and AES/EBU digital output (stereo) via XLR-type connectors
- Digital cascade input with phono connector
- Coaxial output connector for mix-bus output or S/PDIF digital output
- Selectable sampling rate: 48 kHz or 96 kHz
- Full control of every parameter from the front panel using physical and menu-driven controls
- Digital limiters on both inputs and outputs, and digital compressors on outputs
- A scene memory recall feature to instantly recall up to ten different user-defined parameter settings or factory default settings
- Camera-audio return-level check via 12-pin connector
- Adjustable HPF with two user settings
- Operates on eight AA-size alkaline (LR6) batteries or external DC 10 to 15 V power

	AU66 (AU type)							
66-01	792.250	66-27	795.500		67-02	799.375	67-28	802.625
66-02	792.375	66-28	795.625		67-03	799.500	67-29	802.750
66-03	792.500	66-29	795.750		67-04	799.625	67-30	802.875
66-04	792.625	66-30	795.875		67-05	799.750	67-31	803.000
66-05	792.750	66-31	796.000		67-06	799.875	67-32	803.125
66-06	792.875	66-32	796.125		67-07	800.000	67-33	803.250
66-07	793.000	66-33	796.250		67-08	800.125	67-34	803.375
66-08	793.125	66-34	796.375		67-09	800.250	67-35	803.500
66-09	793.250	66-35	796.500		67-10	800.375	67-36	803.625
66-10	793.375	66-36	796.625		67-11	800.500	67-37	803.750
66-11	793.500	66-37	796.750		67-12	800.625	67-38	803.875
66-12	793.625	66-38	796.875		67-13	800.750	67-39	804.000
66-13	793.750	66-39	797.000		67-14	800.875	67-40	804.125
66-14	793.875	66-40	797.125		67-15	801.000	67-41	804.250
66-15	794.000	66-41	797.250		67-16	801.125	67-42	804.375
66-16	794.125	66-42	797.375		67-17	801.250	67-43	804.500
66-17	794.250	66-43	797.500		67-18	801.375	67-44	804.625
66-18	794.375	66-44	797.625		67-19	801.500	67-45	804.750
66-19	794.500	66-45	797.750		67-20	801.625	67-46	804.875
66-20	794.625	66-46	797.875		67-21	801.750	67-47	805.000
66-21	794.750	66-47	798.000		67-22	801.875	67-48	805.125
66-22	794.875	66-48	798.125		67-23	802.000	67-49	805.250
66-23	795.000	66-49	798.250		67-24	802.125	67-50	805.375
66-24	795.125	66-50	798.375		67-25	802.250	67-51	805.500
66-25	795.250	66-51	798.500		67-26	802.375		
66-26	795.375	67-01	799.250		67-27	802.500		

	B30/32 (l	JSA type)			B42/44 (US	SA type)	
30-01 566.125	31-01 572.125	32-01 578.125	33-01 584.125	42-01 638.125	43-01 644.125	44-01 650.125	45-01 656.125
30-02 566.250	31-02 572.250	32-02 578.250	33-02 584.250	42-02 638.250	43-02 644.250	44-02 650.250	45-02 656.250
30-03 566.375	31-03 572.375	32-03 578.375	33-03 584.375	42-03 638.375	43-03 644.375	44-03 650.375	45-03 656.375
30-04 566.500	31-04 572.500	32-04 578.500	33-04 584.500	42-04 638.500	43-04 644.500	44-04 650.500	45-04 656.500
30-05 566.625	31-05 572.625	32-05 578.625	33-05 584.625	42-05 638.625	43-05 644.625	44-05 650.625	45-05 656.625
30-06 566.750	31-06 572.750	32-06 578.750	33-06 584.750	42-06 638.750	43-06 644.750	44-06 650.750	45-06 656.750
30-07 566.875	31-07 572.875	32-07 578.875	33-07 584.875	42-07 638.875	43-07 644.875	44-07 650.875	45-07 656.875
30-08 567.000	31-08 573.000	32-08 579.000	33-08 585.000	42-08 639.000	43-08 645.000	44-08 651.000	45-08 657.000
30-09 567.125	31-09 573.125	32-09 579.125	33-09 585.125	42-09 639.125	43-09 645.125	44-09 651.125	45-09 657.125
30-10 567.250	31-10 573.250	32-10 579.250	33-10 585.250	42-10 639.250	43-10 645.250	44-10 651.250	45-10 657.250
30-11 567.375	31-11 573.375	32-11 579.375	33-11 585.375	42-11 639.375	43-11 645.375	44-11 651.375	45-11 657.375
30-12 567.500	31-12 573.500	32-12 579.500	33-12 585.500	42-12 639.500	43-12 645.500	44-12 651.500	45-12 657.500
30-13 567.625	31-13 573.625	32-13 579.625	33-13 585.625	42-13 639.625	43-13 645.625	44-13 651.625	45-13 657.625
30-14 567.750	31-14 573.750	32-14 579.750	33-14 585.750	42-14 639.750	43-14 645.750	44-14 651.750	45-14 657.750
30-15 567.875	31-15 573.875	32-15 579.875	33-15 585.875	42-15 639.875	43-15 645.875	44-15 651.875	45-15 657.875
30-16 568.000	31-16 574.000	32-16 580.000	33-16 586.000	42-16 640.000	43-16 646.000	44-16 652.000	45-16 658.000
30-17 568.125	31-17 574.125	32-17 580.125	33-17 586.125	42-17 640.125	43-17 646.125	44-17 652.125	45-17 658.125
30-18 568.250	31-18 574.250	32-18 580.250	33-18 586.250	42-18 640.250	43-18 646.250	44-18 652.250	45-18 658.250
30-19 568.375	31-19 574.375	32-19 580.375	33-19 586.375	42-19 640.375	43-19 646.375	44-19 652.375	45-19 658.375
30-20 568.500	31-20 574.500	32-20 580.500	33-20 586.500	42-20 640.500	43-20 646.500	44-20 652.500	45-20 658.500
30-21 568.625	31-21 574.625	32-21 580.625	33-21 586.625	42-21 640.625	43-21 646.625	44-21 652.625	45-21 658.625
30-22 568.750	31-22 574.750	32-22 580.750	33-22 586.750	42-22 640.750	43-22 646.750	44-22 652.750	45-22 658.750
30-23 568.875	31-23 574.875	32-23 580.875	33-23 586.875	42-23 640.875	43-23 646.875	44-23 652.875	45-23 658.875
30-24 569.000	31-24 575.000	32-24 581.000	33-24 587.000	42-24 641.000	43-24 647.000	44-24 653.000	45-24 659.000
30-25 569.125	31-25 575.125	32-25 581.125	33-25 587.125	42-25 641.125	43-25 647.125	44-25 653.125	45-25 659.125
30-26 569.250	31-26 575.250	32-26 581.250	33-26 587.250	42-26 641.250	43-26 647.250	44-26 653.250	45-26 659.250
30-27 569.375	31-27 575.375	32-27 581.375	33-27 587.375	42-27 641.375	43-27 647.375	44-27 653.375	45-27 659.375
30-28 569.500	31-28 575.500	32-28 581.500	33-28 587.500	42-28 641.500	43-28 647.500	44-28 653.500	45-28 659.500
30-29 569.625	31-29 575.625	32-29 581.625	33-29 587.625	42-29 641.625	43-29 647.625	44-29 653.625	45-29 659.625
30-30 569.750	31-30 575.750	32-30 581.750	33-30 587.750	42-30 641.750	43-30 647.750	44-30 653.750	45-30 659.750
30-31 569.875	31-31 575.875	32-31 581.875	33-31 587.875	42-31 641.875	43-31 647.875	44-31 653.875	45-31 659.875
30-32 570.000	31-32 576.000	32-32 582.000	33-32 588.000	42-32 642.000	43-32 648.000	44-32 654.000	45-32 660.000
30-33 570.125	31-33 576.125	32-33 582.125	33-33 588.125	42-33 642.125	43-33 648.125	44-33 654.125	45-33 660.125
30-34 570.250	31-34 576.250	32-34 582.250	33-34 588.250	42-34 642.250	43-34 648.250	44-34 654.250	45-34 660.250
30-35 570.375	31-35 576.375	32-35 582.375	33-35 588.375	42-35 642.375	43-35 648.375	44-35 654.375	45-35 660.375
30-36 570.500 30-37 570.625	31-36 576.500 31-37 576.625	32-36 582.500 32-37 582.625	33-36 588.500 33-37 588.625	42-36 642.500 42-37 642.625	43-36 648.500 43-37 648.625	44-36 654.500 44-37 654.625	45-36 660.500 45-37 660.625
30-38 570.750	31-38 576.750	32-37 582.025	33-38 588.750	42-37 642.025	43-37 648.750	44-37 054.025	45-38 660.750
30-38 570.750	31-38 576.750	32-38 582.750	33-38 588.750	42-39 642.875	43-38 648.875	44-38 654.750	45-38 660.750
30-40 571.000	31-40 577.000	32-39 582.875	33-40 589.000	42-40 643.000	43-40 649.000	44-40 655.000	45-40 661.000
30-41 571.125	31-40 577.125	32-40 583.000	33-41 589.125	42-41 643.125	43-41 649.125	44-40 055.000	45-41 661.125
30-42 571.250	31-42 577.250	32-41 583.125	33-42 589.250	42-41 643.125	43-41 649.125	44-41 055.125	45-42 661.250
30-43 571.375	31-43 577.375	32-43 583.375	33-43 589.375	42-43 643.375	43-43 649.375	44-43 655.375	45-43 661.375
30-44 571.500	31-44 577.500	32-44 583.500	33-44 589.500	42-44 643.500	43-44 649.500	44-44 655.500	45-44 661.500
30-45 571.625	31-45 577.625	32-45 583.625	33-45 589.625	42-45 643.625	43-45 649.625	44-45 655.625	45-45 661.625
30-46 571.750	31-46 577.750	32-46 583.750	33-46 589.750	42-46 643.750	43-46 649.750	44-46 655.750	45-46 661.750
30-47 571.875	31-47 577.875	32-47 583.875	33-47 589.875	42-47 643.875	43-47 649.875	44-47 655.875	45-47 661.875
00 11 01 1.010	0.41 011.010	02 41 000.010	000.070	12 11 010.010	.0 47 040.070		10 11 001.010

Handheld Microphones

	WRT-847A WRT-847B	WRT-807A WRT-807B
	WKF047D	WKF007D
UHF, PLL synthesized system	•	•
Operating frequency band	24 MHz band (WRT-847B, USA type) 14 MHz band (WRT-847A, AU type)	24 MHz band (WRT-807B, USA type) 14 MHz band (WRT-807A, AU type)
Tone signal	•	•
Compander system (compressor)	•	•
Microphone capsule	Dynamic, uni-directional (with optional CU-F780/G780) Dynamic, omni-directional (with optional CU-F117) Electret condenser, uni-directional (with optional CU-E700/E672)	Dynamic, uni-directional
Audio-attenuator levels	-12 dB to +9 dB (in 3 dB steps)	0 dB to 21 dB (in 3 dB steps)
Antenna	1/4 wavelength whip antenna	1/4 wavelength whip antenna
RF power output	50 mW or 10 mW	10 mW
LCD panel	Channel number, Frequency in MHz, Audio input status, RF-output level setting (Low or High), RF output status, Compander time constant, Attenuator level, Battery reserve, Accumulated operating time	Channel number, Frequency in MHz, Audio input status, RF output status, Attenuator level, Battery reserve, Accumulated operating time
LED indicators	-	-
Transmission of battery status	•	•
Battery life	Approx. 8 hours	Approx. 5 hours
Channel setting back-up	•	•
Supplied accessories	Microphone holder (1), Stand adapter (1), Channel color seal (1), Soft case (1), Operating instructions (1)	Microphone holder (1), Metal-screw stand adapter (1), Operating instructions (1)

Bodypack/Plug-on Transmitters

	WRT-8B	WRT-822A WRT-822B	WRT-8P
UHF, PLL synthesized system	•	•	•
Operating frequency band	24 MHz band (USA type) 14 MHz band (AU type)	24 MHz band (WRT-822B, USA type) 14 MHz band (WRT-822A, AU type)	24 MHz band (USA type)
Tone signal	•	•	•
Compander system (compressor)	•	•	•
Audio-attenuator levels	0 dB to 40 dB, continuous	0 dB to 21 dB (in 3 dB steps)	0 dB to 25 dB, continuous
Antenna	1/4 wavelength whip antenna (removable)	1/4 wavelength whip antenna	Integrated type
RF power output	50 mW or 10 mW	10 mW with WRT-822A 20 mW with WRT-822B	250 mW or 50 mW
LCD panel	Channel number, Frequency in MHz, Audio input status, RF output level setting (Low or High), RF output status, Battery reserve, Accumulated operating time	Channel number, Frequency in MHz, Audio input status, RF output status, Attenuator level, Battery reserve, Accumulated operating time	Channel number, Frequency in MHz, Audio input status, Audio input status (MIC/LINE), RF output level setting (Low or High), RF output status, Battery reserve, +48 V power status
LED indicators	Audio input level (peak level)	-	Audio input level (reference level or peak level +48 V power supply
Transmission of battery status	•	•	•
Audio input connectors	Sony 4-pin (SMC9-4S)	Sony 4-pin (SMC9-4S)	XLR type 3-pin
Battery life*	Approx. 13 hours at 10 mW output Approx. 6 hours at 50 mW output	Approx. 8 hours with WRT-822A Approx. 6 hours with WRT-822B	Approx. 2.5 hours at 250 mW output Approx. 4 hours at 50 mW output
Channel setting back-up	•	•	•
Supplied accessories	Soft case (1), Spare battery case (1), Microphone cable (SMC9-4P to XLR 3-pin) (1), Operating instructions (1)	Leatherette case (1), Operating instructions (1)	Soft case (1), Operating instructions (1)

*When not supplying power to the microphone

Feature Comparisons

Portable Tuners

	WRR-862A WRR-862B	WRR-855S	WRR-861A WRR-861B
UHF, PLL synthesized system	•	•	•
Operating frequency band	24 MHz band (WRR-862B, USA type) 14 MHz band (WRR-862A, AU type)	24 MHz band (USA type) 14 MHz band (AU type)	24 MHz band (WRU-861B, USA type) 14 MHz band (WRU-861A, AU type)
Space diversity reception system	•	•	•
Pre-programmed frequency groups	•	•	•
Advanced filtering (SAW filters)	•	•	•
Tone squelch circuitry	•	•	•
Compander system (expander)	•	•	•
RF squelch levels	5 dBµ, 10 dBµ, 15 dBµ or OFF	10 dBµ or OFF	5 dBµ, 10 dBµ, 15 dBµ or OFF
LCD panel	Channel number, Frequency in MHz, RF input level, Audio output status, Tuner battery reserve, Accumulated operating time	Channel number, RF input level, Audio output status	Channel number, Frequency in MHz, RF input level, Audio output status, Tuner battery reserve, Accumulated operating time
LED indicators	RF input level, Diversity reception status, Transmitter battery alarm	RF input level, Audio output status, Transmitter battery alarm	RF input level, Diversity reception status, Transmitter battery alarm
Remote battery alarm of transmitters	•	•	•
Audio output connectors	Sony 4-pin (SMC9-4S)	D-sub 15-pin	Sony 4-pin (SMC9-4S)
Battery life	Approx. 5 hours	_*	Approx. 8 hours
Channel setting back-up	•	•	•
Supplied accessories	Attachment case (1), Mounting plate for use with optional A-8278-857-B Wounting bracket (1), Antennas (1 pair), Output cable (SMC9-4S to XLR 3-pin) (2), DC cable (1), Operating instructions (1)	Antennas (1 pair), Operating instructions (1)	Attachment case (1), Mounting plate for use with optional A-8278-057-B Mounting bracket (1), Antennas (1 pair), Output cable (SMC9-4S to XLR 3-pin) (1), DC cable (1), Operating instructions (1)

*The WRR-855S receives power from a camcorder via the D-sub 15-pin connector.

Tuners

	MB-8N with WRU-8N	MB-X6 with WRU-806A/WRU-806B
UHF, PLL synthesized system	•	•
Operating frequency band	24 MHz band (USA type) 14 MHz band (AU type)	24 MHz band (WRU-806B, USA type) 14 MHz band (WRU-806A, AU type)
Space diversity reception system	•	•
Pre-programmed frequency groups	•	•
Advanced filtering (SAW filters)	•	•
Tone squelch circuitry	•	•
Compander system (expander)	•	•
RF squelch levels	10 dBµ, 20 dBµ, 30 dBµ or OFF	30 dBµ
LCD panel	MB-8N: Menus for parameter setup WRU-8N: Channel number, Frequency in MHz, RF input level, Audio output status,	WRU-806A/806B: Channel number, Frequency in MHz, RF input level, Audio output status, Transmitter battery reserve
LED indicators	WRU-8N: Diversity reception status, Audio output status, Transmitter battery alarm	WRU-806A/806B: RF input status, Audio output status, Transmitter battery alarm
Remote battery alarm of transmitters	•	•
Audio output connectors	XLR 3-pin type (main) and D-sub 15-pin, female (sub)	XLR 3-pin type
Computer-based control	•	-
Channel setting back-up	•	•
Supplied accessories	MB-8N: AC power cord (1), CD-ROM containing operating instructions and MB-8N supplied software (1) WRU-8N: —	MB-X6: AC power cord (1), Antennas (1 pair), Operating instructions (1) WRU-806A/8068: —

Handheld Microphones

	WRT-847A/847B	WRT-807A/807B
Carrier frequency range	566 MHz to 590 MHz (U30/32) 638 MHz to 662 MHz (U42/44) 792 MHz to 806 MHz (AU66)	566 MHz to 590 MHz (U30/32) 638 MHz to 662 MHz (U42/44) 792 MHz to 806 MHz (AU66)
Oscillator	Crystal controlled PLL synthesizer	Crystal controlled PLL synthesizer
Type of emission	F3E	F3E
RF power output	10 mW/50 mW selectable (50 Ω load)	10 mW (50 Ω load)
Antenna	1/4 wave length wire antenna	1/4 wave length wire antenna
Reference deviation	±5 kHz (94 dB SPL, 1 kHz)	±5 kHz (94 dB SPL, 1 kHz)
Frequency response	50 Hz to 18 kHz (typical)	50 Hz to 15 kHz (typical)
Signal-to-noise ratio	60 dB or more (A-weighted, at reference deviation)	60 dB or more (A-weighted, at reference deviation)
Audio attenuator adjustment range (pad)	-12 dB to +9 dB variable in 3 dB steps	0 to 21 dB, variable in 3 dB steps
Max. input sound pressure level	142 dB SPL (with CU-F780/G780/E700/F117 at audio gain -12 dB) 120 dB SPL (with CU-E672)	151 dB SPL (with 21 dB attenuator)
Microphone capsule	Interchangeable (Optional)	Dynamic
Directivity	_	Uni-directional
Operating voltage	DC 3.0 V (two LR6 AA-size alkaline batteries)	DC 1.5 V (one LR6 AA-size alkaline battery)
Battery life (at 25 °C (77 °F), with Sony LR6 AA-size alkaline batteries)	Approx. 8 hours	Approx. 5 hours
Dimensions	ø 1 1/2 x 6 inches (ø 37 x 150 mm)	ø 2 ¹ /8 x 9 ³ /8 inches (ø 51 x 238 mm)
Weight	Approx. 6.7 oz (190 g) including batteries	Approx. 15.5 oz (440 g) including battery
Supplied accessories Channel color seal (1), Softcase (1		Microphone holder (1), Metal-screw stand adapter (1),
	Operating instructions (1)	Operating instructions (1)

Bodypack/Plug-on Transmitters

	WRT-8B	WRT-822A/822B	WRT-8P
Carrier frequency range	566 MHz to 590 MHz (U30/32) 638 MHz to 662 MHz (U42/44) 792 MHz to 806 MHz (AU66)	566 MHz to 590 MHz (U30/32) 638 MHz to 662 MHz (U42/44) 792 MHz to 806 MHz (AU66)	566 MHz to 590 MHz (U30/32) 638 MHz to 662 MHz (U42/44)
Oscillator	Crystal controlled PLL synthesizer	Crystal controlled PLL synthesizer	Crystal controlled PLL synthesizer
Type of emission	F3E	F3E	F3E
RF power output	10 mW or 50 mW (e.r.p.) selectable	10 mW (AU-type) (50 Ω load) 20 mW (USA-type) (50 Ω load)	250 mW or 50 mW selectable
Antenna	1/4 wave length wire antenna (SMA-J type connector)	1/4 wave length wire antenna	Integrated type
Reference deviation	±5 kHz (-60 dBV, 1 kHz input, MIC position) ±5 kHz (-20 dBu, 1 kHz input, LINE position)	±5 kHz (-60 dBV, 1 kHz input)	±10 kHz (-60 dBV, 1 kHz input, MIC position) ±10 kHz (-18 dBu, 1 kHz input, LINE position)
Frequency response	40 Hz to 20 kHz (typical)	70 Hz to 15 kHz (typical)	50 Hz to 18 kHz (typical)
Signal-to-noise ratio	60 dB or more (A-weighted, at reference deviation)	60 dB (A-weighted, at reference deviation)	60 dB or more (A-weighted, at reference deviation)
Audio attenuator adjustment range (pad)	0 to 40 dB, continuous	0 to 21 dB, variable in 3 dB step	0 dB to 25 dB, continuous
Max. input level	-2 dBV (1 kHz input, MIC position) +38 dBu (1 kHz input, LINE position)	-3 dBV (with 21 dB attenuator)	-20 dBV (1 kHz input, MIC position, ATT=0 dB) +22 dBu (1 kHz input, LINE position, ATT=0 dB)
Input connectors	Sony 4-pin (SMC9-4S) (1)	Sony 4-pin (SMC9-4S) (1)	XLR type 3-pin, female
Operating voltage	DC 3.0 V (two LR6 AA-size alkaline batteries)	DC 3.0 V (two LR6 AA-size alkaline batteries)	DC 9.0 V (one 6LR61 alkaline battery)
Battery life (at 77 °F (25 °C), with Sony LR6 AA-size alkaline batteries)*	Approx. 6 hours at 50 mW output Approx. 13 hours at 10 mW output	Approx. 8 hours (AU-type) Approx. 6 hours (USA-type)	Approx. 2.5 hours at 250 mW output Approx. 4 hours at 50 mW output
Dimensions (W x H x D)	2 ¹ /2 x 3 ³ /8 x ¹¹ /16 inches (63 x 83 x 17 mm)	2 1/2 x 4 1/8 x 11/16 inches (63 x 103 x 17 mm)	1 ³ /4 x 4 ¹ /4 x 1 ³ /4 inches (44 x 106 x 44 mm)
Weight	Approx. 4.9 oz (140 g) including batteries	Approx. 5.1 oz (145 g) including batteries	Approx. 8.1 oz (230 g) including battery
Supplied accessories	Soft case (1), Spare battery case (1), Microphone cable (1), Operating instructions (1)	Leatherette case (1), Operating instructions (1)	Soft case (1), Operating instructions (1)

*When not supplying power to the microphone

Portable Tuners

	WRR-862A/862B	WRR-855S	WRR-861A/861B
Receiving channels	2 channels	1 channel	1 channel
Receiving frequency range	2 frequencies within 566 MHz to 590 MHz (U30/32) 2 frequencies within 638 MHz to 662 MHz (U42/44) 2 frequencies within 792 MHz to 806 MHz (AU66)	566 MHz to 590 MHz (U30/32) 638 MHz to 662 MHz (U42/44) 792 MHz to 806 MHz (AU66)	566 MHz to 590 MHz (U30/32) 638 MHz to 662 MHz (U42/44) 792 MHz to 806 MHz (AU66)
Local oscillators	1st: PLL synthesizer, 2nd: Crystal oscillator	1st: PLL synthesizer, 2nd: PLL synthesizer	1st: PLL synthesizer, 2nd: Crystal oscillator
De-emphasis	50 µs	50 µs	50 µs
Reference deviation	±5 kHz deviation at 1 kHz modulation (Maximum deviation: ±40 kHz deviation at 1 kHz modulation)	±5 kHz deviation at 1 kHz modulation (Maximum deviation: ±40 kHz deviation at 1 kHz modulation)	±5 kHz deviation at 1 kHz modulation (Maximum deviation: ±40 kHz deviation at 1 kHz modulation)
Selectivity	60 dB or more at ±250 kHz	60 dB or more at ±250 kHz	60 dB or more at ±250 kHz
Spurious rejection	70 dB or more	80 dB or more	70 dB or more
Frequency range	40 Hz to 18 kHz (typical)	40 Hz to 18 kHz (typical)	40 Hz to 18 kHz (typical)
Signal-to-noise ratio	60 dB or more (65 dB typical) at 60 dBµ RF input at reference deviation, A-weighted	60 dB or more at 60 dBµ RF input at reference deviation, A-weighted	60 dB or more (65 dB typical) at 60 dBµ RF input at reference deviation, A-weighted
RF muting (squelch) level	5 dBµ, 10 dBµ, 15 dBµ or OFF	10 dBµ or OFF	5 dBµ, 10 dBµ, 15 dBµ or OFF
Audio output level	-58 dBm at reference deviation	-40 dBu at reference deviation	-58 dBm at reference deviation
Audio output connector	SMC9-4S (Sony 4-pin) (2), balanced	D-sub 15-pin (1), unbalanced	SMC9-4S (Sony 4-pin) (1), balanced
Antenna connector	BNC-R type (2), 50 Ω (nominal)	BNC-R type (2), 50 Ω (nominal)	BNC-R type (2), 50 Ω (nominal)
Monitor output connector	3.5 mm dia. mini jack, 1, 5 mW (1) Tuner 1/2/Mixed selectable	_	3.5 mm dia. stereo mini jack, 1, 5 mW (1)
Operating voltage	Batteries: DC 6 V (four LR6 AA-size alkaline batteries) External: DC 12 V	External: DC 7 V	Batteries: DC 6 V (four LR6 AA-size alkaline batteries) External: DC 12 V
Battery life (at 25 °C (77 °F), with Sony LR6 AA-size alkaline batteries)	Approx. 5 hours	_	Approx. 8 hours
Current (power) consumption	Batteries: approx. 230 mA at DC 6 V External: approx. 135 mA at DC 12 V	200 mA or less at external DC 7 V	Batteries: approx. 140 mA at DC 6 V External: approx. 85 mA at DC 12 V
Dimensions (W x H x D)	3 ⁵ / ₈ x 4 ³ / ₄ x 1 ³ / ₁₆ inches (89.0 x 120.0 x 29.5 mm)	3 ¹ /2 x 4 ³ /4 x 1 ¹ /4 inches (88.0 x 119.0 x 31.3 mm)	3 ⁵ / ₈ x 4 ³ / ₄ x 1 ³ / ₁₆ inches (89.0 x 120.0 x 29.5 mm)
Weight	Approx. 14.1 oz (400 g) including batteries	Approx. 10.0 oz (280 g)	Approx. 14.1 oz (400 g) including batteries
Supplied accessories	Attachment case (1), Mounting plate for use with optional A-8278-057-B mounting bracket (1), Antennas (1 pair), Output cables (2), DC cable (1), Operating instructions (1)	Antennas (1 pair), Operating instructions (1)	Attachment case (1), Mounting plate for use with optional A-8278-057-B mounting bracket (1), Antennas (1 pair), output cable (1), DC cable (1), Operating instructions (1)

Tuners

	WRU-8N	WRU-806A/806B
Receiving channels	1 channel	1 channel
Receiving frequency range	566 MHz to 590 MHz (U30/32)	566 MHz to 590 MHz (U30/32)
	638 MHz to 662 MHz (U42/44)	638 MHz to 662 MHz (U42/44)
	792 MHz to 806 MHz (AU66)	792 MHz to 806 MHz (AU66)
Local oscillators	PLL synthesizer	1st: PLL synthesizer,
		2nd: Crystal oscillator
De-emphasis	50 µs	50 µs
Reference deviation	±5 kHz deviation at 1 kHz modulation	±5 kHz deviation at 1 kHz modulation
	(Maximum deviation: ±40 kHz deviation at	(Maximum deviation: ±40 kHz deviation at
	1 kHz modulation)	1 kHz modulation)
Selectivity	60 dB or more at ±250 kHz	60 dB or more at ±250 kHz
Frequency range	40 Hz to 20 kHz (typical)	70 Hz to 18 kHz (typical)
Signal-to-noise ratio	60 dB or more (65 dB typical) at 60 dBµ RF input at reference deviation, A-weighted	60 dB or more at 60 dBµ RF input at reference deviation, deviation, A-weighted
RF muting (squelch) level	10 dBµ, 20 dBµ,30 dBµ or off	30 dBµ
Operating voltage	DC 5 V (supplied from MB-8N)	DC 9 V (supplied from MB-X6)
Current (power) consumption	260 mA or less	225 mA or less
Dimensions (W x H x D)	2 1/4 x 1 1/4 x 5 7/8 inches	2 ¹ /4 x 1 ¹ /16 x 4 ⁷ /8 inches
	(56.0 x 30.7 x 149.0 mm)	(57 x 26 x 122 mm)
Weight	Approx. 5.8 oz (165 g)	Approx. 5.7 oz (160 g)
Supplied accessories	—	Operating instructions (1)

Tuner Base Units

	MB-8N*	MB-X6
Receiving channels	4 channels when accommodating 4 WRU-8N tuner modules	6 channels when accommodating 6 WRU-806A/806B tuner modules
Receiving frequency range	566 MHz to 806 MHz (USA type) 758 MHz to 862 MHz (AU type)	566 MHz to 806 MHz (USA type) 758 MHz to 862 MHz (AU type)
Audio output level	-20 dBm (LINE)/-58 dBm (MIC) at reference deviation	-20 dBu (LINE)/-58 dBu (MIC) at reference deviation
Audio output connector	XLR-3-32 type (4), balanced D-sub 15-pin (1) for sub output, female, unbalanced	XLR-3-32 (7), balanced
Antenna attenuator level	0 dB, 5 dB, 10 dB or 15 dB	0 dB or 10 dB
Antenna connector	Inputs: BNC-R type (x 2), 50 Ω (nominal) Outputs (for cascade connection): BNC-R type (2), 50 Ω (nominal)	Inputs: BNC-R type (2), 50 Ω (nominal)
Monitor output level	5 mW or more (24 to 45 Ω load)	_
Monitor output connector	6.3 mm dia, stereo mini jack (1)	_
Network connector	RJ-45 (1), 10BASE-T	_
Operating voltage	AC 120 V, 60 Hz (USA-type) AC 100 to 240 V, 50/60 Hz (AU-type)	AC 120 V, 60 Hz (USA-type) AC 230 V, 50/60 Hz (AU-type)
Current (power) consumption	50 W when accommodating four WRU-8N tuner modules	30 W when accommodating six WRU-806A/806B tuner modules
Dimensions (W x H x D)	19 x 1 ³ /4 x 11 ⁷ /8 inches (482 x 44 x 300 mm)	19 x 1 ³ /4 x 11 1/4 inches (482 x 44 x 285 mm)
Weight	Approx. 8 lb 6 oz (3.7 kg)	Approx. 12 lb 2 oz (5.5 kg)
Supplied accessories	AC power cord (1), Antennas (1 pair), CD-ROM (contains operating instructions and MB-8N supplied software) (1)	AC power cord (1), Antennas (1 pair), Operating instructions (1)

0 dB SPL = 20µ Pa
0 dBV = 1 Vrms
1 dBu = 0.775 Vrms
$1 \text{ dB}\mu = 1\mu \text{Vemf}$

7

*Original MB-8N supports Channel 62-69 operation. Channel 30-69 operation requires new MB-8N F model.

Antenna Dividers

	WD-850*
Frequency range	566 MHz to 806 MHz (USA type) 758 MHz to 862 MHz (AU type)
Channel distribution	Inputs: 2 pairs Outputs: 4 pairs
Input/output impedance	50 Ω
Cascade output	1 pair
Power supply for antenna booster (supplied from antenna input connectors)	DC 9 V/OFF switchable
Power consumption	16 W
Dimensions (W x H x D)	19 x 1 ³ / ₄ x 11 ⁷ / ₈ inches (482 x 44 x 300 mm)
Weight	Approx. 10 lb 2 oz (4.6 kg)
Supplied accessories	50 Ω BNC terminators (6)
*(Driginal WD-850 supports Channel 62-69 operation.

Channel 30-69 operation requires new WD-850 F model.

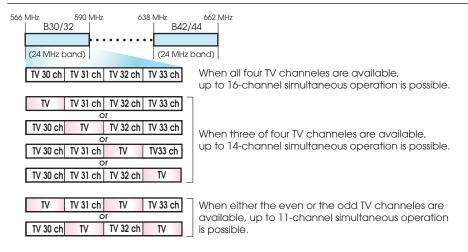
Antenna

	AN-820A
Frequency range	566 MHz to 662 MHz (USA type, L model) 758 MHz to 862 MHz (AU type)
Antenna gain	Approx. 10 dB
Output impedance	50 Ω
Voltage standing-wave ratio	Less than 3
Noise figure	Less than 6 dB
Third intermodulation	More than 60 dB (at 95 dBÉ output)
Output connector	BNC-R type
Supply voltage	DC 9 V
Current consumption	Less than 35 mA
Dimensions (W x H x D)	2 7/8 x 4 5/8 x 5 1/4 inches (70 x 117 x 132 mm)
Weight	Approx. 9 oz (250 g)
Supplied accessories	Attachment A (1), Attachment B (1), Microphone stand screw (1), Microphone stand screw adapter (PF 1/2 to NS 5/8) (1), Fixing screws (1 set)

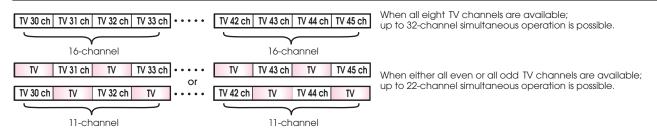


Multi-channel Simultaneous Operations Tuner and Camcorder Combinations Attaching to Camcorders The Sony wireless microphone system allows a wide variety of multi-channel systems to be flexibly configured to meet individual requirements.

The number of channels that can be simultaneously operated using One Version of B-series (USA-type) Products is as follows;



The number of channels that can be simultaneously operated using the B30/32 and B42/44 Combination is as follows;



The number of channels that can be simultaneously operated using the AU Products is as follows;

792 MI		66	806 M	ЛНz
	(14 MH	z bana	(b	
Ľ	TV 66 ch		<i>`</i>	Wher up to
	TV	TV 67	/ch	Wher
Ľ	с TV 66 ch	or TV	′	_up to

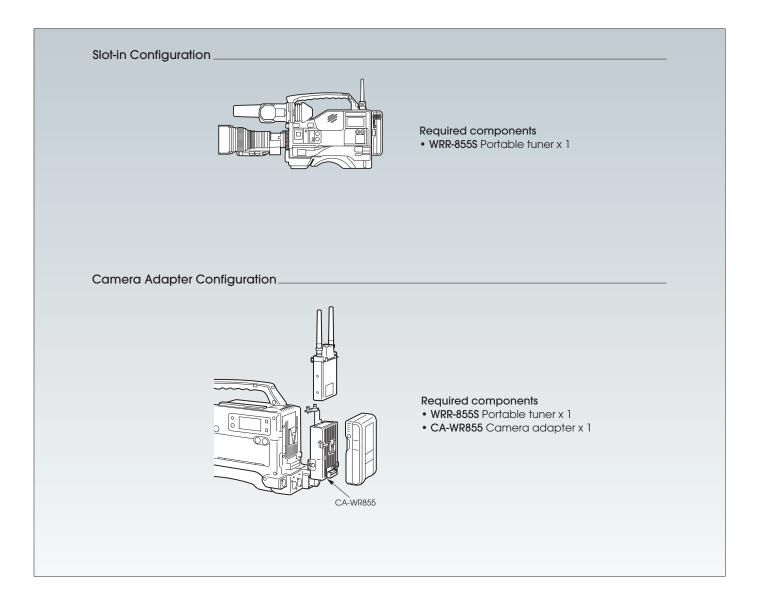
When both two TV channeles (66 and 67) are available, up to 12-channel simultaneous operation is available.

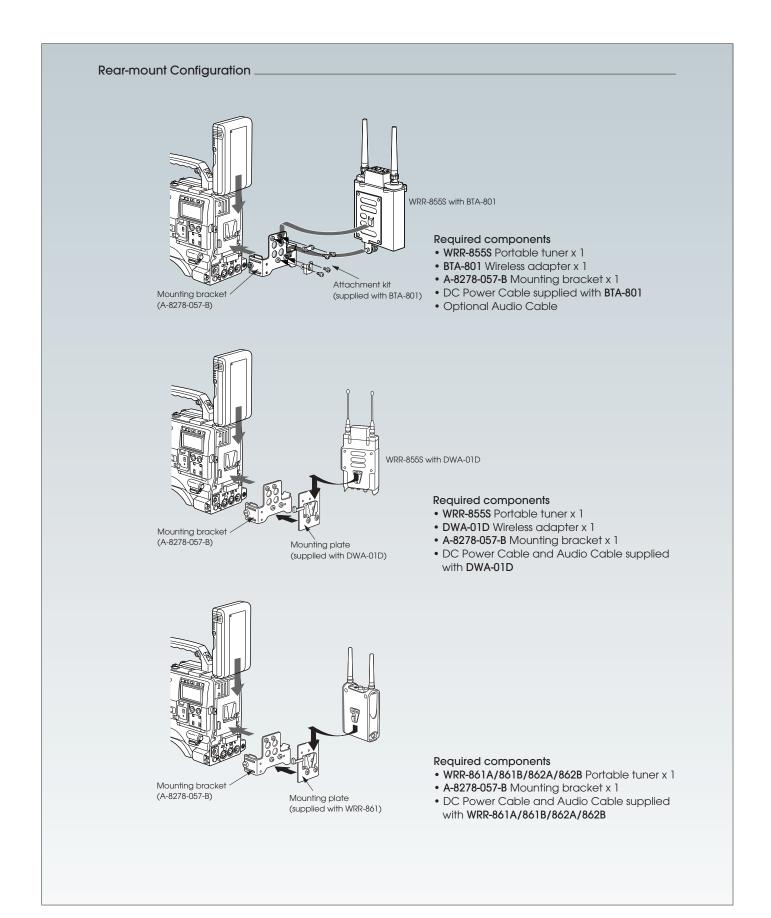
When one of the two TV channeles is available, up to 9-channel simultaneous operation is possible.

				HD			
		HD	CAM	XDCAM HD422	XDCAM HD	HDV	
		HDW-F900R HDW-790/790P HDW-650F/650P	HDW-730S	PDW-700	PDW-F355 PDW-F335	HVR-S270	
aces	Built-in Wireless Slot	Yes	Yes	Yes	No	No	
r Inter udio	DC Output	Yes	Yes	Yes	Yes	Yes	
Camcorder Interfaces for Audio	Audio Input	XLR 3-pin (x2)					
Cam	Mic Input	XLR 5-pin (x1)	XLR 3-pin (x1)	XLR 5-pin (x1)	XLR 5-pin (x1)	XLR 3-pin (x1)	
			Requi	red Components			
	WRR-855S (1ch) _{Slot-in}		No mounting				
		No mounting accessories needed	No mounting accessories needed	No mounting accessories needed	-	_	
ers.	Rear Mount	BTA-801 Wireless Adapter A-8278-057-B Mount Bracket	BIA-801 Wireless Adapter A-8278-057-B Mount Bracket	BTA-801 Wireless Adapter A-8278-057-B Mount Bracket	CA-WR855 Mount Adapter	BTA-801 Wireless Adapter A-8278-057-B Mount Bracket	
Applicable Wireless Tuners		DWA-01D Digital Wireless Adapter A-8278-057-B Mount Bracket					
A	WRR-861A/861B (1ch) Rear Mount	A-8278-057-B Mount Bracket					
	WRR-862A/862B (2ch) Rear Mount	A-8278-057-B Mount Bracket					

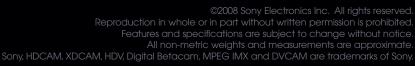
			SD					
Digital Betacam	XDCAM SD	MPEG IMX	DVCAM					
DVW-970/970P	PDW-530/530P PDW-510/510P	MSW-970/970P	DSR-400/400P DSR-450WS/450WSP					
 Yes	Yes	Yes	No					
Yes	Yes	Yes	Yes					
XLR 3-pin (x2)	XLR 3-pin (x2)	XLR 3-pin (x2)	XLR 3-pin (x2)					
XLR 3-pin (x1)	XLR 3-pin (x1)	XLR 3-pin (x1)	XLR 3-pin (x1)					
1								
No mounting accessories needed	No mounting accessories needed	No mounting accessories needed	_					
BTA-801 Wireless Adapter A-8278-057-B Mount Bracket	BTA-801 Wireless Adapter A-8278-057-B Mount Bracket	BTA-801 Wireless Adapter A-8278-057-B Mount Bracket	CA-WR855 Mount Adapter					
DWA-01D Digital Wireless Adapter A-8278-057-B Mount Bracket	DWA-01D Digital Wireless Adapter A-8278-057-B Mount Bracket	DWA-01D Digital Wireless Adapter A-8278-057-B Mount Bracket	DWA-01D Digital Wireless Adapter A-8278-057 Mount Bracket					
A-8278-057-B Mount Bracket	A-8278-057-B Mount Bracket	A-8278-057-B Mount Bracket	A-8278-057-B Mount Bracket					
 A-8278-057-B	A-8278-057-B	A-8278-057-B	A-8278-057-B					

* When using a battery from a third-party manufacturer to operate the camcorder, the BTA-801 or DWA-01D adapter is recommended instead of the CA-WR855.





Use of Sony wireless devices in the United States of America is regulated by the Federal Communications Commission as described in Parts 15 and 74 of the FCC regulations. Users authorized thereby are required to obtain an appropriate license.





Sony Electronics Inc. 1 Sony Drive Park Ridge, NJ 07656 click: sony.com/proaudio

A-1079-E (MK10454V3)