

### **AMPEG BASSAMP SERIES BASS COMBOS**

Portability meets sonic flexibility in these bass combos that feature 3-band EQ, balanced line output, padded input options, aux input/ headphone out, all-steel chassis and 60° tilt-back



designs. All models except BA-108 offer Bass Scrambler SVT-type distortion; BA-115/BA-210 adds Ampeg's Ultra Hi/Lo tone shaping.

	DESCRIPTION	PRICE
BA-108	. 1x8", 20W	99.99
	. 1x10 <sup>''</sup> , 40W	
BA-112	. 1x12", 75W	299.99
BA-115	. 1x15", 1" tweeter, 150W	399.99
BA-210	. 2x10", 1" tweeter, 450W	499.99





AMPEG PRO NEO SERIES BASS CABINETS These lightweight, yet durable bass cabs are purpose-designed to handle the power of modern high-output bass heads. All models feature US-made Eminence® neodymium LF drivers and Eminence APT:50 HF drivers with L-Pad level control for controlling the HF driver/LF driver mix, allowing you to create your ideal bass tone. PN210HLF offers a "kickback" chassis design for use as a personal floor monitor.

ITEM	DESCRIPTION	PRICE
PN115HLF	1x15" bass speaker cabinet, 28Hz-10kHz, 575W @ 8Ω	879.99
PN210HLF	2x10" bass speaker cabinet, 40Hz-10kHz, 550W @ 8Ω	879.99
PN410HLF	4x1" bass speaker cabinet, 38Hz-10kHz, 850W @ 8Ω	.1249.99





by the iconic B-15, the Portaflex Series' matching amps and cabs have a flip-top

design, allowing you to store accessories inside. The amps feature dedicated DI and FX loops, onboard compressor/limiter and switching power supplies. The cabs feature a 1" HF compression driver with L-Pad level control, except PF-115LF. Covered in black diamond Tolex.

ITEM	DESCRIPTION	PRICE
PF-350	Bass amp head, 350W @ 4Ω	299.99
PF-500	Bass amp head, 500W @ 4Ω	399.99
PF-800	Bass amp head, 800W @ 4Ω	599.99
PF-115LF	1x15" flip-top cab, Eminence® driver, 400W @ 8Ω	349.99
PF-115HE	1x15" flip-top cab, Eminence® driver, 450W @ 8Ω	399.99
PF-210HE	2x10" flip-top cab, Eminence® drivers, 450W @ 8Ω	399.99
PF-410HLF	4x10" flip-top cab, Eminence® drivers, 800W @ 8Ω	549.99

## Ampeg



## AMPEG SVT PRO SERIES **HYBRID BASS AMP HEADS**

These rackmountable amp heads are all about tone - fat, classic.

all-tube bass tone. Ranging from 300W-1000W these tone monsters offer a midrange center frequency control for 5 distinct "voices". Further tonal tweaking is available via the footswitchable onboard 9-band graphic EQ that can be used as a second channel. SVT-3PRO features Tube Drive Control and tube protection, input pad, bright switch, mute switch and tuner output. SVT-4PRO offers defeatable Optocoupler limiters, variable 0-7:1 compressor and internal 24dB/octave crossover while the 1000W SVT-7PRO includes a footswitchable FX loop, removable rack ears and transformer balanced line output. All models offer Ultra High and Ultra Low boosts as well as 1/4" and Neutrik speakON connectors.

ITEM	DESCRIPTION	PRICE
SVT3PR0	Bass amp head, 450W @ 4Ω	1099.99
SVT4PR0	As above, 2x490W @ 4Ω	1549.99
SVT7PR0	As above, 1000W @ 4Ω	799.99

## AMPEG CLASSIC SERIES BASS SPEAKER

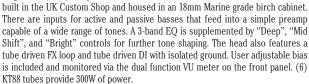
**CABINETS** These bass cabs are the perfect companion to your head, combining classic Ampeg tone with a ported design to provide the rich, full low end with fast transients that you need to thump through a mix. Durable heavy-duty Baltic Birch plywood enclosures host 12" Eminence® LF drivers matched to a 3-way level control (SVT112AV/ SVT212AV) or 10" custom-designed speakers (SVT810AV). SVT810AV offers 1/4" and Neutrik® speakOn connectors.



1		
ITEM	DESCRIPTION	PRICE
SVT810AV	8x10" cabinet, 2x400W stereo @ 2x8Ω, 800W mon	o @ 4Ω1249.99
SVT112AV	1x12" cabinet, 300W @ 8Ω	499.99
SVT212AV	2x12" cabinet, 600W @ 4Ω	699.99

## ASHDOWN ENGINEERING CTM-300 TUBE BASS HEAD The Classic Tube

Magnifier (CTM) amplifiers are hand



ITEM	DESCRIPTION		PRICE
CTM-300	Tube bass amp head	, 300W	2699.99





## ASHDOWN ENGINEERING ABM EVO III SERIES BASS AMPS These

575W bass amps are available in head-only or combo variations. Three rotary EQ controls provide 20dB of cut and boost and are complemented by two pairs of sliders offering 15dB cut and boost. The EQ section is switched and controllable via footswitch. The single input is switchable between passive and active with a blend of solid state and tube preamps stages which can be preset and selected by footswitch. They also feature a sub-harmonic generator which reproduces the signal an octave below the original and can be blended with the original signal. Front panel mounted DI out with pre or post EQ switching, sub-bass output, tuner output, effects loop and line input. The ABM-500-III is a head mounted in a cabinet. The ABM-500-RC-EVO-III is the rackmount version, and the ABM-900-EVO-III is a 2x575W stereo model.

ITEM	DESCRIPTION	PRICE
ABM-500-EV0111	Bass amp head, 575W, in cabinet	799.99
ABM-900-EV0111	Bass amp head, 2x575W stereo, in cabinet	999.99























































































## FENDER RUMBLE SERIES BASS

COMBO AMPS A leap forward in portable amp design, these tiny, yet powerful combos combine classic Fender sound with modern functionality. All except RUMBLE-15 and RUMBLE-25



offer footswitchable overdrive and versatile 3-button voice palette that delivers buckets of powerful tone ranging from vintage to modern. Other features include classic black/ silver Fender styling, soft-touch radio knobs and a removable front grille.

ITEM	DESCRIPTION	PRICE
RUMBLE-15-V3	. 15W, 1x8" Fender Special Design speaker	79.99
RUMBLE-25	. 25W, 1x8" Fender Special Design speaker, Overdrive/Contour	99.99
RUMBLE-40	. 40W, 1x10" Fender Special Design speaker,	
	Overdrive/Contour/Bright/Vintage	.199.99
RUMBLE-100	. 100W, 1x12" Eminence® ceramic magnet speaker,	
	Overdrive/Contour/Bright/Vintage	.299.99
RUMBLE-200	. 200W, 1x15" Eminence® ceramic magnet speaker,	
	Overdrive/Contour/Bright/Vintage	.399.99
RUMBLE-500	. 500W, 2x10" Eminence® ceramic magnet speakers,	
	Overdrive/Contour/Bright/Vintage	.499.99





FENDER RUMBLE SERIES BASS AMPLIFIERS Lighter and louder than ever, these re-designed bass amplifier heads offer versatile tone-shaping capabilities. Both models' voicing palette offers switchable Bright, Contour (low-end shaping) and Vintage voicing options, as well as overdrive, for when your tone needs a little 'grunt' for added power. Onboard 4-band EQ allows you to dial in your tone exactly the way you like it. Other features include XLR direct output with ground lift, 1/8" stereo headphone jack forsilent practice, soft-touch radio knobs, and a padded tote bag. The matching  $8\Omega$  speaker cabinets are constructed from lightweight yet durable plywood and feature the patented Magnetic Rumble Head Attachment System as well as premium HF compression tweeters, pop-out casters for easy transport, 1/4" parallel and Speakon® connectors, removable front grille and Eminence® drivers.

ITEM	DESCRIPTION	PRICE
RUMBLE-200-HEAD	.200W bass amplifier head	299.99
RUMBLE-500-HEAD	.500W bass amplifier head	399.99
RUMBLE-115-CAB	. 1x15", 600W bass speaker cabinet	299.99
	4x10", 1000W bass speaker cabinet	



FENDER BASSMAN® PRO SERIES AMPS This classic amp combines durability with clear sound and transport-friendly features. All cabinets offer Eminence® Neodymium speakers, plywood construction, 40Hz-15khz response, and both 1/4" and Speakon connectors. Both Bassman® heads offer a 12AX7based tube preamp section, effects loop, Speaker Output Mute (for silent recording), and Fender Automatic Bias for monitoring/adjustment of output tubes. The 100T head includes switchable output power that maintains identical tone at the 100W or 25W setting - no power soak required.

ITEM	DESCRIPTION	PRICE
BASSMAN-100T	. 2-channel, 100W/25W, selectable impedance,	
	FX loop, tube bass head with footswitch	1449.99
SUPER-BASSMAN	. 2-channel, 300W, selectable impedance,	
	FX loop, tube bass head with footswitch	1799.99
Speaker Cabinets	• *	
	.350W bass cabinet, 8Ω, 1x15" neodymium	649.99
	.500W bass cabinet, 8Ω, 4x10" neodymium	
	.1600W bass cabinet, $4\Omega$ , $6x10$ " neodymium	
	1000W hass cabinet 4Q 8x10" neodymium	





GALLIEN-KRUEGER RB AMP HEADS a gate-induced valve effect (G.I.V.E.) technology gives these amp heads their distinct sound. All models feature active 4-band EQ, effects loop, XLR out, and impressive voicing filters.

ITEM	DESCRIPTION	PRICE
700RB-II	. 480W (4Ω), 50W horn biamp system	649.00
1001RB-II	. 700W (4Ω), 50W horn biamp system	749.00
2001RB	. Dual 540W (2 $\Omega$ ) or 1080W bridge (4 $\Omega$ ),	
	dual 50W horn biamp system	1349.00



GALLIEN-KRUEGER MB BASS AMPLIFIER HEADS These bass amps feature 4-band active EQ, XLR out with pre/post EQ, headphone/line out, and Speakon output. CX or MBE series enclosures are a perfect match for MB heads.

ITEM	DESCRIPTION	PRICE
MB200	Bass amp, 200W @ 4Ω,	299.00
MB500	Bass amp, 500W @ 4Ω,	499.00
MB800	Bass amp, 800W @ 4Ω	699.00
MB-FUSION-500	Bass amp with all-tube preamp, 500W @ 4Ω	699.00



GALLIEN-KRUEGER CX SERIES BASS CABINETS These lightweight, compact cabinets are full of classic GK tone and are an ideal match for MB series bass heads. Proprietary ceramic drivers are matched with the same high frequency transducer used in MB Series II combos and MBP enclosures to faithfully reproduce your bass tone. All models include speakON and 1/4" connectors and horns with defeat switches. The CX410 is available in  $4\Omega$  or  $8\Omega$  configurations, contact your Sales Pro today for more information.

ITEM	DESCRIPTION	PRICE
CX115	. 1x15" bass speaker cabinet, 300W,	349.00
CX210	. 2x10" bass speaker cabinet, 400W,	349.00
CX410	.4x10" bass speaker cabinet, 800W	499.00



GALLIEN-KRUEGER MB SERIES BASS COMBO AMPS All models feature GK's legendary voice-shaping capabilities via a Contour control and 4-band active EQ. Other shared features include a digital power amp, headphone output, Chain output for linking multiple MB amps, -10dB input pad, 1/8" aux input, and XLR direct out. All except MB112-II and MB110 offer a switchable tweeter to further shape the amp's voice.

ITEM	DESCRIPTION	PRICE
MB110		278.60
	200W, 1x12"	
MB115-II	200W, 1x15", with horn	499.00
MB210-II	500W, 2x10" neodymium, with horn	699.00
MB212-II	500W, 2x12" neodymium, with horn	799.00
MB410	500W, 4x10" neodymium, with horn	899.00









EDEN ELECTRONICS WORLD TOUR BASS AMPS These Bass amps are built using military-style modular construction to provide greater reliability and easy field service. These amps produce warm tone that lets the sound of your fingers and your bass come through with little tweaking of settings. Has 5-way parametric EQ, switchable automatic compression, FX loop, DI with ground lift, stereo aux inputs and headphone output on all models.

ITEM	DESCRIPTION		PRICE
WT550	. Bass amp head,	500W @ 4Ω	899.99
WT800	Bass amp head,	2x440W @ 4Ω1	499.99



ORANGE TERROR SERIES BASS AMPLIFIERS Available as either a head or a combo amp, the 500W-1000W Terror Bass amps combine a tube preamp and solid-state Class 'D' power section to create a compact, powerful amplifier. TB500C includes (2) 12" speakers; TB500 and TB1000 feature switchable 4 or 80hm impedance, direct out, and include a padded gig bag.

ITEM	DESCRIPTION	PRICE
BT500C	500W, 2x12" combo bass amp	1549.00
BT500-H	500W, $4\Omega/8\Omega$ , bass head	899.00
BT1000H	1000W, $4\Omega/8\Omega$ , bass head	1049.00



amplifier is vintage-inspired, but full of modern tones. Utilizing a short signal path for clear tone this head uses (4) 6550/KT88 tubes to create floor-shaking gain and volume. Other features include dual output, slave out, and easy-to-use controls.

ORANGE AMPLIFICATION AD-200B MKIII BASS HEAD This 200W tube bass

ITEM	DESCRIPTION	PRICE
AD200B	200W, 4Ω/8Ω, tube bass head	2399.00





ORANGE AMPLIFICATION BASS SPEAKER CABINETS Rugged and powerful, these bass cabs can handle any size gig. OBC series features 13-ply high-density birch plywood construction and vibration-fighting design. SP series is ultra-portable and combines a ported Isobaric cabinet design with lightweight neodymium speakers.

ITEM	DESCRIPTION	PRICE
OBC115	400W, 8Ω, 1x15" bass cabinet	659.00
OBC410	600W, 8Ω, horn, 4x10" bass cabinet	999.00
OBC810	1200W, 8Ω, 8x10" bass cabinet	2099.00

# lbanez





IBANEZ PROMETHEAN SERIES BASS AMPLIFIERS Designed for the working musician, these easy-to-operate bass amps pack useful features and punchy sound into a small, made-for-travel box. All heads and combos feature a limiter, mute switch, tuner output, 3- or 6-band EQ, and Vibe or Phat coloration control for selecting vintage or modern tones.

ITEM	DESCRIPTION	PRICE
Bass Heads P300H	. 300W, 3-band EQ	.299.99
	. 250W, 8Ω, 4x10" ceramic speakers	
	. 300W, 1x10" neodymium speaker	

## tc electronic

BH-500

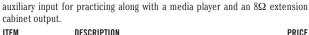


TC ELECTRONIC TONEPRINT BASS AMPS These tiny heads contain huge and infinitely variable sound. All models have on-board tuner, pre/ post preamp balanced XLR outputs, studio quality headphone amp and support active or passive pickups to get the best tone from your bass. The line features integrated TonePrint technology that allows you to load signature bass effects in seconds, as well as "Intelligent Tone Contouring" which operates at multiple frequencies simultaneously, resulting in a more musical EQ than standard designs. BH500 adds TweeterTone, TubeTone, SpectraComp (3-band multi-compression), Aux Inputs for rehearsal and three memory locations to its 500W of thumping power.

ITEM	DESCRIPTION	PRICE
BH-250	250W head, TonePrint	.299.99
BH-500	500W head, Toneprint	.499.99

## TC ELECTRONIC BG SERIES BASS COMBO

AMPS Light and portable, these 250W amps are packed to the gills with awesome - including TonePrint® functionality which allows you to load free signature effects designed by an everexpanding roster of artists into your amp. The intelligent Tone Controls are specifically tuned for bass frequencies as is the tuner, which can handle 4-, 5- or 6-string basses. Other features include passive/active pickup switch to compensate for different instrument output levels,



ITEM	DESCRIPTION	PRICE
BG250-208	250W, 2X8"	499.99
BG250-210	. 250W, 2X10"	549.99
BG250-115	. 250W, 1X15"	399.99













































BG250































































BASS-STRATEGY-HEAD



MESA ENGINEERING ALL-TUBE BASS HEADS These surprisingly lightweight bass amps feature an entirely tube-driven circuit to deliver the warm, massive tone that only tubes can provide. The Strategy Eight:88 and Prodigy 4:88 both feature Mesa's patented Multi-Watt<sup>TM</sup> technology allowing you to run the amps at full and half power to accommodate your volume needs without changing your tone. The amps have an adjustable bias control with an LED indicator to accommodate the wider tolerances of the KT88 power tubes. They are fan cooled, have a balanced XLR DI out with ground lift, fully buffered effects loop, tuner output with mute switch, footswitchable solo level control, and include a slip cover.

ITEM	DESCRIPTION	PRICE
BASS-PRODIGY-HEAD	Tube bass head, 250W/125W	1799.00
BASS-STRATEGY-HEAD	Tube bass head, 465W/250W/125W	2399.00



MESA ENGINEERING POWERHOUSE™ BASS CABINETS These innovative bass cabinets provide superb musical versatility and player convenience via weightreducing Aviation Style Bracing, rearpanel Player Control Network<sup>TM</sup> which adds stylistic versatility and gig-friendly convenience, and the Tilt and Roll<sup>TM</sup> Transport System for easy portability.



ITEM	DESCRIPTION	PRICE
POWERHOUSE-STDRD1200	. 1x15"/4x10", 1200W, metal grille	1599.00
POWERHOUSE-STND-4X10	. 4x10", 600W, metal grille	1099.00
POWERHOUSE-TRAD-1X15	. 1x15", 600W, cloth grille	599.00
POWERHOUSE-TRAD-4X10	. 4x10", 600W, cloth grille	899.00



MESA ENGINEERING WALKABOUT® SCOUT™ 1X12 This unique bass combo provides 300W of MOSFET power driven by 6 tubes. The amplifier section can be removed and used as a separate amp head. The cabinet features a front 12" neodymium speaker, and a downward-firing 8" passive radiator. Tone shaping controls include gain, active bass and treble, passive mid, and a 3-band parametric EQ. It has an effects loop with hard bypass switch, balanced line output with level control and ground lift, and (2) 1/4" speaker outputs.

ITEM	DESCRIPTION	PRICE
WALKABOUT-SCOUT-1X12	Bass combo amp, $300W\$	1599.00



PEAVEY TOUR™ TNT/TKO COMBOS Features include bright switch, active/passive switch, contour, 2-band EQ, defeatable 7-band graphic EQ, FX loop, footswitch input, master volume, switchable DDT speaker protection, and Class 'D' power section.

ITEM	DESCRIPTION	PRICE
TOUR-TNT-115	1x15" with HF tweeter, 600W	599.99
TOUR-TKO-115	1x15" with HF tweeter, 400W	469.99

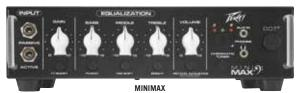


## PEAVEY HEADLINER BASS AMP AND SPEAKER CABINETS

1000W of power course through this amp, providing huge sound from a portable 10lb rackmountable head. The 7-band graphic EQ provides up to 15dB of boost/cut at frequencies specially selected for bass. Shape your tone even further via the low and high shelf tone controls. Footswitchable Crunch adds vintage "tube sound" that only distorts high frequencies, preserving the thump of your instrument while the footswitchable optical compressor evens out the dynamics. Other features include Bright/Contour switches, effects loop, master volume, headphone output, XLR DI, active/passive pickup switch and DDT<sup>TM</sup> clip-eliminating speaker protection circuitry. The matching speaker cabinets provide clear, reliable sound, courtesy of their premium loudspeakers.

ITEM	DESCRIPTION	PRICE
HEADLINER-1000	1000W bass amplifier head	449.99
HEADLINER-115	1x15" bass speaker cabinet	249.99
HEADLINER-210	2x10" bass speaker cabinet	199.99
	4x10" bass speaker cabinet	





## PEAVEY MINIMEGA/MINIMAX BASS AMPLIFIER HEADS

Full of classic Peavey tone, these tiny heads provide massive, earth-shaking bass tones. Both models offer psychoacoustic low end enhancement for distortion-free bass, DDT speaker protection, 3-band EQ (4-band for MiniMega) with Punch/Mid-Shift/Bright controls, onboard chromatic tuner and pre-gain with TransTube<sup>TM</sup> boost providing tonal shaping and tube-like warmth. I/O includes active/passive inputs, (2) twist-lock combo 1/4" outputs, effects loop, 1/8" Aux input for rehearsing and 1/8" headphone output for silent practice. MiniMega expands on these features with the addition of gain control with Crunch button, defeatable onboard compressor, semi-parametric Mid Q controls, Kosmos Bass Enhancement, MIDI footswitch input, user-definable surface color lighting and DI output with XLR & 1/4" connections, pre/ post switch, ground lift and pad.

ITEM	DESCRIPTION	PRICE
MINIMAX	400W bass amplifier head	299.99
MINIMEGA	1000W bass amplifier head	499.99



