

Shure Brothers Incorporated 222 Hartrey Avenue Evanston IL 60202-3696 U.S.A.

Model 55SH Series II User Guide

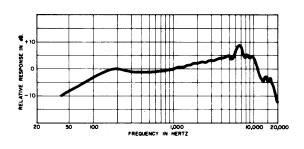
Features

- Classic appearance, yet modern performance
- Frequency response effective for speech or vocal and instrumental music
- Cardioid directional pattern especially suited for optimum performance in adverse acoustic environments
- Shock-mounted cartridge minimizes standtransmitted noise, ensures quiet operation
- Rugged die cast case and mechanical design for reliability under rigorous conditions
- Self-tensioning swivel mount, permits tilting through 45° forward and 80° backward

SPECIFICATIONS

Туре

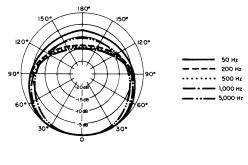
Dynamic



TYPICAL FREQUENCY RESPONSE FIGURE 1

Polar Pattern

Cardioid (unidirectional), uniform with frequency, symmetrical about axis (see Figure 2)



TYPICAL POLAR PATTERNS FIGURE 2



Printed in U.S.A.

GENERAL

The Model 55SH Series II provides the Shure classic UNIDYNE[®] II design coupled with entirely new acoustic components to meet today's performance standards. This microphone is particularly excellent for vocal pickup with its characteristic Shure presence peak.

The 55SH Series II has a cardioid (unidirectional) polar pickup pattern that minimizes sound pickup from the rear of the microphone. Because of this characteristic, the Model 55SH Series II can be used closer than usual to loudspeakers without creating feedback problems and will provide very satisfactory operation under adverse acoustic conditions where an omnidirectional microphone may not function properly.

The 55SH Series II has a low–impedance balanced output designed for connection to microphone inputs rated at 75 to 300 ohms. An effective new cartridge shock mount reduces stand noise; and an On/ Off switch is supplied on the attached self–tensioning swivel that mounts on a stand with a $\frac{5}{8}$ "–27 thread.

This microphone is ideal for excellent quality public address or theater–stage sound systems, as well as for broadcasting, recording, and other sound applications where a stand–mounted microphone with a classic look is desirable.

Impedance

Microphone rating impedance is 150 ohms (270 ohm actual) for connection to microphone inputs rated at 75 to 300 ohms

Output Level (at 1,000 Hz)

Open Circuit Voltage –78.0 dB (0.13 mV) 0 dB = 1 volt per microbar

Phasing

Positive pressure on the diaphragm produces positive voltage on pin 2 relative to pin 3 of the output connector

Switch

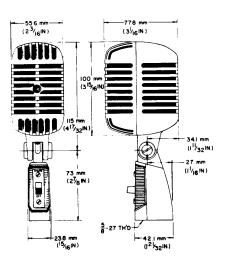
Built–in On/Off switch, integral part of swivel mount connector Three pin professional type, designed to mate with Cannon XL series, Switchcraft A3 (Q.G.) series, or equivalent

Case

Chrome-plated die casting

Dimensions

See Figure 3



OVERALL DIMENSIONS FLGURE 3

Net Weight

625 grams (22 oz)

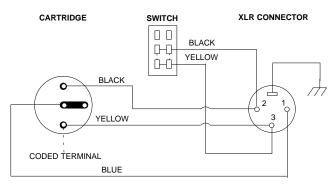
Certifications

Conforms to European Union directives, eligible to bear CE marking; meets European Union EMC Immunity Requirements (EN 50 082–1, 1992); RF radiated (IEC 801–3); ESD (IEC 801–2); EFT (IEC 801–4).

PHASING

To test two microphones and/or their cables for proper phasing, connect them to an amplifier and talk or sing into them while holding them three or four inches apart. The sound from the speakers should be the same when talking into either microphone or directly between them if they are in phase with each other. If the sound drops drastically, or if a dead spot is found when talking between the two microphones, either the microphones or their cables are out of phase. All cables and microphones should be tested in this manner to ensure that they are in phase with each other.

To change the phase of a low–impedance microphone cable, either use a Shure A15PRS Switchable Phase Reverser or interchange the wires connected to pins 2 and 3 of the connector. To change the phase of a microphone, the microphone cartridge leads must be interchanged (see Figure 4.) This should be performed by your dealer, the Shure Factory Service Department, or other qualified service personnel.



INTERNAL CONNECTIONS FIGURE 4

OPTIONAL ACCESSORIES

Desk Stand	. S37A, S39A
Line Matching Transformer	A85F, A95UF
Cable and Plug Assembly C25B, C25E, C25J	
REPLACEMENT PARTS	
Cartridae	R115

On/Off Switch RK32S
Plug Element RK169F

For additional service or parts information, please contact Shure's Service department at 1-800-516-2525. Outside the United States, please contact your authorized Shure Service Center.

SHURE

The Sound of Professionals...Worldwide™

Shure Brothers Incorporated 222 Hartrey Avenue, Evanston IL 60202-3696