Lowell VARI-RACK® (14-21"D)

Description:

Custom Fit: The VARI-RACK® is engineered for versatility as it sports an innovative design that allows the depth to be selected during set-up (anywhere between 14" and 21"D). The four corner post rails have a scale printed in rack unit increments to facilitate trimming if a custom height is desired. And the narrow (19.214") width creates a slim footprint for mounting standard 19"W EIA equipment in narrow spaces. An assortment of options enables the VARI-RACK to adapt to a variety of applications. It's the ideal solution for rackmounted equipment in custom cabinetry or credenzas, under counters or desks, or in any narrow or shallow open area.

Robust Frame: The VARI-RACK will support loads up to 400 lbs. Corner post mounting rails are 11-gauge steel tapped 10-32. Base and top sections are 14-gauge steel. Rack models with a height of 30, 38 or 44 rack units include two side support brackets for torsional rigidity.

Assembly: Although the rack ships knocked down, the base and top are pre-assembled to speed installation — only the depth adjustment is needed. Adjustment brackets are printed with a scale (inches, millimeters, rack units) and can be pinned in EIA increments or secured along a slot to accommodate custom sizes. Includes 5/16" hex nuts and 10-32 x 1/2" flathead screws, and 10-32 hex nuts for pinning EIA depths.

Features:

- Removable top knockout panel with .5" knockout for wireless antennaes, .75"-.5" and 1.5"-1" knockouts for conduit.
- Openings in top and base are determined by pinning depth of inner adjustment brackets.
- Each top and base section has a vented front for natural heat dissipation.
 There is also a center cutout (with cover) to mount low voltage Decorastyle switches (order switches separately).
- · Ships knocked down for freight economies.
- · Made in the USA with 100% certified US steel. Black finish.

Optional: (order separately)

- Front Door (LVR-FD series): The front door (solid steel or steel frame with smoked Plexiglas insert) is for a rack set to any depth. It sits 1.38" from frame and mounts left or right (without drilling). Includes key lock.
- Rear Access Cover (LVR-RAC series): The rear access cover is suitable
 for a rack set to any depth. It has vents at the top and bottom for passive
 heat dissipation and includes a key lock for security. The rear access cover
 will accept fan panel model FWI-KIT (2 qty.) or FW2-RD (1 qty.) order
 separately.
- Vented Side Panels (LVR---SP series): Side panels are designed for a
 rack set to 21"D. The 22"D panel extends 1" beyond rack (.5" front, .5"
 rear). Each panel is .625" thick, increasing overall rack width to 20.5". The
 18-ga. steel panels feature top and bottom vents and recessed side handles. They can be secured with screws. Sold in pairs.
- Skirted Mobile Base (LVR-MB21): Mobile base can be ordered for a rack set to 21"D. The 14-ga. steel skirted design hides (4) 3" swivel casters and increases rack height by 4.25".
- Skirted Mobile Base for Fine Floors (LVR-MB21F): Mobile base can be
 ordered for a rack set to 21"D. The 14-ga. steel skirted design hides (4) 3"
 swivel casters and increases rack height by 4.25". Casters have a special
 formula rubber tread that won't mar floors and a tough polyolefin core that
 helps absorb shocks.
- Middle-depth Rails (LVR-RRT series): The 11-ga. steel mounting rails support rear of rackmounted equipment. The rails are specially engineered with a thin flange to fit the VARI-RACK. Sold in pairs.
- Cable Chase (LVR44-21-CC3): 3"W raceway for cable management is designed to fit a 44U rack set to 21"D.
- Protective Runner Kit (PRK): Set of 4 plastic glides help protect wood when rack is placed inside a credenza or custom millwork.
- Swivel Casters (LVR-C3S series): Casters are suitable for a rack set to any depth. Available as 4 swivel, or 2 swivel and 2 swivel-locking.
- Swivel Casters for Fine Floors (LVR-C3SF series): Casters are suitable
 for a rack set to any depth. Special formula rubber tread won't mar floors
 while the tough polyolefin core helps absorb shocks. Available as 4 swivel,
 or 2 swivel and 2 swivel-locking.



Optional:



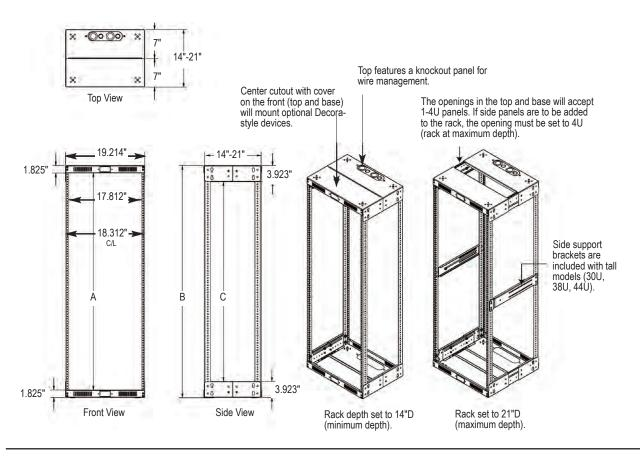
Note: To avoid tipover, use caution when loading or moving a rack mounted on a mobile base or casters.



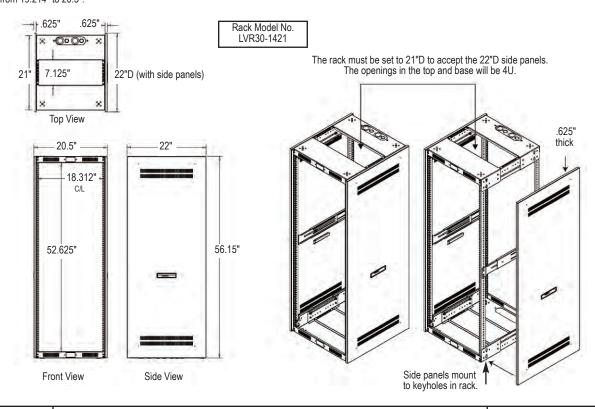
©2010 Lowell Manufacturing Company, 100 Integram Dr., Pacific MO 63069. Phone–800.325.9660 Fax—636.257.6606. Lowell makes every effort to provide accurate information while reserving the right to change specifications and/or improve manufacturing methods without notification. (lowellmfg.com)



Lowell VARI-RACK® (14-21"D)



Optional Side Panels: Side panels extend 1" beyond rack (.5" front, .5" rear). Each side panel is .625" thick; two side panels will increase overall rack width from 19.214" to 20.5".







Model: LVR-series

Lowell VARI-RACK® (14-21"D)

A&E Specifications:

Open frame rack shall be Lowell VARI-RACK® Model ______. Rack shall measure 19.214"W and have a variable depth of 14 to 21 inches. Panel space height shall be ______ rack units for mounting EIA standard components. Corner post mounting rails shall be 11-gauge steel imprinted with rack unit increments. Rack shall ship knocked down and feature pre-assembled base and top sections. Base and top shall provide variable and pinned depth adjustment in inches, millimeters, and rack unit increments. Rack shall be finished in black powder epoxy and include assembly and panel mounting hardware. Models 30 rack units and taller shall include one pair of side support brackets.

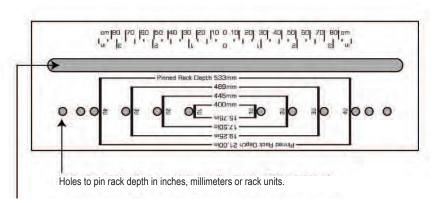
[Optional: Rack shall include one pair of side panels Model _____, which shall be 22"D and mount to the rack set to the maximum expansion depth of 21". Panels shall include recessed handles for lift off access and shall mount to keyhole open-

ings in rack. Rack shall include front door Model	Rack shall include
rear access cover Model Rack shall include of	ne-pair of middle depth
mounting rails Model, four adjustable support	brackets and hardware.
Rack shall include mobile base Model Rack sh	all include swivel casters
Model Rack shall include protective runner k	it Model to pro-
tect cabinetry. Rack shall include skirted mobile base Mo	del Rack shall
include 3"W cable chase Model]	

Rack Depth Adjustment:

The VARI-RACK features inner brackets in the top and base that are imprinted with a scale (inches, millimeters, rack units). The brackets can be secured along a variable slot or pinned in EIA increments. The top and base assemblies are shipped in the 14"D position. To extend the top and base to a different depth, remove the four screws/nuts, expand to the desired depth and reinsert the screws/nuts. The 5/16" hex nuts may also need to be loosened and secured.

Note: if side panels are used, the pinning depth must be set to the 4U position to ensure the rack is fully extended (21"D).



Slot to set rack depth in alternate sizes.



Lowell VARI-RACK® (14-21"D)

	"A"	"A"	"A"	"B"	"C"			Side Support	Corner	
Model No.	Description	Rack Units*	Panel Space	Overall H	Inside Side H	Overall W	Overall D**	Brackets	Mtg Rails	
Racks:										
LVR8-1421	Lowell VARI-RACK®	8	14.125"	17.841"	9.931"	19.214"	14-21"	0	4	
LVR14-1421	Lowell VARI-RACK®	14	24.625"	28.341"	20.431"	19.214"	14-21"	0	4	
LVR22-1421	Lowell VARI-RACK®	22	38.625"	42.341"	34.431"	19.214"	14-21"	0	4	
LVR30-1421	Lowell VARI-RACK®	30	52.625"	56.341"	48.431"	19.214"	14-21"	2	4	
LVR38-1421 LVR44-1421	Lowell VARI-RACK® Lowell VARI-RACK®	38 44	66.625" 77.125"	70.341" 80.841"	62.431" 72.931"	19.214" 19.214"	14-21" 14-21"	2 2	4	
LVK44-1421	LUWEII VARI-RACK	44	11.120	00.041	12.931	19.214	14-21		4	
Optional Front Door: Front door (solid steel or steel with smoked Plexiglas insert) can be used with rack set to any depth.										
LVR-FD-8	LVR Front Door (solid)	8		•		•				
LVR-FD-8P	LVR Front Door (Plexiglas)	8								
LVR-FD-14	LVR Front Door (solid)	14								
LVR-FD-14P	LVR Front Door (Plexiglas)	14								
LVR-FD-22	LVR Front Door (solid)	22								
LVR-FD-22P	LVR Front Door (Plexiglas)	22								
LVR-FD-30	LVR Front Door (solid)	30								
LVR-FD-30P LVR-FD-38	LVR Front Door (Plexiglas) LVR Front Door (solid)	30 38								
LVR-FD-38P	LVR Front Door (Solid) LVR Front Door (Plexiclas)	38								
LVR-FD-44	LVR Front Door (Flexiglas)	44								
LVR-FD-44P	LVR Front Door (Plexiglas)	44								
LVIC-I D-TTI	EVITTIONE DOOF (Floxiglas)	77								
	Access Cover: Vented, locking	ng rear access	cover can be us	sed with rack s	et to any depth.					
LVR-RAC-8V	LVR Rear Access Cover	8								
LVR-RAC-14V	LVR Rear Access Cover	14								
LVR-RAC-22V	LVR Rear Access Cover	22								
LVR-RAC-30V	LVR Rear Access Cover	30								
LVR-RAC-38V	LVR Rear Access Cover	38								
LVR-RAC-44V	LVR Rear Access Cover	44								
Ontional Side F	Panels: Rack must be set to 2	21"D to accept	side nanels whi	ich extend 1" h	evond rack (5" fr	ont 5" hack)				
LVR8-21SP	LVR Side Panels (1-pr)	8	. ordo parrolo will	on extend 1 b	cyona rack (.o m	ont, to buony.	22"			
LVR14-21SP	LVR Side Panels (1-pr)	14					22"			
LVR22-21SP	LVR Side Panels (1-pr)	22					22"			
LVR30-21SP	LVR Side Panels (1-pr)	30					22"			
LVR38-21SP	LVR Side Panels (1-pr)	38					22"			
LVR44-21SP	LVR Side Panels (1-pr)	44					22"			
0 " "	5 4 5 " D " 1						" "" " 4 4 0	0.00.00		
1611 rails will fit	e Depth Rails: Rails are desi 22, 30, 38 or 44U rack; 24U r	igned to "float"	Within rack heig	nt. Select rails	that are shorter ti	nan rack. (100 4011 rails will f	rails Will fit 14, 2 it 441 knock)	2, 30, 38, or 44	U rack;	
			30 01 440 Tack,	320 Talls Will II	11 30 01 440 Tack,	400 Talls Will I	il 440 fack).			
LVR-RRT10 LVR-RRT16	LVR Rack Rails (1-pr) LVR Rack Rails (1-pr)	10 16								
LVR-RRT24	LVR Rack Rails (1-pr)	24								
LVR-RRT32	LVR Rack Rails (1-pr)	32								
LVR-RRT40	LVR Rack Rails (1-pr)	40								
EVICINITO	ETA NON Nailo (1-pi)	70								
Optional Cable	Chase: Cable chase is for ra	ack model no.	LVR44-1421 set	to 21"D.						
LVR44-21-CC3	LVR Cable Chase - 3"W									
Ondicard Make	Book Clabert have 10 4	nostore Deel	must b = ==11: 0:	("D	· · ·					
	Base: Skirted base with 4 c	asters. Kack i	riust be set to 21	I <i>D</i> .						
LVR-MB21	LVR Mobile Base									
Optional Mobile	Base for Fine Floors: Skir	ted base with	4 casters for fine	floors. Rack n	nust be set to 21"	D.				
LVR-MB21F	LVR Mobile Base for fine flo									
	rs: Set of casters (no base) of		ith rack set to an	y depth.						
LVR-C3S	LVR 3" Swivel Casters (4 st		Leader V							
LVR-C3SL	LVR 3" Swivel Casters (2 st	wivel, 2 swivel	-locking)							
Optional Casters for Fine Floors: Set of casters (no base) can be used with rack set to any depth.										
LVR-C3SF	LVR 3" Swivel Casters for f			ilii iaun sel lu d	лпу ч⊽рит.					
LVR-C3SFL	LVR 3" Swivel Casters for f			ckina)						
	2.77.0 0111701 0401010 101 11	110010 (2 0)	01, 2 3*****01-10	ig/						
Optional Protective Runner Kit: Set of 4 plastic glides can be used with rack set to any depth.										
PRK Protective Runner Kit										
*One rack unit = 1.	75"									



^{*}One rack unit = 1.75"

** Depth is determined when rack is set-up.