EVF-1122S/126

Single 12" Two-Way 120° x 60° Full-Range Loudspeaker System



Key Features:

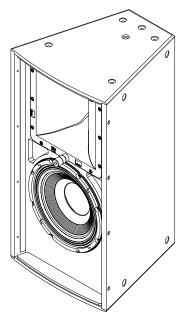
- ND2B 2" (51mm) Diaphragm, 1.4" (36mm) Exit
 Pure Titanium Compression Driver
- SMX2121 12" (305mm) LF Transducer with Fully Symmetric Drive
- Advanced 4th Order Crossover Network with HF Protection
- Coverage Pattern: 120° x 60° Constant Directivity™ 12" Rotatable Waveguide
- 98 dB Sensitivity, 131 dB Maximum SPL
- System Rating: 500W Continuous, (2000W Peak)
- Active Rating: LF400W/HF40W Continuous (1600W/160W Peak)
- (22) M10 Threaded Suspension Points
- PI Version Available with Gland Nut and Stainless Steel Grille

General Description:

The Electro-Voice® EVF-1122S/126 is a high power, 2-way loudspeaker system that can be used in a variety of applications where high quality sound reinforcement is required in a compact, lightweight package.

The EVF-1122S/126 utilizes the ND2B, a high output 2" titanium compression driver, coupled to a Constant Directivity™ 120° x 60° waveguide. The SMX2121 12" woofer used FEA optimization for motor, suspension, and electrical design for very low distortion, high efficiency, and maximum intelligibility at high SPL levels. The crossover uses steep 24 dB/octave slopes with equalization for very smooth response in vocal range, linear off-axis response, and a protection circuit for long term reliability.

The EVF-1122S/126 features make it ideal for many fixed install applications. The trapezoidal enclosure is constructed out of weather resistant birch, and coated with EVCoat™ for maximum protection from the elements. The unique acoustic and rigging design allows for vertical and horizontal clusters to be built using any combination of loudspeakers from the entire EVF & EVH Series, with 7 horn patterns to choose from and an assortment of Low Frequency and subwoofer loudspeakers, it gives you the tools to maximize flexibility of system design, no matter what the application and budget. The innovative input panel provides choice of phoenix style connector (included in all standard models) or the ability to add; a dual NL4 type connector cover plate or gland nut cover plate (for weatherizing applications). An externally accessible jumper selects passive or active operation. An available 70.7/100 Volt transformer kit simply mounts to the input panel for use in distributed systems. All these features give you the flexibility to do a large range of venues with fewer items in inventory and quickly support your customer's requirements.



Technical Specifications:

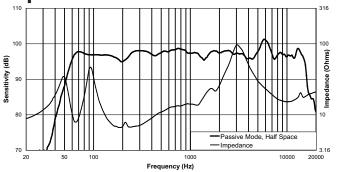
| Freq. Response ¹ (-3 dB): | 58 Hz - 16 kHz | |
|--------------------------------------|---|---|
| Freq. Range ¹ (-10 dB): | 49 Hz - 19 kHz | |
| Rec. Hipass Frequency: | 65 Hz | |
| Axial Sensitivity: | 98 dB (1W/1m) | |
| Max. Calculated SPL: | 131 dB | |
| Horizontal Coverage: | 120° (or 60°) | |
| Vertical Coverage: | 60° (or 120°) | |
| Power Handling: | 500W Continuous, 2000W Peak | |
| LF Transducer: | SMX2121, 12 in (305mm) Driver | |
| HF Transducer: | ND2B, 2 in (51mm) Compression Drive | |
| Crossover Frequency: | 1450 Hz | |
| Nominal Impedance: | 8 Ohms | |
| Minimum Impedance: | 6.0 Ohms | |
| Connectors: | (2) 4 Contact 10 AWG Phoenix/ EuroBlock Style Screw Terminal | PI Version - Gland Nut with Included Input Panel Cover |
| Enclosure Material: | 13 Ply Weather Resistant Birch | |
| Grille: | 16 GA Galva- nneal, Powder- coat, with Rotat- able Logo | PI Version - Stainless Steel with Hydrophobic Cloth |
| Suspension: | (22) M10 Threaded Points | |
| Dimensions (H x W x D): | 30.26" x 16.00" x 16.27" (768.6mm x 406.3mm x 413.3mm) | |
| Net Weight: | 63.1 lb (28.6 kg) | |
| Shipping Weight: | 73.4 lb (33.3 kg) | |
| Half Space Measurement | | |

¹ Half Space Measurement

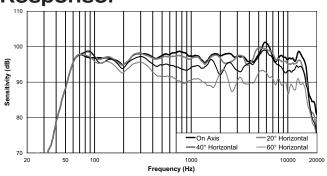


EVF-1122S/126 Loudspeaker System

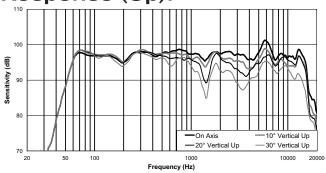
Frequency Response & Impedance:



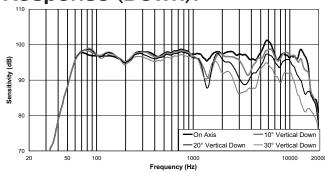
Horizontal Off Axis Frequency Response:



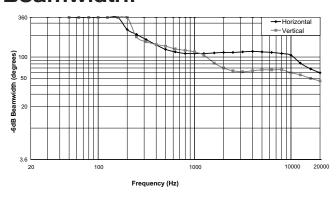
Vertical Off Axis Frequency Response (Up):



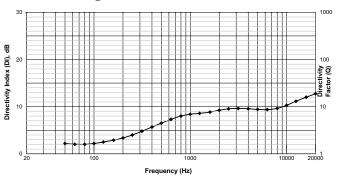
Vertical Off Axis Frequency Response (Down):



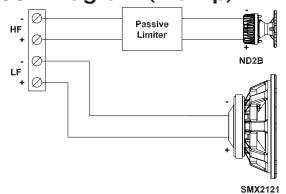
Beamwidth:



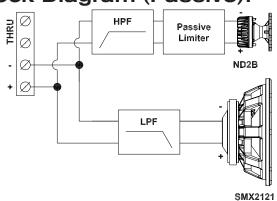
Directivity:



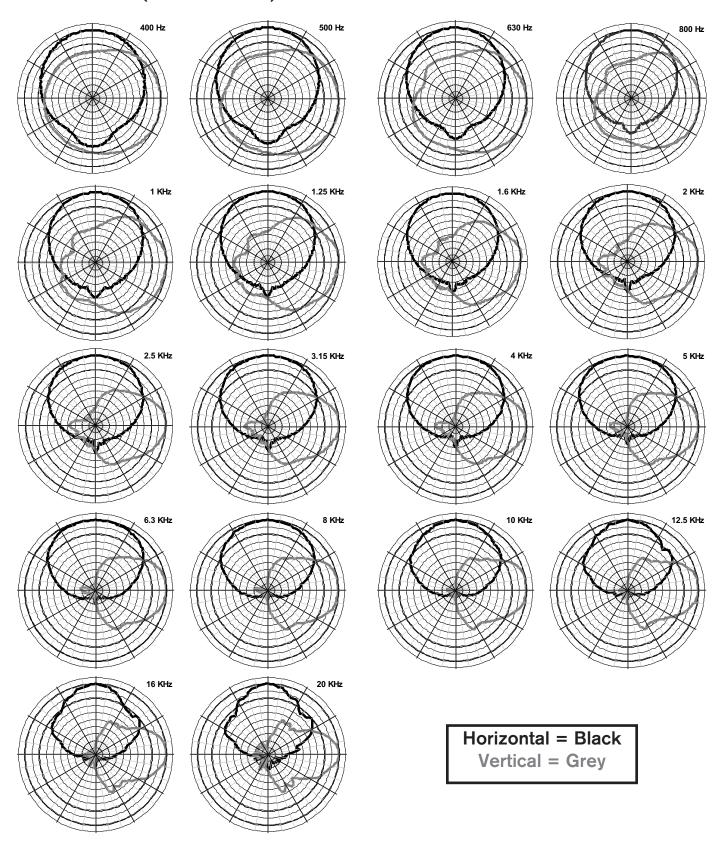
Block Diagram (Biamp):



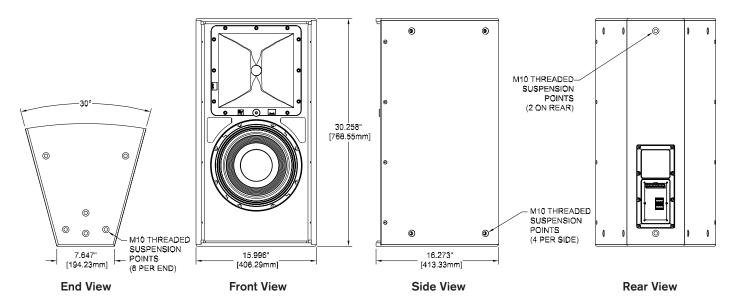
Block Diagram (Passive):



Polar Plots (1/3 Octave):



Dimension Drawings:



EVF-1122S/126 Part Numbers

- PRD000204-001 EVF-1122S/126-BLK, 120° x 60°, Black Finish PRD000204-002 EVF-1122S/126-WHT, 120° x 60°. White Finish
- PRD000204-003 EVF-1122S/126-PIB, 120° x 60°, Black Finish,
- Weather Resistant PRD000204-004 EVF-1122S/126-PIW, 120° x 60°, White Finish,
- **Weather Resistant**
- PRD000204-005 EVF-1122S/126-FGB, 120° x 60°, Black Finish, Weather Resistant Fiberglass
- PRD000204-006 EVF-1122S/126-FGW, 120° x 60°, White Finish, Weather Resistant Fiberglass

CAUTION /

This EVF Loudspeaker should be suspended overhead only in accordance with the procedures and limitations specified in the EVF/EVH Users Manual and possible manual update notices. This system should be suspended with certified rigging hardware by an authorized rigging professional and in compliance with local, state, and federal overhead suspension ordinances.

Performance Match

| renormance match | | |
|------------------|---------------|--|
| | PRD000199 | EVF-1122S/64, 60° x 40° Coverage |
| | PRD000200 | EVF-1122S/66, 60° x 60° Coverage |
| ١. | PRD000201 | EVF-1122S/94, 90° x 40° Coverage |
| ١. | PRD000202 | EVF-1122S/96, 90° x 60° Coverage |
| | PRD000203 | EVF-1122S/99, 90° x 90° Coverage |
| ١. | PRD000205 | EVF-1152S/43, 40° x 30° Coverage |
| | PRD000206 | EVF-1152S/64, 60° x 40° Coverage |
| | PRD000207 | EVF-1152S/66, 60° x 60° Coverage |
| ١. | PRD000208 | EVF-1152S/94, 90° x 40° Coverage |
| | PRD000209 | EVF-1152S/96, 90° x 60° Coverage |
| ١. | PRD000210 | EVF-1152S/99, 90° x 90° Coverage |
| | PRD000211 | EVF-1121S, 12" Bass Element |
| ١. | PRD000212 | EVF-1151S, 15" Bass Element |
| ١. | PRD000213 | EVF-1181S, 18" Bass Element |
| ٠. | F.01U.076.843 | CPS2.9, 120V Power Amplifier, 2 x 900W |
| ٠. | F.01U.076.844 | CPS2.12, 120V Power Amplifier, 2 x 1200W |
| | D170469 | CPS4.5, 120V Power Amplifier, 4 x 500W |

CPS4.10, 120V Power Amplifier, 4 x 1000W

Accessories

ACC000084-000 CDNL4, Cover Plate, Dual NL4 ACC000085-000 CSG, Cover Plate, Single Gland Nut ACC000086-000 CDG, Cover Plate, Dual Gland Nut ACC000087-000 TK-150, 70V Transformer, 150W

ACC000089-001 HRK-1B, Horiz. Rigging Kit, EVF, Black HRK-1W, Horiz. Rigging Kit, EVF, White ACC000089-002

ACC000090-001 HRK-2B, Horiz. Rigging Kit, EVF-SUB, Black ACC000090-002 HRK-2W, Horiz. Rigging Kit, EVF-SUB, White

ACC000091-001 HRK-3B, Horiz. Rigging Kit, EVH, Black

ACC000091-002 HRK-3W, Horiz. Rigging Kit, EVH, White ACC000092-001 VRK-1B, Vert. Rigging Kit, EVF, Black ACC000092-002

VRK-1W, Vert. Rigging Kit, EVF, White ACC000093-001 VRK-2B, Vert. Rigging Kit, EVF-SUB, Black

VRK-2W, Vert. Rigging Kit, EVF-SUB, White ACC000093-002 ACC000094-001 VRK-3B, Vert. Rigging Kit, EVH, Black

ACC000094-002 VRK-3W, Vert. Rigging Kit, EVH, White

Electro-Voice®

12000 Portland Avenue South, Burnsville, MN 55337 Phone: 952/884-4051. Fax: 952/884-0043

www.electrovoice.com

D170466

© Bosch Communications Systems Part Number LIT000341126 Rev A

04/2009

U.S.A. and Canada only. For customer orders, contact Customer Service at: 800/392-3497 Fax: 800/955-6831

Europe, Africa, and Middle East only. For customer orders, contact Customer Service at: + 49 9421-706 0 Fax: + 49 9421-706 265

Other International locations. For customer orders, Contact Customer Service at: + 1 952 884-4051 Fax: + 1 952 887-9212

For warranty repair or service information, contact the Service Repair department at: 800/685-2606

For technical assistance, contact Technical Support at: 866/78AUDIO